

Siniga Island

2 SOBHA SINIYA ISLAND 3

# The Sobha Way

The Sobha way

Sobha Realty redefines the concept of luxury residential living with a repertoire of real estate projects across Dubai.

Pioneering the 'Backward Integration' model in real estate, Sobha Realty employs in-house mastery to create a unique offering of fine living that extends beyond the customer's expectations.



# Backward Integration

The foremost backward integrated company known in the world with all the key competencies and in-house resources to deliver a project from conceptualization to completion ensuring:

Timely Delivery Unmatched Quality

SOBHA SINIYA ISLAND SOBHA SINIYA ISLAND



## WE NOTICE THE SMALLEST DETAILS.

So you wont have to.

# Art of the detail

At Sobha, we don't exceed international building standards, we define them.



10 SOBHA SINIYA ISLAND




A pristine paradise where nature flourishes in its purest form, weaving a tapestry of untouched beauty that captivates the soul.

Where each vista offers a glimpse into a world unrivalled in its serenity and natural majesty.



## LIVE THE ISLAND LIFE



Experience the captivating allure of secluded beaches and serene sunsets, where the gentle lull of waves soothes your soul.

Imagine strolling barefoot on soft, white sand as the waves create a symphony of soothing melodies, offering a sensory escape unlike any other.


14 SOBHA SINIYA ISLAND 15

## WELCOME TO SOBHA SINIYA ISLAND

A timeless sanctuary, inviting adventurers to forge their own path and uncover the treasures hidden within its untouched depths.

Sobha Siniya Island presents a harmonious blend of luxury and nature, featuring exquisite villas, waterfront mansions, apartments and resorts. Unparalleled comfort amidst picturesque natural landscapes awaits your discovery.

Sobha Siniya Island seamlessly blends the tranquillity of untouched natural beauty with the vibrant pulse of UAE's cosmopolitan life. Here, you can savour a life of peaceful seclusion while remaining effortlessly connected to the exhilarating energy of the city.



#### DISCOVER YOUR NATURAL HABITAT

Sobha Siniya Island stands as one of UAE's precious natural gems waiting to be explored. Cocooned by the azure waters of the Persian Gulf, this island boasts diverse habitats ranging from pristine white sand beaches to lush mangroves decorated by a rich tapestry of unique wildlife including gazelles, oryx, flamingos and rare turtles.





## **A TIMELESS** QUALITY


Sobha Siniya Island is a captivating destination that harmoniously blends history and ecology, offering a glimpse into the past while embracing the present.

Once adorned with an Eastern Christian Monastery and Bishop's Palace, it holds the prestigious title of being the oldest pearl fishing town in the Persian Gulf which is of great archaeological significance.

## SOBHA SINIYA ISLAND



Sobha Siniya Island awaits just a 50 minute drive from Dubai or 30 minutes from Sharjah & 10 minutes from Al Marjan Island making it a haven that is accessible yet tucked away.



## COMMUNITY

## YOUR HOME; A NATURAL PARADISE

Sobha Siniya Island calls to those with a discerning taste for serenity and adventure alike. Here, lush mangroves merge seamlessly with pristine beaches, creating a sanctuary where wildlife flourishes and water activities abound.





COMMUNITY

Embrace the opportunity to reside amidst galloping gazelles under skies kissed by flamingos. Witness rare turtles making their way to the sea, while oryx greet you gracefully in your own backyard.

22 SOBHA SINIYA ISLAND SOBHA SINIYA ISLAND 23



## RESORT




A HAVEN WHERE EVERY COMFORT IS INDULGED

## RESORT



Discover a place where every day feels like a retreat enveloped in nature's embrace, tailored for those who appreciate the finer aspects of a resort lifestyle.

## GOLF COURSE



**BLENDING RECREATION** WITH NATURE'S BEAUTY Picture a lush golf course framed with swaying trees serenaded by the gentle rhythms of the waves while the vast open sea paints a breathtaking backdrop.

Sobha Siniya Island, where the 18-hole golf course becomes an integral part of the island lifestyle.

MARINA LIFE MARINA LIFE


### LIFE BY THE SEA

Sobha Siniya Island, where the shimmering horizon stretches endlessly.




A bustling maritime haven where boat enthusiasts and coastal dwellers come together to embrace a lifestyle enriched by nautical adventures. Along the boardwalk, charming cafes, restaurants and vibrancy of the electric nightlife truly invigorate every desire, creating a dynamic atmosphere.





## PRIVATE BEACH





## STEP INTO YOUR PRIVATE PARADISE

Experience coastal charm amidst the abundant amenities of Sobha Siniya Island, where luxury and island living harmoniously blend into everyday life.









## VILLAS

### YOUR SANCTUM BY THE SEA

Your own personal island paradise where every sunrise and sunset paints the skies with hues of tranquillity.

Sobha Siniya Island, where the luxurious sea facing villas offer exclusive access to the boardwalk and picturesque views of the lagoon waterfront.





46 SOBHA SINIYA ISLAND 47

## APARTMENTS

**APARTMENTS** 

LIVE AMONGST THE CHOSEN FEW

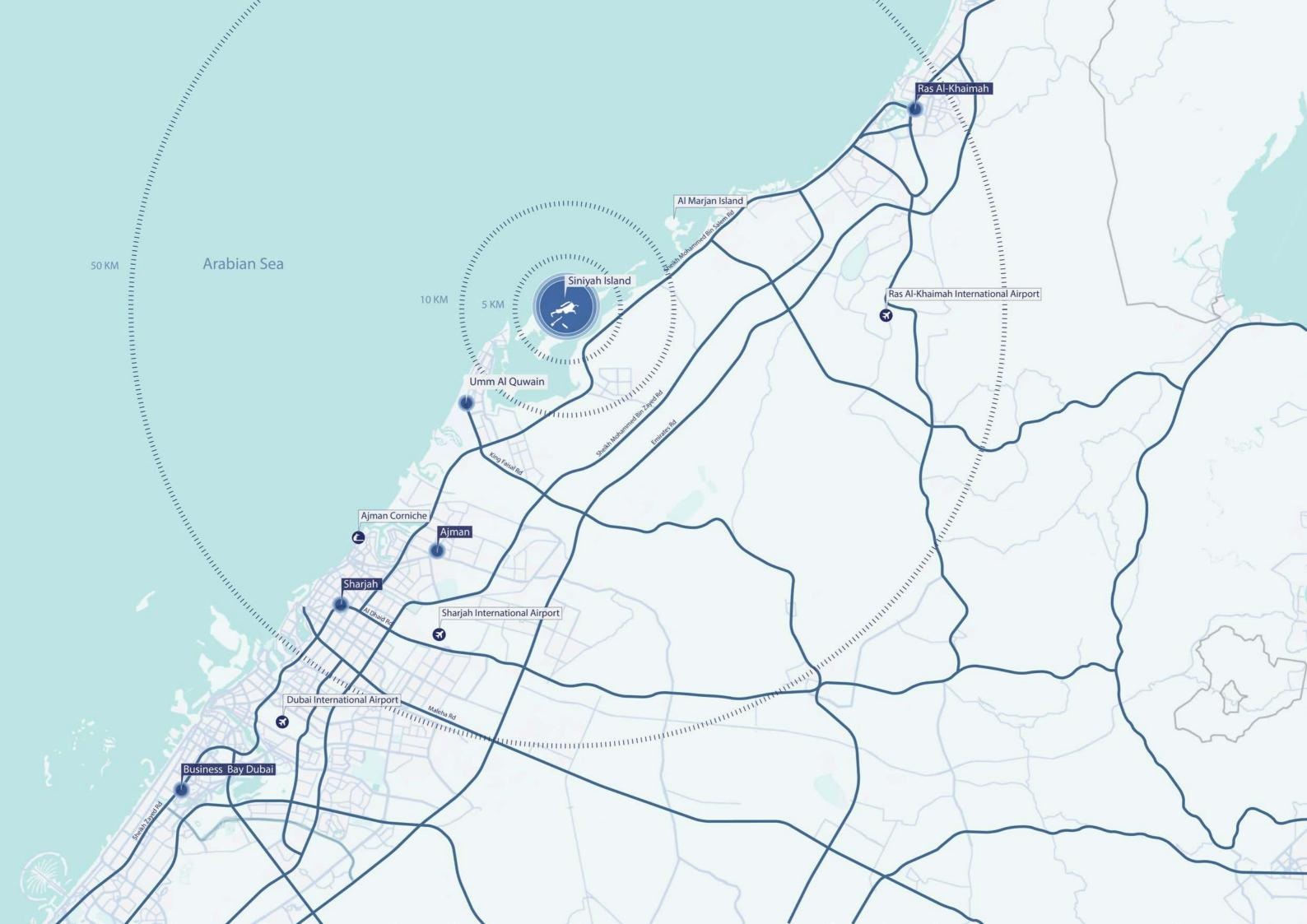


Embrace the enchanting allure of island living in the luxurious sea facing apartments.

Sobha Siniya Island, where every residence boasts panoramic views of the sparkling ocean and invite you to indulge in the ultimate island escape.

48 SOBHA SINIYA ISLAND 49






Siniga Toland

**MASTER PLAN** 







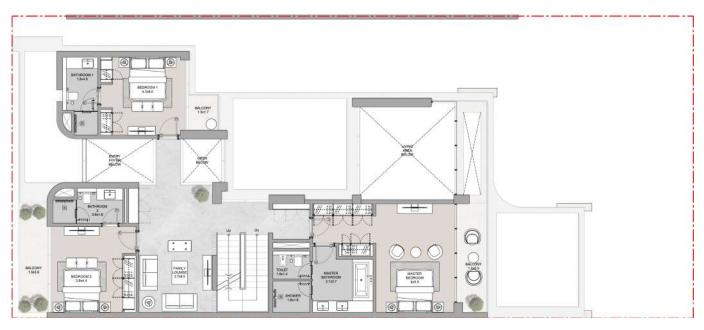


Min 533.47 sq.m Min 5,742.26 sq.ft

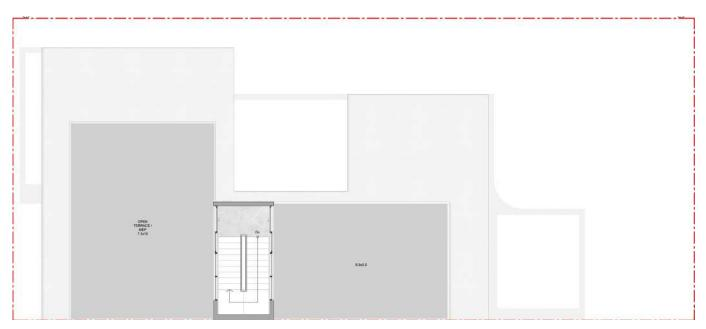
Max 560.84 sq.m Max 6,036.82 sq.ft 447.30 sq.m 4,814.70 sq.ft



Ground Floor



First Floor



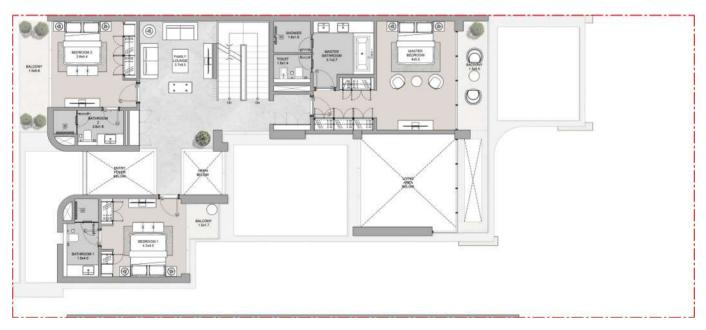
Terrace Floor

Plot Area


Min 538.34 sq.m Max 552.89 sq.m Min 5,794.66 sq.ft Max 5,951.29 sq.ft Saleable Area 447.30 sq.m 4,814.70 sq.ft



Ground Floor



First Floor



Terrace Floor

GENERAL DISCLAMER PLOT PROFILE, GARBAGE FOCM & SYMMINIS POOL, PARAMETERS WILL VARY FROM PLOT TO PLOT THE ABOVE AS SHOWN IN THE PLANS AGE INDICATIVE PLANS, DETAILS AND UNIT ORIENTATION INCLUDED ARE RIDICATIVE ONLY AND ARE SUBJECT TO CHANGE BY THE EVELOPER/SELLER ATTRS DUCE DISCREPICION/WITHOUT NOTICE AND/ORI LIBELITY, ALL MIGGS, NICLUDING FEATURES, FINSHES, FLIRNSHINGS, VEW AND SCALE ARE ILLUSTRATIVE ONLY. FINAL AREAS, ORIENTATION, DIMENSIONS, LAYOUT AND MATERIALS MAY DEFER FROM THOSE STATED.

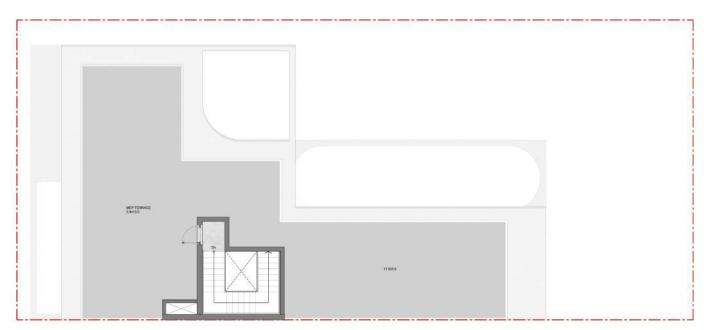
Min 542.46 sq.m Max 830.02 sq.m Min 5,839.03 sq.ft Max 8,934.24 sq.ft 449.30 sq.m 4,836.22 sq.ft



Ground Floor



First Floor

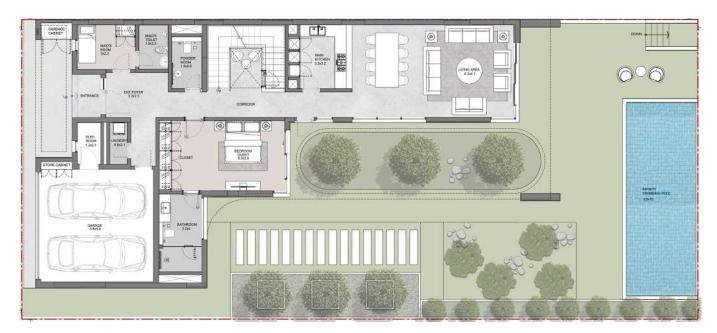


Terrace Floor

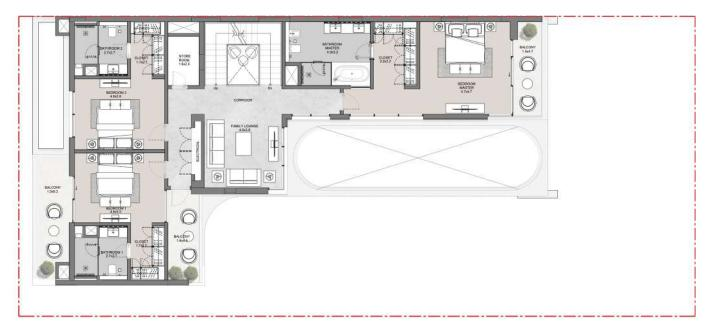
GENERAL DISCLAMER PLOT PROFILE GARBAGE FOOM, SYMMANNE POOL PRAMETERS WILL WAY FROM PLOT TO PLOT THE ABOVE AS SHOWN IN THE FLANS ARE ROUGATIVE. FLANS DETAILS AND USIN ORENTATION INCLUDED ARE INDICATIVE OWN. YAM DARE SUBJECT TO CHANGE BY THE DEVELOPERSELLER ATT IS SCLED SCIENCION WITHOUT NOTICE AND OLD USING THE LAMBESS INCLIDED REFATURES, PRINSHES, FUNNISHINGS, VEW AND SOLE A RELILLISTRATIVE OWN, FINAL AREAS, ORIENTATION, DIMENSIONS, LAYOUT AND MATERIALS MOT PETER FROM THOSE STATED.

Plot Area

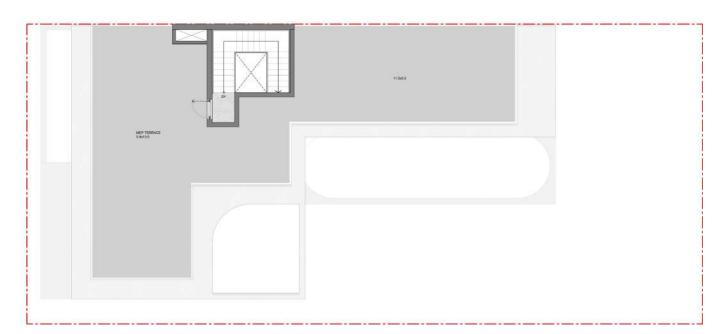
Min 542.45 sq.m Max 542.97 sq.m Min 5,838.88 sq.ft Max 5,844.53 sq.ft Saleable Area 449.30 sq.m 4,836.22 sq.ft



Ground Floor



First Floor



Terrace Floor

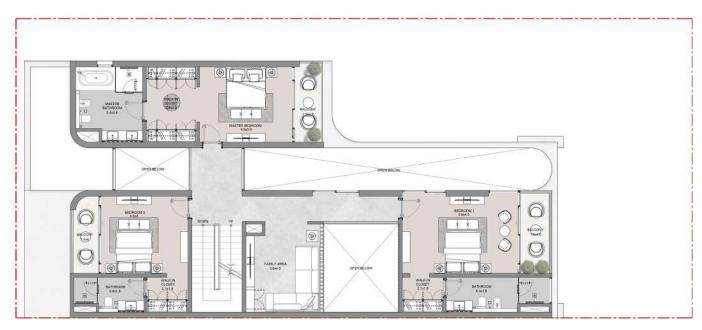
GENERAL DISCLAMEN PLOT PROFILE, GARBAGE HOOM AS SYMMINIS POOL PRAYER. IESS WILL VARY PHOM. PLOT TO PLOT. THE ABOVE AS SYMONIN IN THE PLAYS ARE NIDICATED, PLANS, DETAILS AND UNIT ORIENTATION INCLUDED ARE NIDICATIVE ONLY AND ARE SUBJECT TO CHANGE BY THE DEVELOPER/SELLER ATT ISS CLE DISCRETION WITHOUT NOTCE AND/OR HABILTY. ALL IMAGES, INCLUDING FEATURES, RINSHES, FUNNSHINGS, VIEW AND SCALE ARE ELUSTRATIVE ONLY. FINAL AREAS, ORIENTATION, DIMENSIONS, LAYOUT AND MATERIALS MAY DIFFER FROM THOSE STATED.

Min 542.50 sq.m Max 849.05 sq.m Min 5,839.39 sq.ft Max 9,139.12 sq.ft

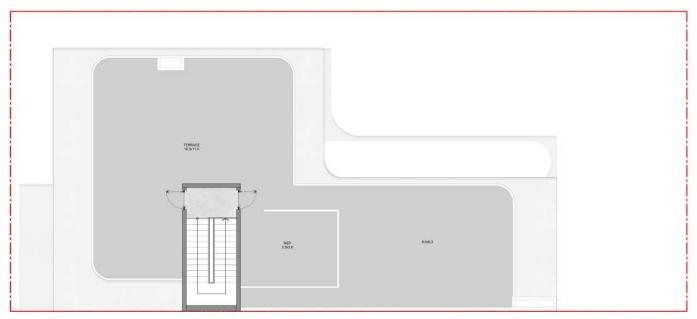
484.90 sq.m 5,219.42 sq.ft



Ground Floor



First Floor



Terrace Floor

Plot Area

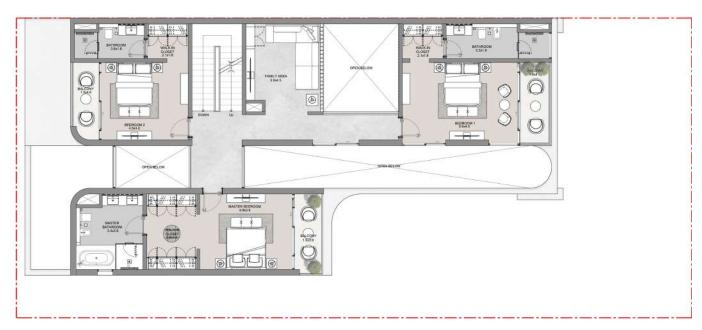
Min 542.50 sq.m Min 5,839.42 sq.ft Max 7,986.56 sq.ft

Max 741.98 sq.m

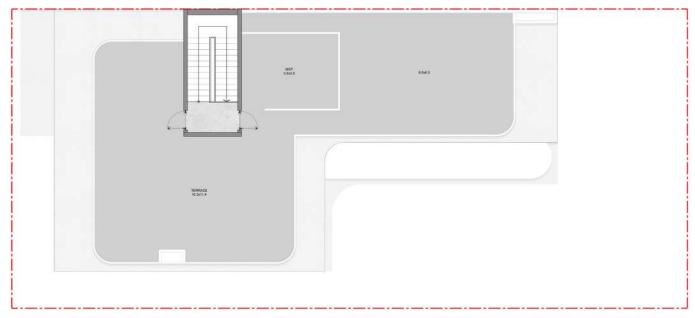
Saleable Area 484.90 sq.m 5,219.42 sq.ft



Ground Floor



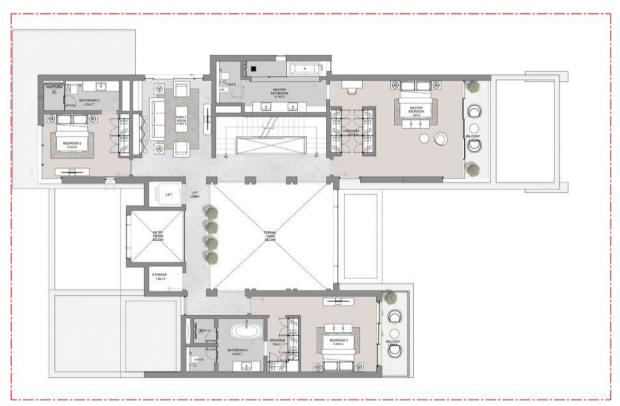
First Floor



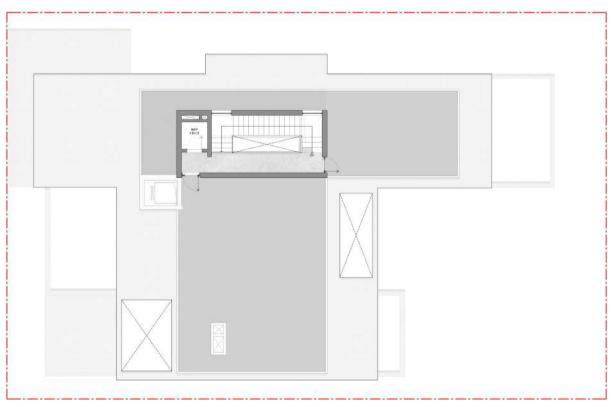
Terrace Floor



Ground Floor



First Floor



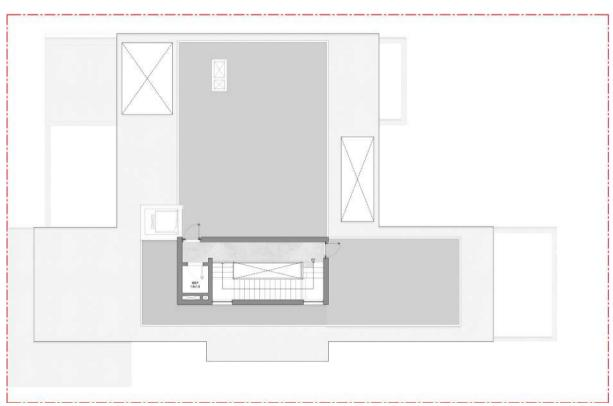
Terrace Floor



Ground Floor



First Floor



Terrace Floor

GENERAL DISCLAMER PLOT FROFILE, GARBAGE ROOM & SWIMMING POOL PRAMATERS WILL VARY FROM PLOT TO FLOT. THE ABOVE AS SHOWN IN THE PLANS ARE RICICATIVE PLANS, DETAILS AND URIT CREMITATION INCLUDED ARE RICICATIVE ONLY MAD ARE SUBJECT TO GAMAGE BY THE DEVELOPPISSELER AT ITS SOLD ESCHETION WITHOUT NOTICE AND CHILDRENT ALL MICES INCLUDING FRANKE, TRINSING, FURNISHING, WE MAD SOLD ARE BLUSTATIVE ONLY. FINAL AREAS ORBITATION DIMENSIONS, LIVIOUT FURNISHING, WE MAD SOLD ARE BLUSTATIVE ONLY. FINAL AREAS ORBITATION DIMENSIONS, LIVIOUT SOLD AND AREAS OF THE PROPERTY OF THE PROP Plot Area

Min 821.58 sq.m Max 1,216.92 sq.m Min 8,843.41 sq.ft Max 13,098.85 sq.ft Saleable Area 688.70 sq.m 7,413.10 sq.ft



Ground Floor



First Floor



Second Floor

SERERAL DISCLAMER PLOT PROFILE CARRACE POOLS SWIMMING POOL PARAMETERS WILL VIEW FROM TO TO POOL THE ADDRESS SHOWN IN THE PLANS FOR INDICATINE PLANS. GETALS AND HON TO PROTITE ADDRESS SHOWN FOR THE PLANS FOR STANDARD STANDARD STANDARD SHOWN FOR THE DESCRIPTION FOR PROFILE STANDARD SHOWN FOR THE ADDRESS SHOWN FINAL AREAS, OPERITATION, DIMENSIONS, LAYOUT INDIVIDENT SHOWN FOR THE AREA LLISTRATIFE ONLY. FINAL AREAS, OPERITATION, DIMENSIONS, LAYOUT INDIVIDENT SHOWN FOR THE PROFILE STATES. Min 822.37 sq.m Min 8,851.94 sq.ft Max 1,044.53 sq.m Max 11,243.21 sq.ft Saleable Area 688.70 sq.m 7,413.10 sq.ft



Ground Floor



First Floor



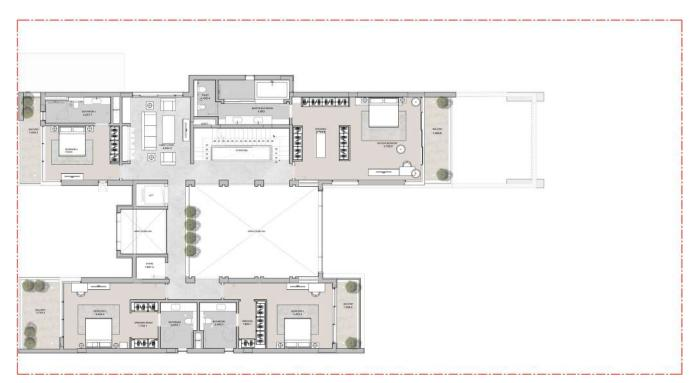
Second Floor

GENERAL DISCLAIMER PLOT PROFILE, GARBAGE ROOM & SWIMMING POOL PRAAMETERS WILL VARY FROM PLOT TO PLOT. THE ABOVE AS SHOWN IN THE PLANS ARE INDICATIVE, PLANS, DETAILS, AND UNIT ORBITATION NOLLOGO ARE INDICATIVE ONLY AND AS ESSUED. TO CHANGE SY THE DEVELOPPISSELER AT ITS SCAL DISCRETIONING THE OUT NOT HOSE AND ONLY ADDIT ALL IMAGES, INCLIDING FEATURES, PRIVALES, AT ITS SCAL DISCRETION OF THIS OFFICE AND ONLY ADDIT AND AREAS, CREATIVED, DUBBISHONS, LAYOUT PURPOSE AND SCALE AREAS (PRIVATED AND SCALE AREAS (PRIVA

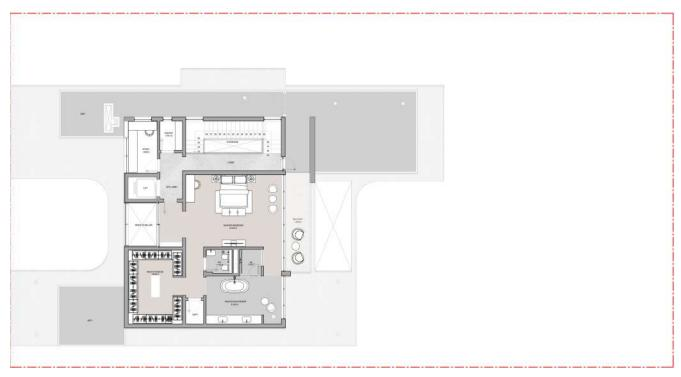
Min 971.58 sq.m Max 1,457.43 sq.m Min 10,458.04 sq.ft Max 15,687.67 sq.ft 909.30 sq.m 9,787.62 sq.ft



Ground Floor



First Floor



Second Floor

GENERAL DISCLAIMER PLOT PROFILE, GARBAGE ROOM & SWIMMING POOL PARAMETERS WILL VARY FROM PLOT TO PLOT. THE JRBOVE AS SHOWN IN THE PLANS ARE INDICATIVE, PLANS, DETAILS AND LINI ORIENTATION INJUDIED ARE INDICATIVE ONLY AND ARE SUBJECT TO CHANGE OF YHE DEVELOPER/RELLES ATTIS SOLE DISCRETION WITHOUT NOTICE AND/ORLABILITY. ALL MAGES INDICATION, DIMENSIONS, LAVOUR PERINSOHINGS, VIEW MIS SCALE ARE LINISTRATIVE ONLY, PIAML AREAS ORIENTATION, DIMENSIONS, LAVOUR CHANGE OF THE PROFILE OF



