


360 RIVERSIDE (RESCENT



SOBHA HARTLAND II



Si S W W a m co P S o

Superheading the SOBHA WAY

Sobha Realty redefines the concept of luxury residential living with a repertoire of real estate projects across Dubai.

With razor-sharp focus on quality and innovation, it has created a plethora of iconic spaces such as extravagant palaces, ornate mosques, cutting edge campuses and ultra-luxurious communities with grand villas and apartments.

Pioneering the 'Backward Integration' model in real estate, Sobha Realty employs in-house mastery to create a unique offering of fine living that extends beyond the customer's expectations.

Backward Integration Forward Thinking

DESIGN Efficiently conceptualized.

ENGINEERING & CONTRACTING Minutely scrutinized to precision.

MATERIAL SOURCING Usage of world-class technology for manufacturing.

CRAFTSMANSHIP Impeccable attention to detail from conceptualization to delivery

QUALITY CONTROL Setting a new benchmark globally.



Life

isacircle

Make every degree count.

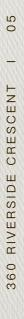


Experience 360° of life

where every angle matters.



A



Find your connection





360 Riverside Crescent

A new landmark that connects to everything in your life that matters.

360 Riverside Crescent.

It's set on the stage of Sobha Hartland II – a stunning new 8 million Sq.ft. waterfront neighbourhood, a world of its own draped with beach, lagoons, nature, and open spaces.






The Circle

of life is complete at *360 Riverside Crescent.*





Swim, soak, sail, and surf in the crystal-clear waters.

360° connection with water



Water is life. It surrounds us, flows through us, and sustains us. Connect with water like never before with beautiful lagoons, rivers, and water bodies everywhere.


360° connection with the community

It's more than just sharing space. It's about creating a 360° connection, support, and sense of belonging.

Create a circle of trust, care and love with like-minded.









360° connection with the nature

Connect with nature and bring harmony, peace, and balance by your side. Be surrounded by lush landscape.

Life is different when nature is your home, not a place to visit.





360° with Open Spaces

Set your mind free with over 8 million square feet. Space to breathe, space to live freely.

Expand your horizons, possibilities, and adventure.

Views to circle back

Look all around and be amazed.

Experience clear views of the Dubai Al Ain Road, the majestic Meydan Racecourse, the pulsating city skyline, the calming waters and the greens.

Take it up a notch with Sky Gardens and the podium. You get the best perspective at 360°

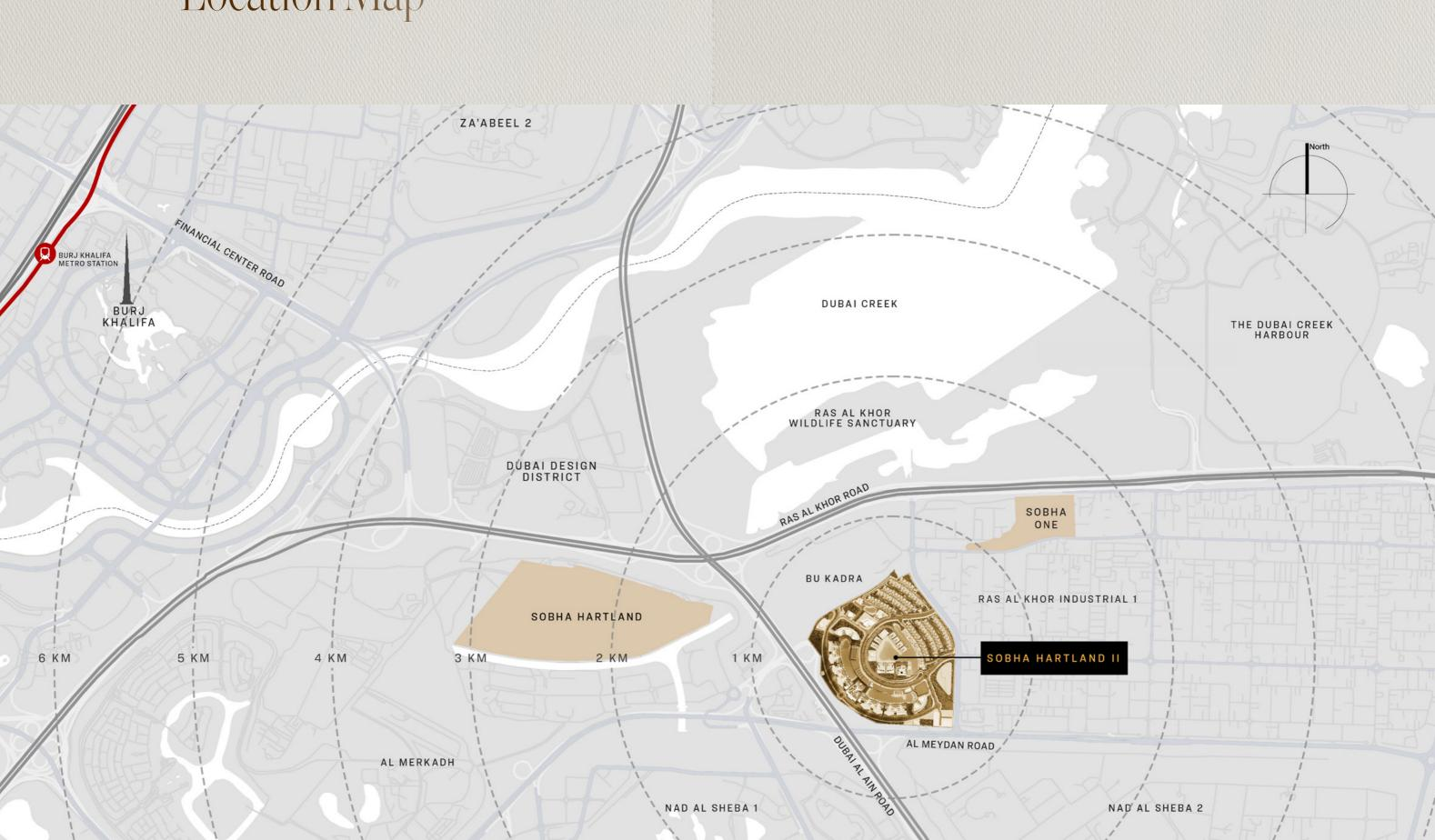


360 RIVERSIDE (RESCENT

Go for the whole 360° Don't settle for a slice of life.




Location Map











360° Pampering

Refresh, relax, and rejuvenate your mind and body with clubhouse-style amenities right at home.

Communal amenities

Interconnected community




Kids play area

Open Parks



Water sports activities



Running tracks

Sports

Paddle | Tennis court | Badminton Squash| Half Basketball court State-of-the-art infinity pool



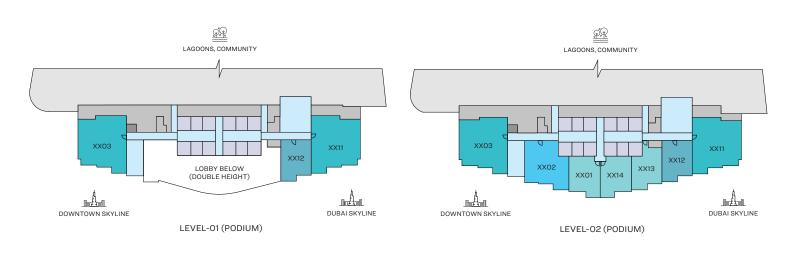
Retail and restaurants

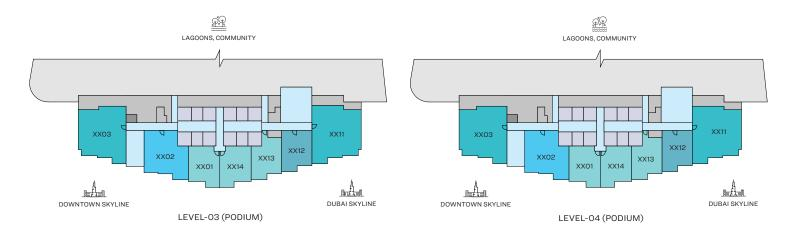
Outdoor and indoor gyms

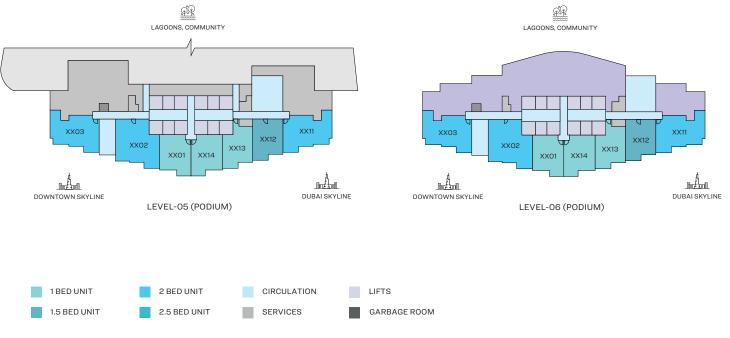


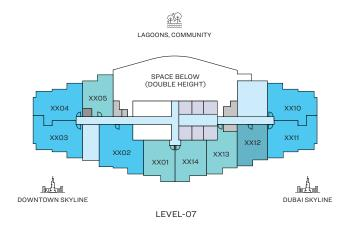
FLOOR AND UNIT PLAN LAYOUTS

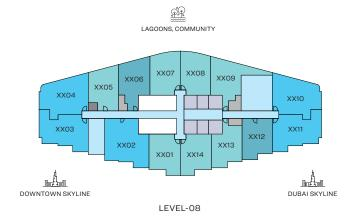
360 RIVERSIDE (RESCENT

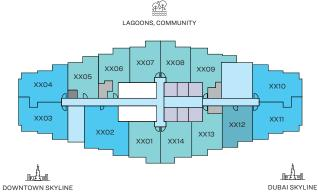




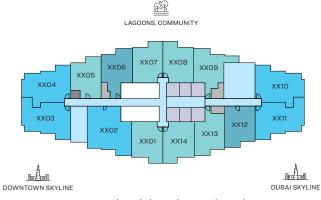




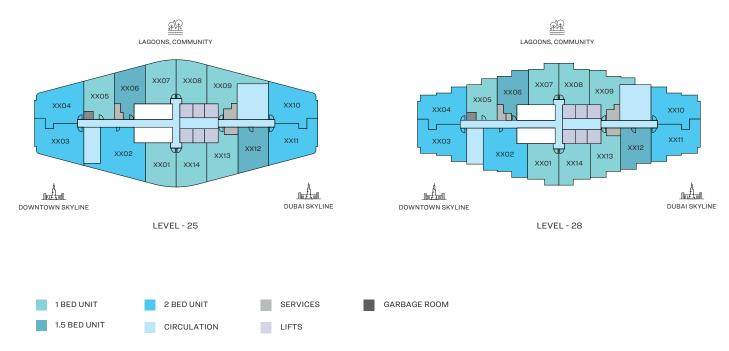


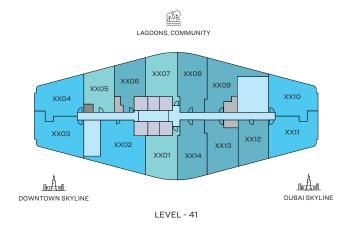


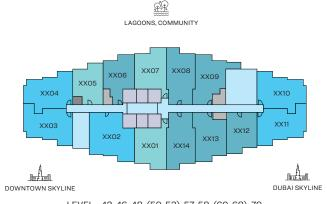
LEVEL - 09, 19, 29, 39



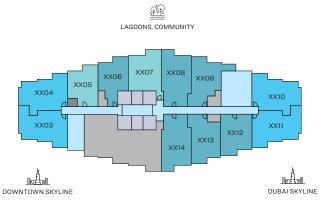
LEVEL - (10-18), (20-22), 26, 27, (30-38)



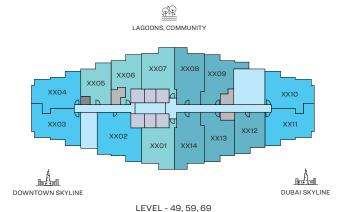


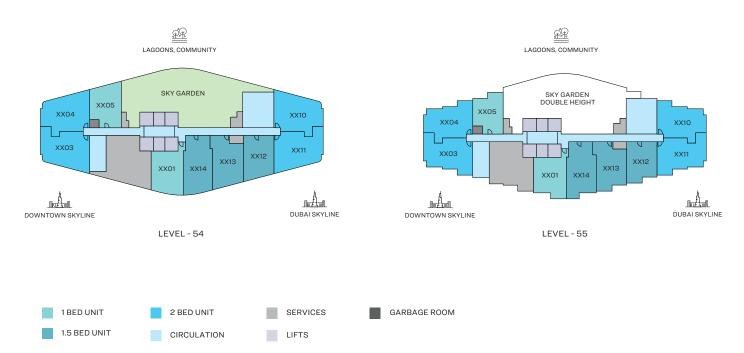


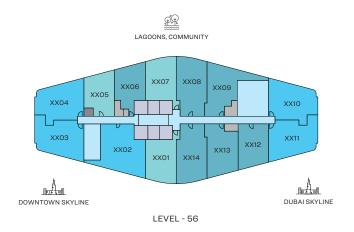
LEVEL - 42-46, 48, (50-53), 57, 58, (60-68), 70













Disclaimer: 1. All dimensions are in metric, measured to wall finishes. 2. All materials, dimensions & drawings are approximate. 3. Information is subject to change without notice, at developer's absolute discretion. 4. Actual area may vary from the stated area. 5. Drawing are not to scale. 6. All images used are for illustrative purpose only and do not represent the actual size, features, specifications, fittings and furnishings. 7. The developer reserves the right to make revisions/ alterations, at its absolute discretion, without any liability whatsoever.

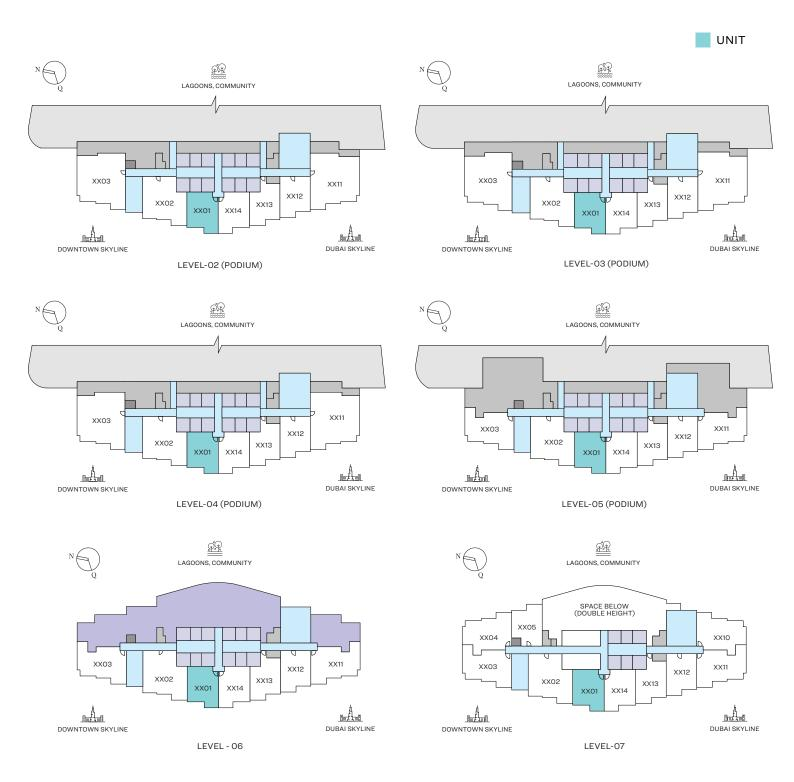
N

1 BEDROOM APARTMENT

TYPE A (with powder room + balcony)

TOTAL SALEABLE AREA SUITE = 642.07 SQ.FT.

BALCONY = 54.14 SQ.FT. TOTAL = 696.21 SQ.FT.



List of unit numbers with this unit plan:

VIEWS

Park View 201, 301, 401, 501, 601, 701

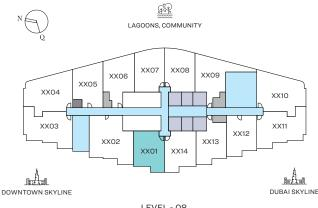
Downtown Skyline

801, 901, 1001, 1101, 1201, 1301, 1401, 1501, 1601, 1701, 1801, 1901, 2001, 2101, 2201, 2601, 2701, 2801, 2901, 3001, 3101, 3201, 3301, 3401, 3501, 3601, 3701, 3801, 3901

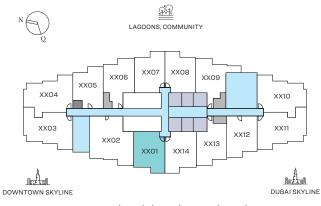
TOTAL SALEABLE AREA

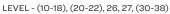
SUITE = 642.07 SQ.FT. BALCONY = 54.14 SQ.FT. TOTAL = 696.21 SQ.FT.

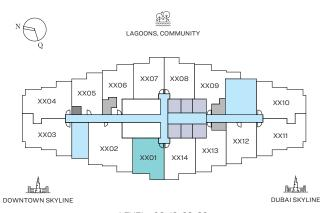
UNIT



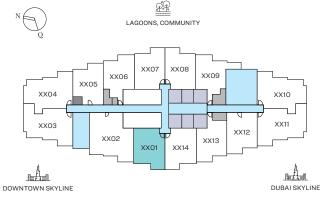








LEVEL - 09, 19, 29, 39



LEVEL - 28

List of unit numbers with this unit plan:

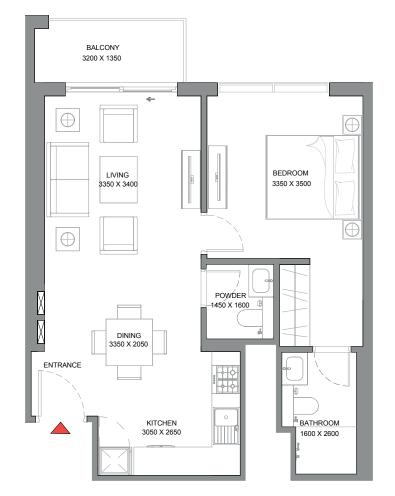
VIEWS

Park View 201, 301, 401, 501, 601, 701

Downtown Skyline

801, 901, 1001, 1101, 1201, 1301, 1401, 1501, 1601, 1701, 1801, 1901, 2001, 2101, 2201, 2601, 2701, 2801, 2901, 3001, 3101, 3201, 3301, 3401, 3501, 3601, 3701, 3801, 3901

TOTAL SALEABLE AREA SUITE = 642.07 SQ.FT. BALCONY = 54.14 SQ.FT. TOTAL = 696.21 SQ.FT.



List of unit numbers with this unit plan:

VIEWS

Park View 201, 301, 401, 501, 601, 701

Downtown Skyline

801, 901, 1001, 1101, 1201, 1301, 1401, 1501, 1601, 1701, 1801, 1901, 2001, 2101, 2201, 2601, 2701, 2801, 2901, 3001, 3101, 3201, 3301, 3401, 3501, 3601, 3701, 3801, 3901

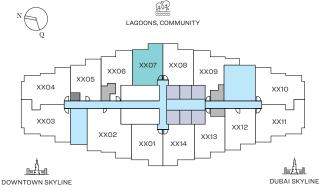


1 BEDROOM APARTMENT TYPE A (with powder room + balcony) VARIANT 1

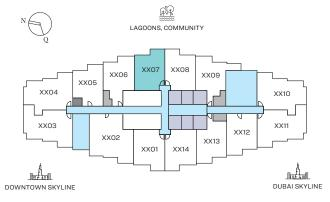
TOTAL SALEABLE AREA

SUITE = 635.07 SQ.FT. BALCONY = 56.51 SQ.FT. TOTAL = 691.58 SQ.FT.

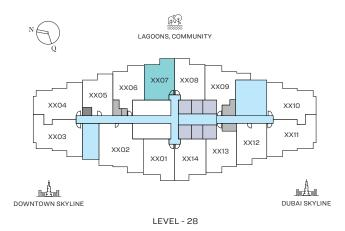




LEVEL - 09, 19, 29, 39



LEVEL - (10-18), (20-22), 26, 27, (30-38)



List of unit numbers with this unit plan:

VIEWS

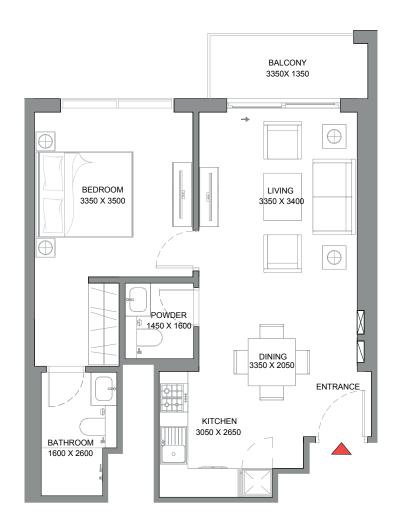
Lagoons, Community

907, 1007, 1107, 1207, 1307, 1407, 1507, 1607, 1707, 1807, 1907, 2007, 2107, 2207, 2607, 2707, 2807, 2907, 3007, 3107, 3207, 3307, 3407, 3507, 3607, 3707, 3807, 3907

1 BEDROOM APARTMENT

TYPE A (with powder room + balcony) VARIANT 1

TOTAL SALEABLE AREA SUITE = 635.07 SQ.FT. BALCONY = 56.51 SQ.FT. TOTAL = 691.58 SQ.FT.



List of unit numbers with this unit plan:

VIEWS

Lagoons, Community

907, 1007, 1107, 1207, 1307, 1407, 1507, 1607, 1707, 1807, 1907, 2007, 2107, 2207, 2607, 2707, 2807, 2907, 3007, 3107, 3207, 3307, 3407, 3507, 3607, 3707, 3807, 3907

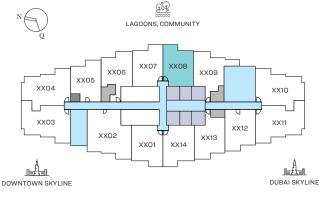
N Q

1 BEDROOM APARTMENT TYPE A (with powder room + balcony) VARIANT 2

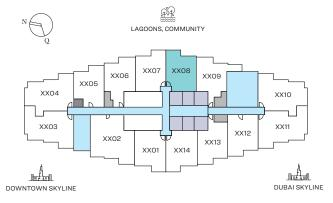
TOTAL SALEABLE AREA

SUITE = 642.39 SQ.FT. BALCONY = 56.51 SQ.FT. TOTAL = 698.90 SQ.FT.

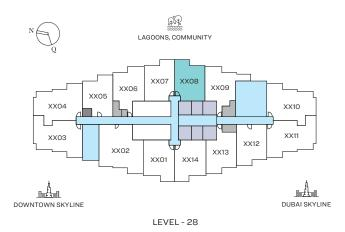




LEVEL - 09, 19, 29, 39



LEVEL - (10-18), (20-22), 26, 27, (30-38)



List of unit numbers with this unit plan:

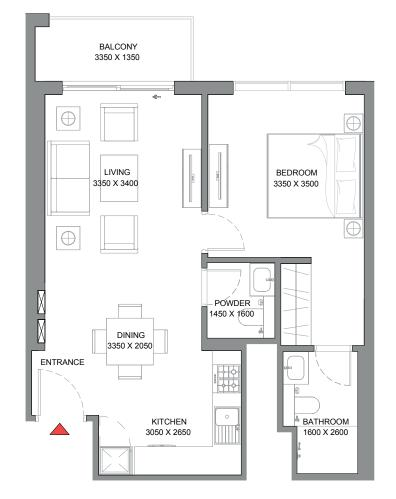
VIEWS

Lagoons, Community

908, 1008, 1108, 1208, 1308, 1408, 1508, 1608, 1708, 1808, 1908, 2008, 2108, 2208, 2608, 2708, 2808, 2908, 3008, 3108, 3208, 3308, 3408, 3508, 3608, 3708, 3808, 3908

TYPE A (with powder room + balcony) VARIANT 2

TOTAL SALEABLE AREA SUITE = 642.39 SQ.FT. BALCONY = 56.51 SQ.FT. TOTAL = 698.90 SQ.FT.



List of unit numbers with this unit plan:

VIEWS

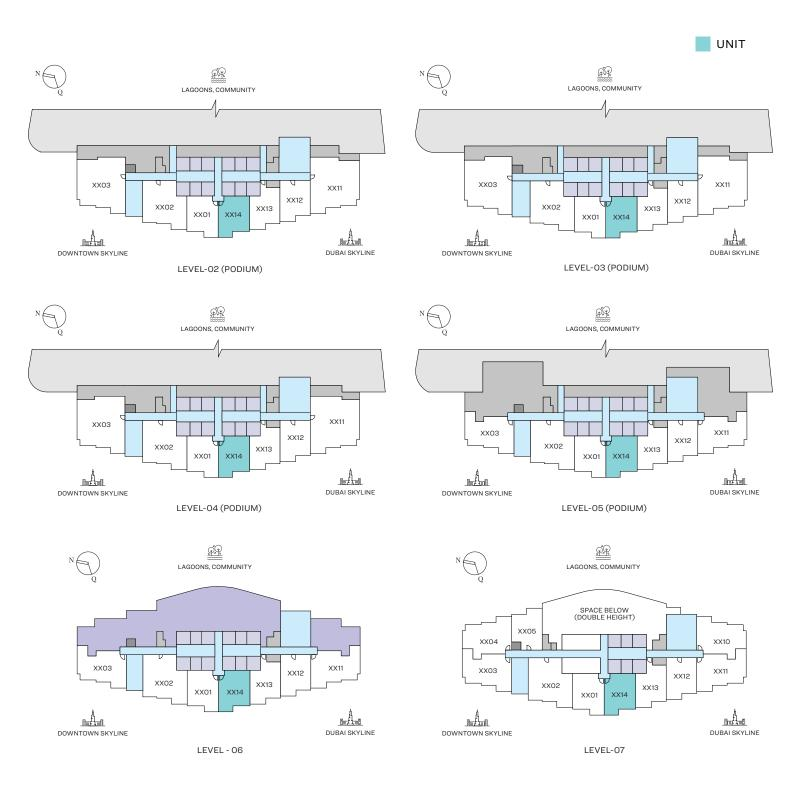
Lagoons, Community

908, 1008, 1108, 1208, 1308, 1408, 1508, 1608, 1708, 1808, 1908, 2008, 2108, 2208, 2608, 2708, 2808, 2908, 3008, 3108, 3208, 3308, 3408, 3508, 3608, 3708, 3808, 3908



TYPE A (with powder room + balcony) VARIANT 3

TOTAL SALEABLE AREA SUITE = 635.18 SQ.FT. BALCONY = 54.36 SQ.FT. TOTAL = 689.54 SQ.FT.



List of unit numbers with this unit plan:

VIEWS

Park View 214, 314, 414, 514, 614, 714

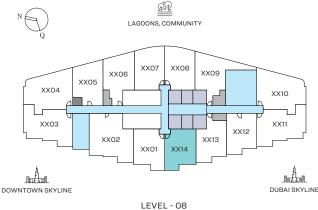
Dubai Skyline

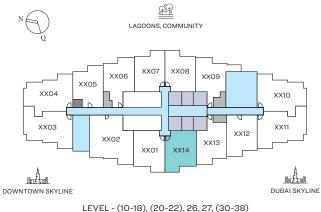
814, 914, 1014, 1114, 1214, 1314, 1414, 1514, 1614, 1714, 1814, 1914, 2014, 2114, 2214, 2614, 2714, 2814, 2914, 3014, 3114, 3214, 3314, 3414, 3514, 3614, 3714, 3814, 3914

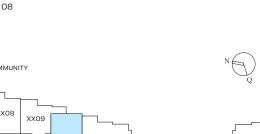
TOTAL SALEABLE AREA SUITE = 635.18 SQ.FT. BALCONY = 54.36 SQ.FT.

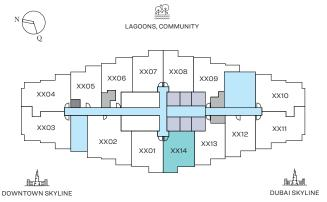
TOTAL = 689.54 SQ.FT.

UNIT

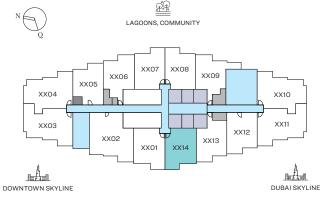








LEVEL - 09, 19, 29, 39



LEVEL - 28

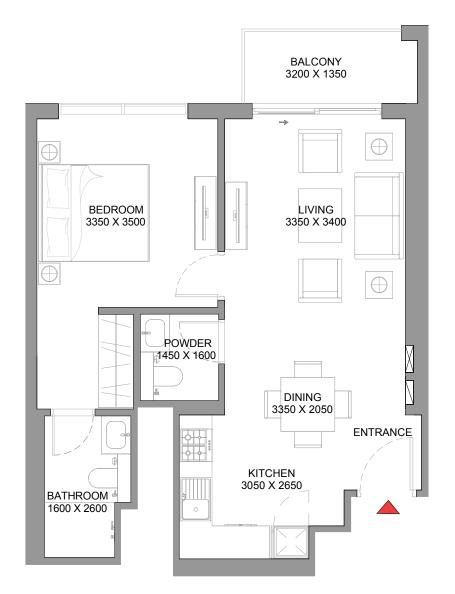
List of unit numbers with this unit plan:

VIEWS

Park View 214, 314, 414, 514, 614, 714

Dubai Skyline

814, 914, 1014, 1114, 1214, 1314, 1414, 1514, 1614, 1714, 1814, 1914, 2014, 2114, 2214, 2614, 2714, 2814, 2914, 3014, 3114, 3214, 3314, 3414, 3514, 3614, 3714, 3814, 3914



List of unit numbers with this unit plan:

VIEWS

Park View 214, 314, 414, 514, 614, 714

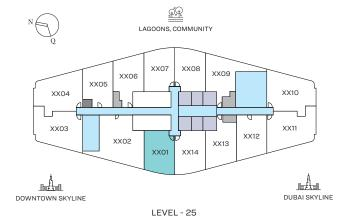
Dubai Skyline

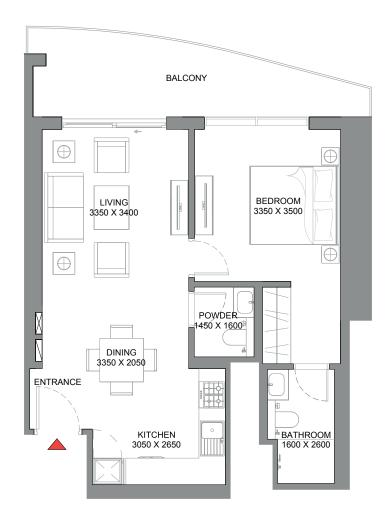
814, 914, 1014, 1114, 1214, 1314, 1414, 1514, 1614, 1714, 1814, 1914, 2014, 2114, 2214, 2614, 2714, 2814, 2914, 3014, 3114, 3214, 3314, 3414, 3514, 3614, 3714, 3814, 3914



TYPE A (with powder room + balcony) VARIANT 4

TOTAL SALEABLE AREA SUITE = 642.07 SQ.FT. BALCONY = 140.68 SQ.FT. TOTAL = 782.75 SQ.FT.





UNIT

List of unit numbers with this unit plan:

VIEWS

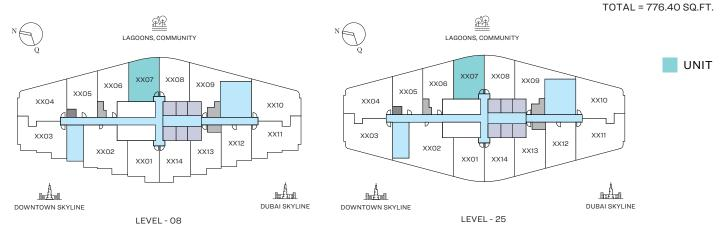
Downtown Skyline 2501



TYPE A (with powder room + balcony) VARIANT 5

TOTAL SALEABLE AREA

SUITE = 635.07 SQ.FT. BALCONY = 141.33 SQ.FT.





List of unit numbers with this unit plan:

VIEWS

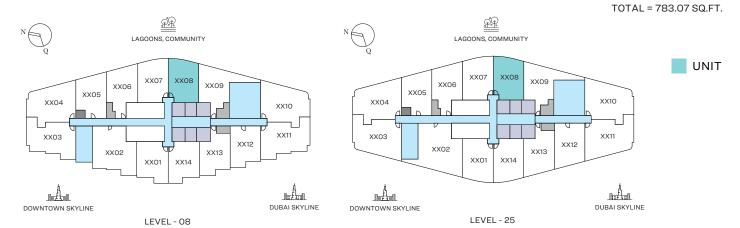
Lagoons, Community 807, 2507



TYPE A (with powder room + balcony) VARIANT 6

TOTAL SALEABLE AREA

SUITE = 642.39 SQ.FT. BALCONY = 140.68 SQ.FT.





N

List of unit numbers with this unit plan:

VIEWS

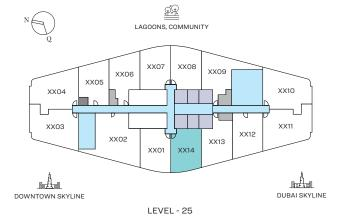
Lagoons, Community 808, 2508

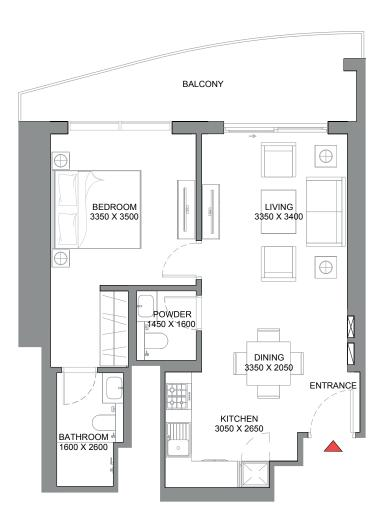
TYPE A (with powder room + balcony) VARIANT 7

TOTAL SALEABLE AREA SUITE = 635.18 SQ.FT.

BALCONY = 140.79 SQ.FT. TOTAL = 775.97 SQ.FT.

UNIT





List of unit numbers with this unit plan:

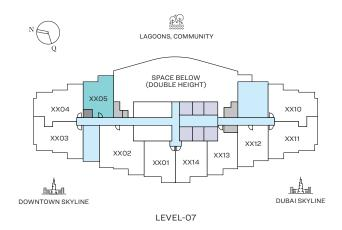
VIEWS

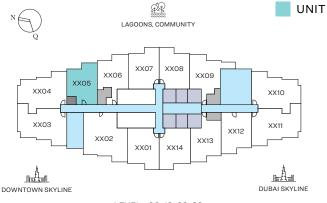
Dubai Skyline 2514 Q

TYPE B (with powder room + balcony)

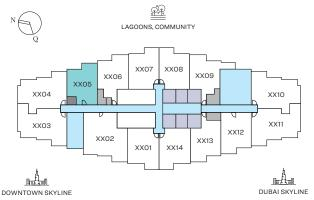
TOTAL SALEABLE AREA

SUITE = 549.39 SQ.FT. BALCONY = 59.31 SQ.FT. TOTAL = 608.70 SQ.FT.

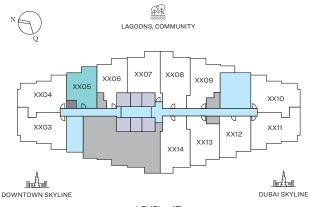




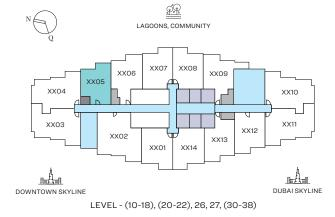




LEVEL - 28







<u>P</u> LAGOONS, COMMUNITY XX07 xxoa XX06 xxn9 XX05 XX10 XX04 J ххоз XX11 XX12 XX02 XX13 XX01 XX14 <u>n A</u> le fi DOWNTOWN SKYLINE DUBAI SKYLINE LEVEL - (42-46), 48, (50-53), 57, 58, (60-68), 70

List of unit numbers with this unit plan:

VIEWS

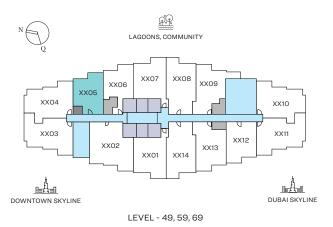
Amenities, Lagoons, Community 701

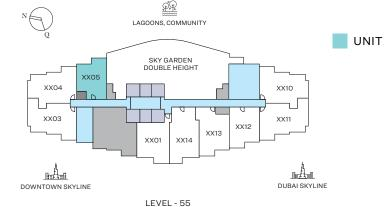
Lagoons, Community

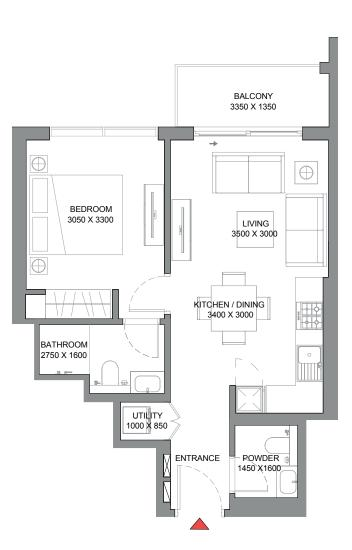
905, 1005, 1105, 1205, 1305, 1405, 1505, 1605, 1705, 1805, 1905, 2005, 2105, 2205, 2605, 2705, 2805, 2905, 3005, 3105, 3205, 3305, 3405, 3505, 3605, 3705, 3805, 3905, 4205, 4305, 4405, 4505, 4605, 4705, 4805, 4905, 5005, 5105, 5205, 5305, 5505, 5705, 5805, 5905, 6005, 6105, 6205, 6 6305, 6405, 6505, 6605, 6705, 6805, 6905, 7005

TOTAL SALEABLE AREA

SUITE = 549.39 SQ.FT. BALCONY = 59.31 SQ.FT. TOTAL = 608.70 SQ.FT.







List of unit numbers with this unit plan:

VIEWS

Amenities, Lagoons, Community 701

Lagoons, Community

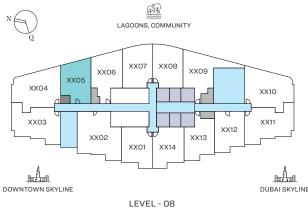
905, 1005, 1105, 1205, 1305, 1405, 1505, 1605, 1705, 1805, 1905, 2005, 2105, 2205, 2605, 2705, 2805, 2905, 3005, 3105, 3205, 3305, 3405, 3505, 3605, 3705, 3805, 3905, 4205, 4305, 4405, 4505, 4605, 4705, 4805, 4905, 5005, 5105, 5205, 5305, 5505, 5705, 5805, 5905, 6005, 6105, 6205, 6305, 6405, 6505, 6605, 6705, 6805, 6905, 7005



TOTAL SALEABLE AREA SUITE = 549.39 SQ.FT. BALCONY = 130.57 SQ.FT.

TOTAL = 679.96 SQ.FT.

UNIT



<u>ç</u>q

LAGOONS, COMMUNITY

XX08

XX14

XX09

Ρ

XX13

XX12

XX10

XX11

1

La fi

DUBAI SKYLINE

XX07

XX01

LEVEL - 41

XX06

XX02

XX05

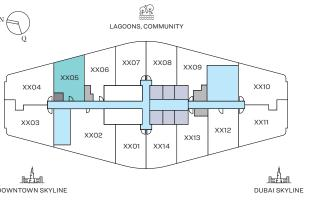
XX04

ххоз

<u>h</u>

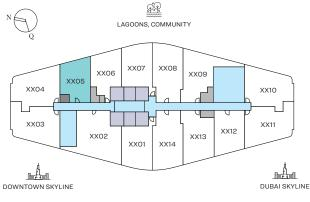
DOWNTOWN SKYLINE

ххоз XX02 XX01 DUBAI SKYLINE DOWNTOWN SKYLINE Ç.



LEVEL - 25





LEVEL - 56

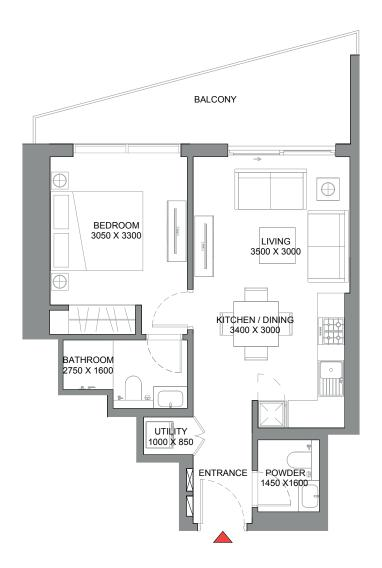
List of unit numbers with this unit plan:

VIEWS

Lagoons, Community 805, 2505, 4105, 5405, 5605

TYPE B (with powder room + balcony) VARIANT1

TOTAL SALEABLE AREA SUITE = 549.39 SQ.FT. BALCONY = 130.57 SQ.FT. TOTAL = 679.96 SQ.FT.



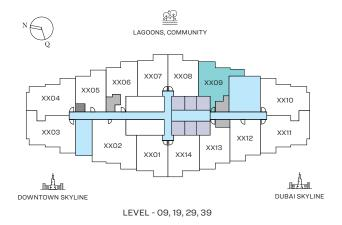
List of unit numbers with this unit plan:

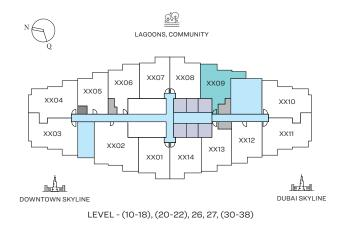
VIEWS

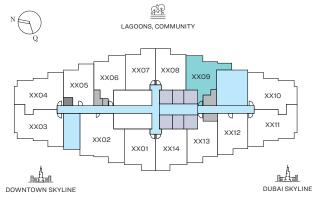
Lagoons, Community 805, 2505, 4105, 5405, 5605

TOTAL SALEABLE AREA SUITE = 625.92 SQ.FT. BALCONY = 111.19 SQ.FT. TOTAL = 737.11 SQ.FT.









LEVEL - 28

List of unit numbers with this unit plan:

VIEWS

Lagoons, Community

909, 1009, 1109, 1209, 1309, 1409, 1509, 1609, 1709, 1809, 1909, 2009, 2109, 2209, 2609, 2709, 2809, 2909, 3009, 3109, 3209, 3309, 3409, 3509, 3609, 3709, 3809, 3909

TOTAL SALEABLE AREA

SUITE = 625.92 SQ.FT. BALCONY = 111.19 SQ.FT. TOTAL = 737.11 SQ.FT.

UNIT



List of unit numbers with this unit plan:

VIEWS

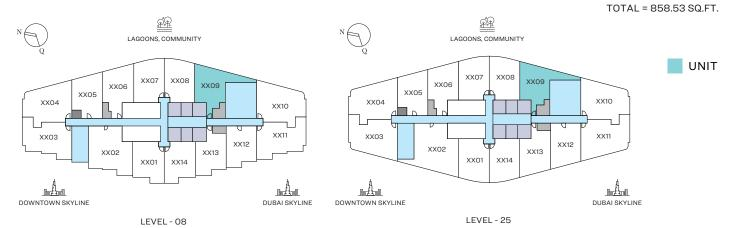
Lagoons, Community

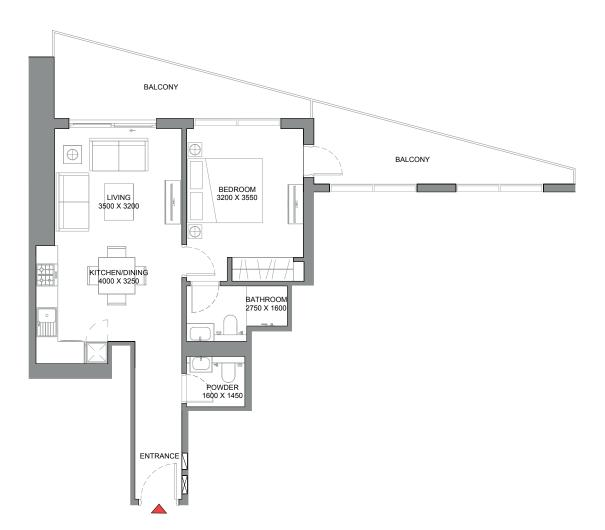
909, 1009, 1109, 1209, 1309, 1409, 1509, 1609, 1709, 1809, 1909, 2009, 2109, 2209, 2609, 2709, 2809, 2909, 3009, 3109, 3209, 3309, 3409, 3509, 3609, 3709, 3809, 3909

N O

TYPE C (with powder room + balcony) VARIANT1

SUITE = 625.92 SQ.FT. BALCONY = 232.61 SQ.FT.





List of unit numbers with this unit plan:

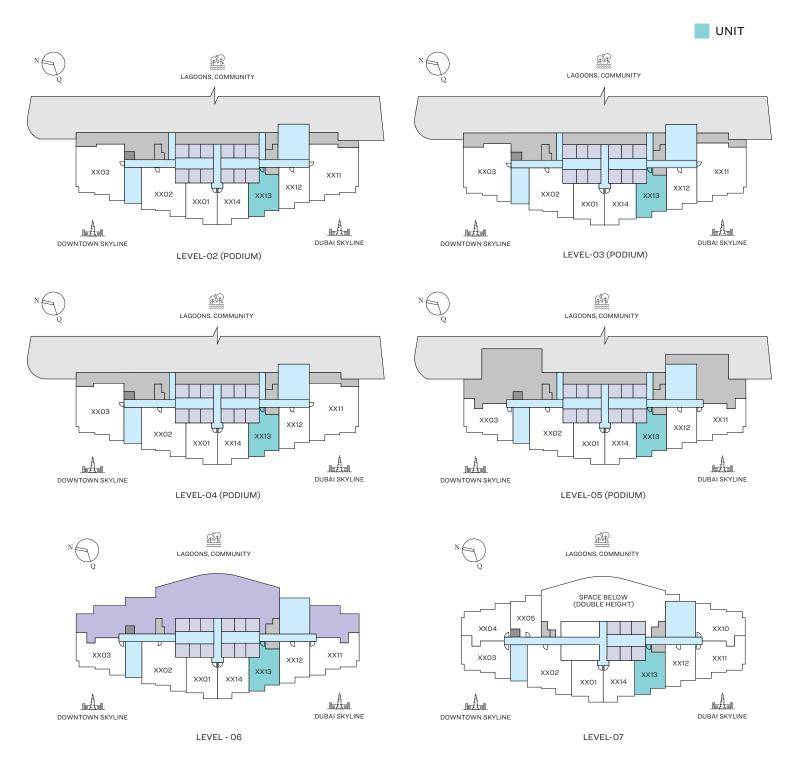
VIEWS

Lagoons, Community 809, 2509

TYPE D (with powder room + balcony)

TOTAL SALEABLE AREA SUITE = 648.42 SQ.FT. BALCONY = 60.17 SQ.FT.

TOTAL = 708.59 SQ.FT.



List of unit numbers with this unit plan:

VIEWS

Park View 213, 313, 413, 513, 613, 713

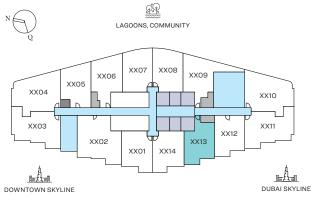
Dubai Skyline

813, 913, 1013, 1113, 1213, 1313, 1413, 1513, 1613, 1713, 1813, 1913, 2013, 2113, 2213, 2613, 2713, 2813, 2913, 3013, 3113, 3213, 3313, 3413, 3513, 3613, 3713, 3813, 3913

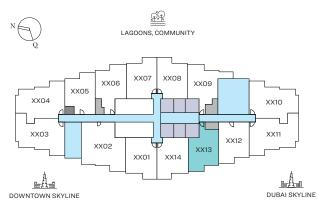
TOTAL SALEABLE AREA

SUITE = 648.42 SQ.FT. BALCONY = 60.17 SQ.FT. TOTAL = 708.59 SQ.FT.

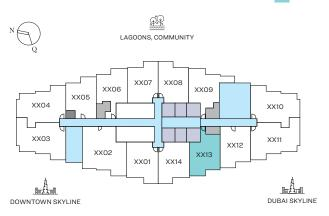
UNIT



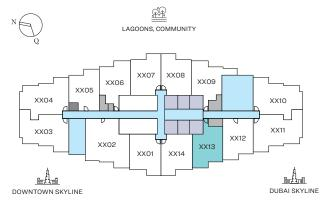
LEVEL - 08



LEVEL - (10-18), (20-22), 26, 27, (30-38)



LEVEL - 09, 19, 29, 39



LEVEL - 28

List of unit numbers with this unit plan:

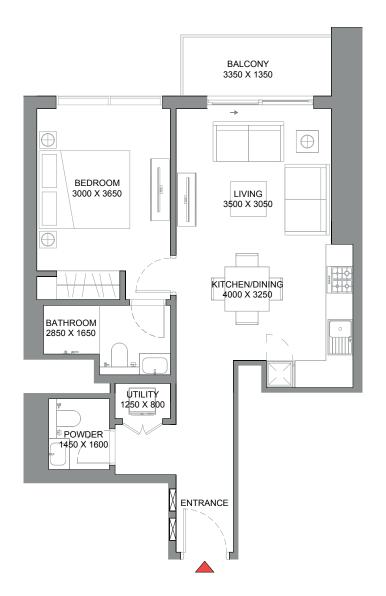
VIEWS

Park View 213, 313, 413, 513, 613, 713

Dubai Skyline

813, 913, 1013, 1113, 1213, 1313, 1413, 1513, 1613, 1713, 1813, 1913, 2013, 2113, 2213, 2613, 2713, 2813, 2913, 3013, 3113, 3213, 3313, 3413, 3513, 3613, 3713, 3813, 3913

TOTAL SALEABLE AREA SUITE = 648.42 SQ.FT. BALCONY = 60.17 SQ.FT. TOTAL = 708.59 SQ.FT.



List of unit numbers with this unit plan:

VIEWS

Park View 213, 313, 413, 513, 613, 713

Dubai Skyline

813, 913, 1013, 1113, 1213, 1313, 1413, 1513, 1613, 1713, 1813, 1913, 2013, 2113, 2213, 2613, 2713, 2813, 2913, 3013, 3113, 3213, 3313, 3413, 3513, 3613, 3713, 3813, 3913

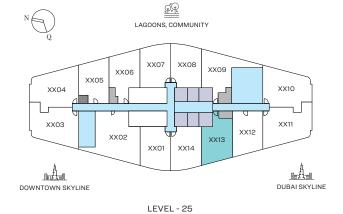


TYPE D (with powder room + balcony) VARIANT 1

TOTAL SALEABLE AREA SUITE = 648.42 SQ.FT. BALCONY = 134.23 SO ET

BALCONY = 134.23 SQ.FT. TOTAL = 782.65 SQ.FT.

UNIT



BALCONY \oplus \oplus BEDROOM 3000 X 3650 LIVING 3500 X 3050 \oplus **KITCHEN/DINING** 4000 X 3250 BATHROOM 2850 X 1650 UTILITY 1250 X 800 <u>POWDER</u> 1450 X 1600 X ENTRANCE

List of unit numbers with this unit plan:

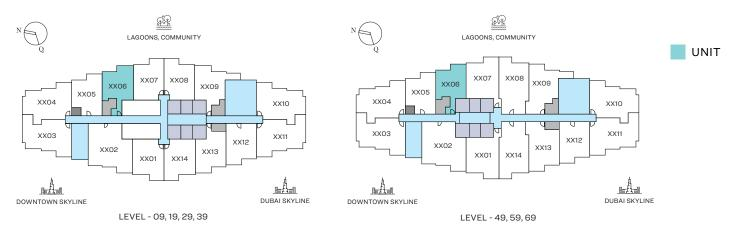
VIEWS

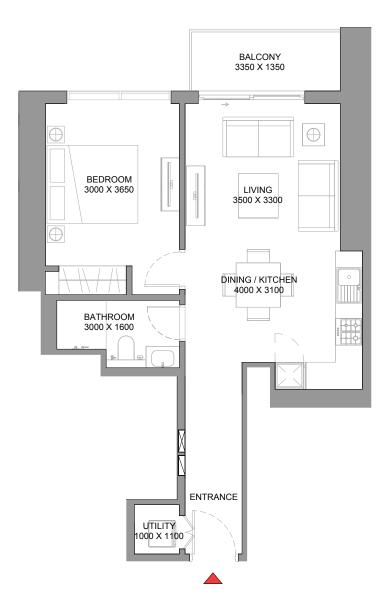
Dubai Skyline 2513

TYPE E (with balcony)

TOTAL SALEABLE AREA

SUITE = 602.56 SQ.FT. BALCONY = 60.17 SQ.FT. TOTAL = 662.73 SQ.FT.





N O

List of unit numbers with this unit plan:

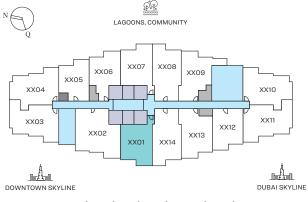
VIEWS

Lagoons, Community 906, 1906, 2906, 3906, 4906, 5906, 6906

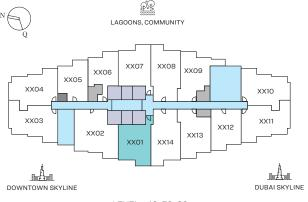
TOTAL SALEABLE AREA

SUITE = 731.30 SQ.FT. BALCONY = 54.14 SQ.FT. TOTAL = 785.44 SQ.FT.

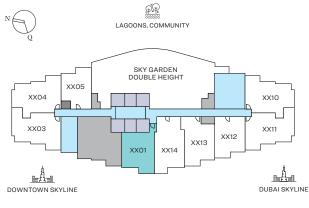




LEVEL - (42-46), 48, (50-53), 57, 58, (60-68), 70



LEVEL - 49, 59, 69



LEVEL - 55

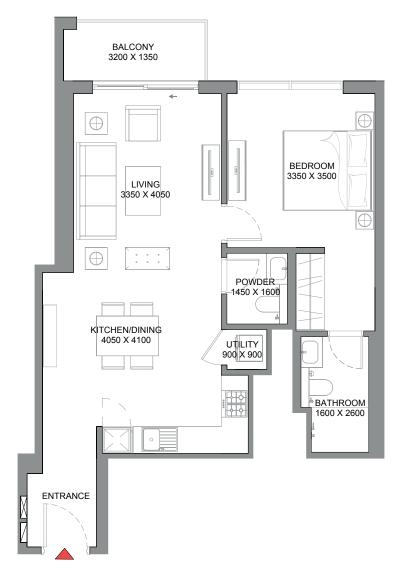
List of unit numbers with this unit plan:

VIEWS

Downtown Skyline

4201, 4301, 4401, 4501, 4601, 4801, 4901, 5001, 5101, 5201, 5301, 5501, 5701, 5801, 5901, 6001, 6101, 6201, 6301, 6401, 6501, 6601, 6701, 6801, 6901, 7001

TOTAL SALEABLE AREA SUITE = 731.30 SQ.FT. BALCONY = 54.14 SQ.FT. TOTAL = 785.44 SQ.FT.



QN

List of unit numbers with this unit plan:

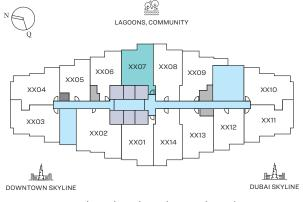
VIEWS

Downtown Skyline

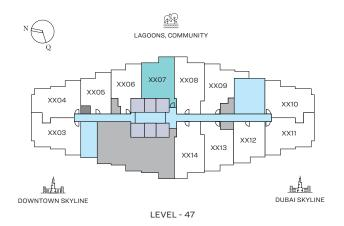
4201, 4301, 4401, 4501, 4601, 4801, 4901, 5001, 5101, 5201, 5301, 5501, 5701, 5801, 5901, 6001, 6101, 6201, 6301, 6401, 6501, 6601, 6701, 6801, 6901, 7001

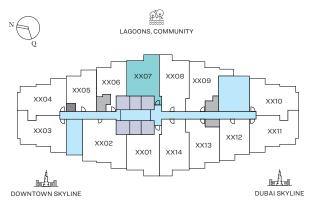
TOTAL SALEABLE AREA SUITE = 731.19 SQ.FT. BALCONY = 56.51 SQ.FT. TOTAL = 787.70 SQ.FT.





LEVEL - (42-46), 48, (50-53), 57, 58, (60-68), 70





LEVEL - 49, 59, 69

List of unit numbers with this unit plan:

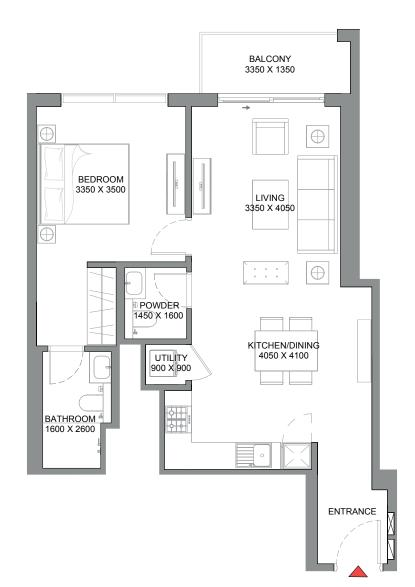
VIEWS

Lagoons, Community

4207, 4307, 4407, 4507, 4607, 4707, 4807, 4907, 5007, 5107, 5207, 5307, 5707, 5807, 5907, 6007, 6107, 6207, 6307, 6407, 6507, 6607, 6707, 6807, 6907, 7007, 7007, 6807, 6907, 7007

TYPE F (with powder room + balcony) VARIANT1

TOTAL SALEABLE AREA SUITE = 731.19 SQ.FT. BALCONY = 56.51 SQ.FT. TOTAL = 787.70 SQ.FT.



List of unit numbers with this unit plan:

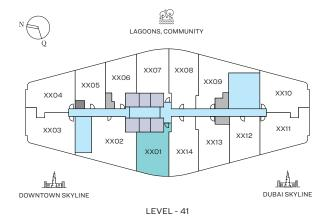
VIEWS

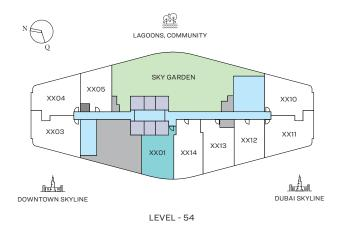
Lagoons, Community

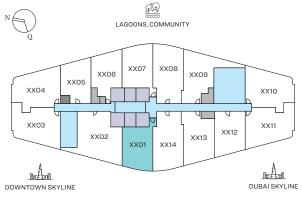
4207, 4307, 4407, 4507, 4607, 4707, 4807, 4907, 5007, 5107, 5207, 5307, 5707, 5807, 5907, 6007, 6107, 6207, 6307, 6407, 6507, 6607, 6707, 6807, 6907, 7007

TOTAL SALEABLE AREA SUITE = 731.30 SQ.FT. BALCONY = 140.68 SQ.FT. TOTAL = 871.98 SQ.FT.









LEVEL - 56

List of unit numbers with this unit plan:

VIEWS

Downtown Skyline 4101, 5401, 5601

TOTAL SALEABLE AREA SUITE = 731.30 SQ.FT. BALCONY = 140.68 SQ.FT. TOTAL = 871.98 SQ.FT.



List of unit numbers with this unit plan:

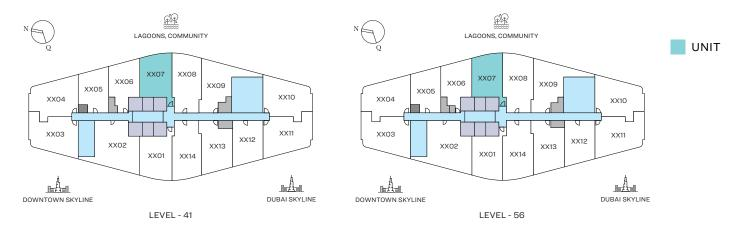
VIEWS

Downtown Skyline 4101, 5401, 5601



TOTAL SALEABLE AREA

SUITE = 731.19 SQ.FT. BALCONY = 141.33 SQ.FT. TOTAL = 872.52 SQ.FT.





List of unit numbers with this unit plan:

VIEWS

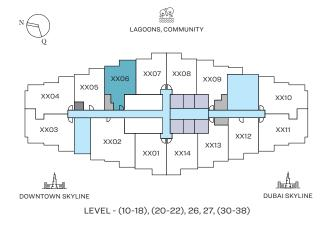
Lagoons, Community 4107, 5607

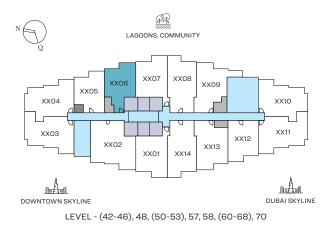
1.5 BEDROOM APARTMENT TYPE A (with study room + balcony)

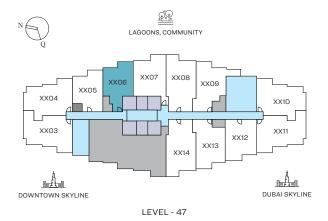
TOTAL SALEABLE AREA SUITE = 649.60 SQ.FT.

BALCONY = 60.17 SQ.FT. TOTAL = 709.77 SQ.FT.









List of unit numbers with this unit plan:

VIEWS

Lagoons, Community

1006, 1106, 1206, 1306, 1406, 1506, 1606, 1706, 1806, 2006, 2106, 2206, 2606, 2706, 3006, 3106, 3206, 3306, 3406, 3506, 3606, 3706, 3806, 4206, 4306, 4406, 4506, 4606, 4706, 4806, 5006, 5106, 5206, 5306, 5706, 5806, 6006, 6106, 6206, 6306, 6406, 6506, 6606, 6706, 6806, 7006

1.5 BEDROOM APARTMENT TYPE A (with study room + balcony)

TOTAL SALEABLE AREA SUITE = 649.60 SQ.FT. BALCONY = 60.17 SQ.FT. TOTAL = 709.77 SQ.FT.



List of unit numbers with this unit plan:

VIEWS

Lagoons, Community

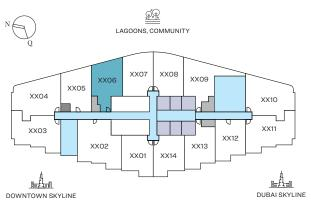
1006, 1106, 1206, 1306, 1406, 1506, 1606, 1706, 1806, 2006, 2106, 2206, 2606, 2706, 3006, 3106, 3206, 3306, 3406, 3506, 3606, 3706, 3806, 4206, 4306, 4406, 4506, 4606, 4706, 4806, 5006, 5106, 5206, 5306, 5706, 5806, 6006, 6106, 6206, 6306, 6406, 6506, 6606, 6706, 6806, 7006

Q

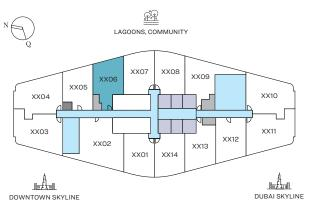
1.5 BEDROOM APARTMENT TYPE A (with study room + balcony) VARIANT 1

TOTAL SALEABLE AREA SUITE = 649.60 SQ.FT. BALCONY = 122.82 SQ.FT. TOTAL = 772.42 SQ.FT.

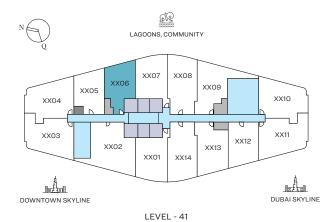




LEVEL - 08



LEVEL - 25



List of unit numbers with this unit plan:

VIEWS

Lagoons, Community 806, 2506, 4106

1.5 BEDROOM APARTMENT TYPE A (with study room + balcony) VARIANT 1

TOTAL SALEABLE AREA SUITE = 649.60 SQ.FT. BALCONY = 122.82 SQ.FT. TOTAL = 772.42 SQ.FT.



List of unit numbers with this unit plan:

VIEWS

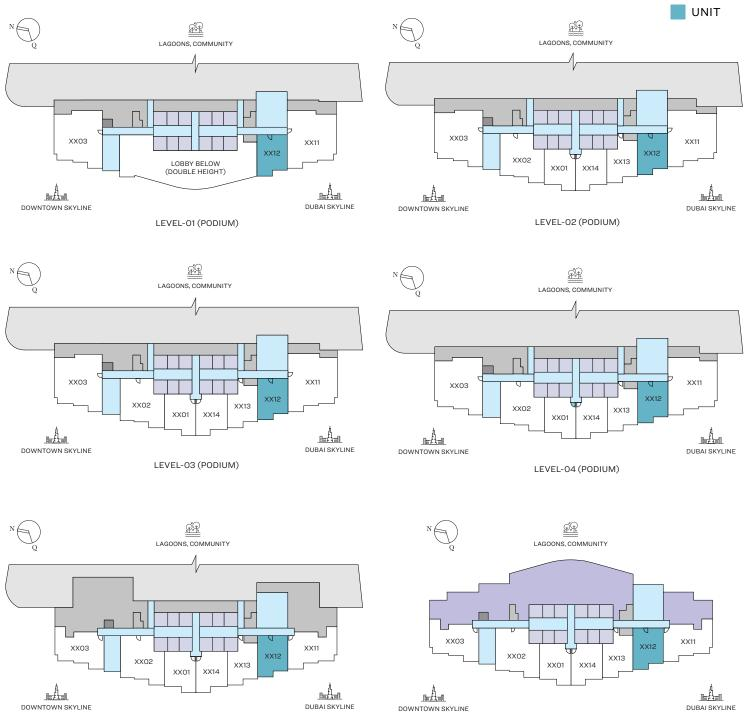
Lagoons, Community 806, 2506, 4106

N

TYPE B (with study room and powder room + balcony)

TOTAL SALEABLE AREA

SUITE = 598.80 SQ.FT. BALCONY = 59.31 SQ.FT. TOTAL = 658.11 SQ.FT.



LEVEL-05 (PODIUM)

LEVEL - 06

List of unit numbers with this unit plan:

VIEWS

Park View 112, 212, 312, 412, 512, 612, 712

Dubai Skyline

812, 912, 1012, 1112, 1212, 1312, 1412, 1512, 1612, 1712, 1812, 1912, 2012, 2112, 2212, 2612, 2712, 2812, 2912, 3012, 3112, 3212, 3312, 3412, 3512, 3612, 3712, 3812, 3912, 59

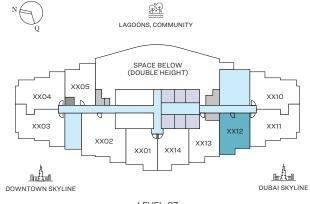
TYPE B (with study room and powder room + balcony)

TOTAL SALEABLE AREA

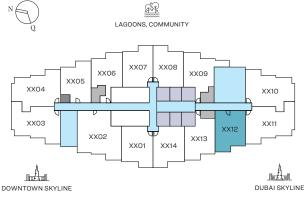
SUITE = 598.80 SQ.FT. BALCONY = 59.31 SQ.FT.

TOTAL = 658.11 SQ.FT.

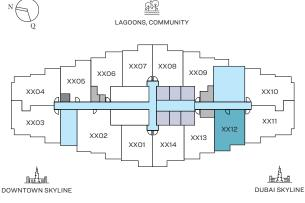
UNIT



LEVEL-07



LEVEL - 09, 19, 29, 39



LEVEL - 28

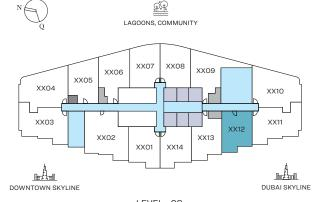
List of unit numbers with this unit plan:

VIEWS

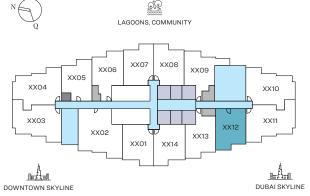
Park View 112, 212, 312, 412, 512, 612, 712

Dubai Skyline

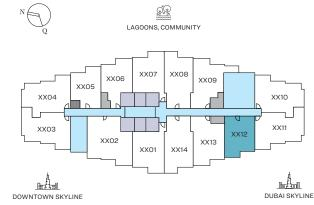
812, 912, 1012, 1112, 1212, 1312, 1412, 1512, 1612, 1712, 1812, 1912, 2012, 2112, 2212, 2612, 2712, 2812, 2912, 3012, 3112, 3212, 3312, 3412, 3512, 3612, 3712, 3812, 3912, 4212, 4312, 4412, 4512, 4612, 4712, 4812, 4912, 5012, 5112, 5212, 5312, 5512, 5712, 5812, 5912, 6012, 6112, 6212, 6312, 6412, 6512, 6612, 6712, 6812, 6912, 7012



LEVEL - 08



LEVEL - (10-18), (20-22), 26, 27, (30-38)



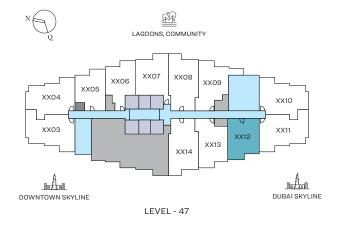
LEVEL - (42-46), 48, (50-53), 57, 58, (60-68), 70

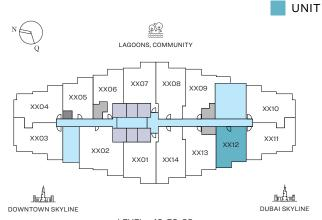
TYPE B (with study room and powder room + balcony)

TOTAL SALEABLE AREA

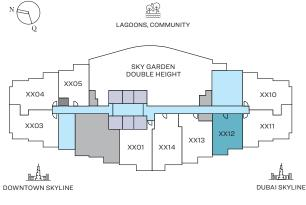
SUITE = 598.80 SQ.FT. BALCONY = 59.31 SQ.FT.

TOTAL = 658.11 SQ.FT.





LEVEL - 49, 59, 69



LEVEL - 55

List of unit numbers with this unit plan:

VIEWS

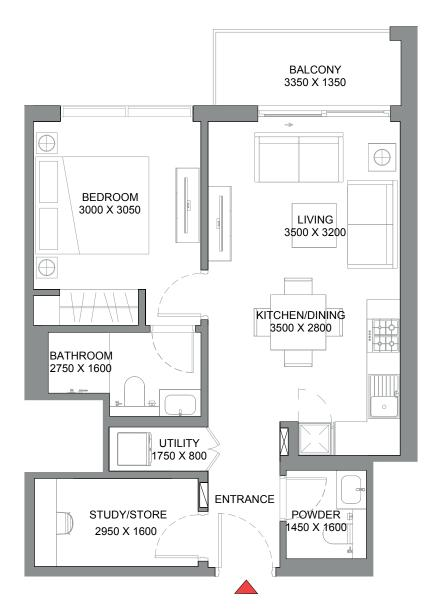
Park View 112, 212, 312, 412, 512, 612, 712

Dubai Skyline

812, 912, 1012, 1112, 1212, 1312, 1412, 1512, 1612, 1712, 1812, 1912, 2012, 2112, 2212, 2612, 2712, 2812, 2912, 3012, 3112, 3212, 3312, 3412, 3512, 3612, 3712, 3812, 3912, 59

TYPE B (with study room and powder room + balcony)

TOTAL SALEABLE AREA SUITE = 598.80 SQ.FT. BALCONY = 59.31 SQ.FT. TOTAL = 658.11 SQ.FT.



List of unit numbers with this unit plan:

VIEWS

Park View 112, 212, 312, 412, 512, 612, 712

Dubai Skyline

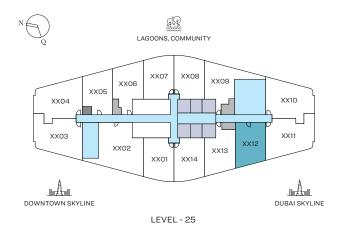
812, 912, 1012, 1112, 1212, 1312, 1412, 1512, 1612, 1712, 1812, 1912, 2012, 2112, 2212, 2612, 2712, 2812, 2912, 3012, 3112, 3212, 3312, 3412, 3512, 3612, 3712, 3812, 3912, 59

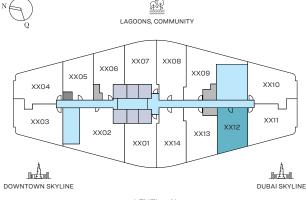


TYPE B (with study room and powder room + balcony) VARIANT 1

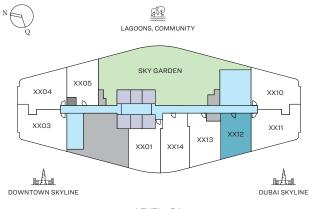
TOTAL SALEABLE AREA SUITE = 598.80 SQ.FT. BALCONY = 136.38 SQ.FT. TOTAL = 735.18 SQ.FT.



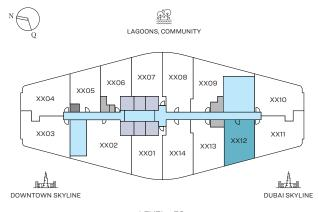








LEVEL - 54



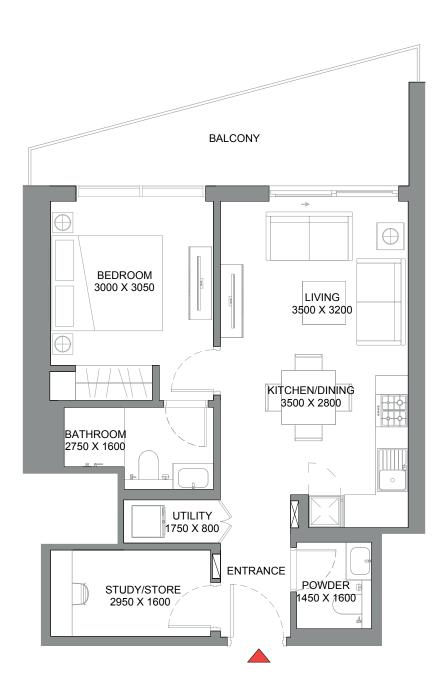
LEVEL - 56

List of unit numbers with this unit plan:

VIEWS

Dubai Skyline 2512, 4112, 5412, 5612

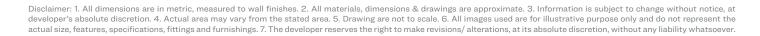
TYPE B (with study room and powder room + balcony) VARIANT 1



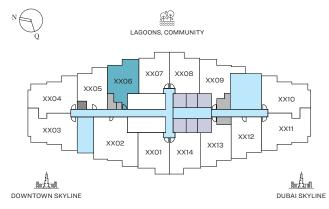
List of unit numbers with this unit plan:

VIEWS

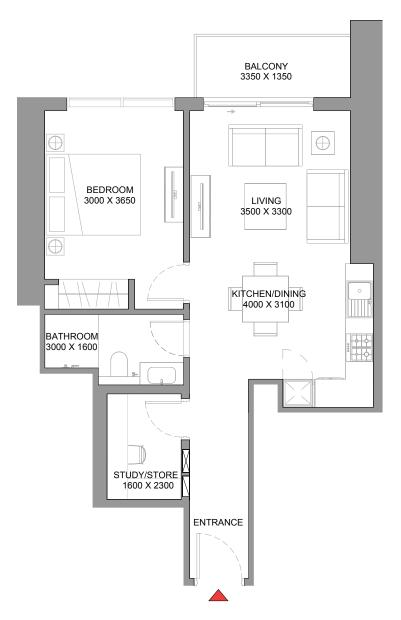
Dubai Skyline 2512, 4112, 5412, 5612



TYPE C (with study room + balcony)



LEVEL - 28



List of unit numbers with this unit plan:

VIEWS

Lagoons, Community 2806

Disclaimer: 1. All dimensions are in metric, measured to wall finishes. 2. All materials, dimensions & drawings are approximate. 3. Information is subject to change without notice, at developer's absolute discretion. 4. Actual area may vary from the stated area. 5. Drawing are not to scale. 6. All images used are for illustrative purpose only and do not represent the actual size, features, specifications, fittings and furnishings. 7. The developer reserves the right to make revisions/ alterations, at its absolute discretion, without any liability whatsoever.

TOTAL SALEABLE AREA

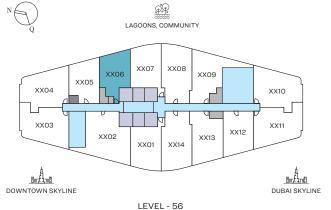
SUITE = 633.78 SQ.FT. BALCONY = 60.17 SQ.FT. TOTAL = 693.95 SQ.FT.



TYPE C (with study room + balcony) VARIANT 1

TOTAL SALEABLE AREA SUITE = 633.78 SQ.FT. BALCONY = 122.82 SQ.FT. TOTAL = 756.60 SQ.FT.

UNIT







List of unit numbers with this unit plan:

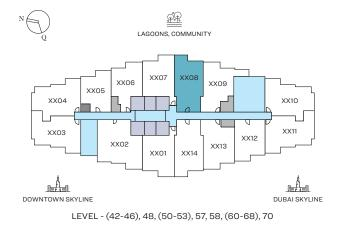
VIEWS

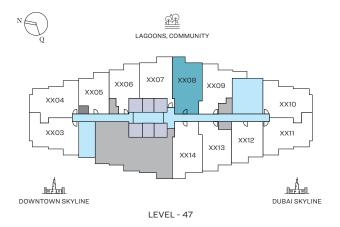
Lagoons, Community 5606

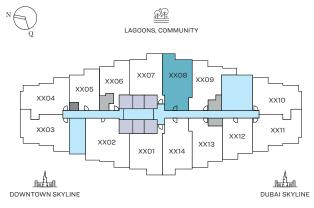
TYPE D (with study room and powder room + balcony)

TOTAL SALEABLE AREA SUITE = 831.51 SQ.FT. BALCONY = 56.51 SQ.FT. TOTAL = 888.02 SQ.FT.









LEVEL - 49, 59, 69

List of unit numbers with this unit plan:

VIEWS

Lagoons, Community

4208, 4308, 4408, 4508, 4608, 4708, 4808, 4908, 5008, 5108, 5208, 5308, 5708, 5808, 5908, 6008, 6108, 6208, 6308, 6408, 6508, 6608, 6708, 6808, 6908, 7008

TYPE D (with study room and powder room + balcony)

TOTAL SALEABLE AREA SUITE = 831.51 SQ.FT. BALCONY = 56.51 SQ.FT. TOTAL = 888.02 SQ.FT.



List of unit numbers with this unit plan:

VIEWS

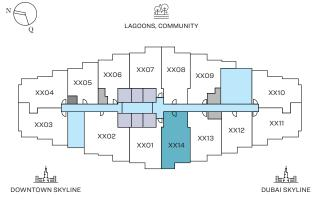
Lagoons, Community

4208, 4308, 4408, 4508, 4608, 4708, 4808, 4908, 5008, 5108, 5208, 5308, 5708, 5808, 5908, 6008, 6108, 6208, 6308, 6408, 6508, 6608, 6708, 6808, 6908, 7008

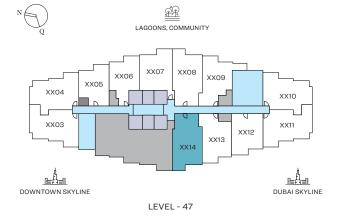
TYPE D (with study room and powder room + balcony) VARIANT 1

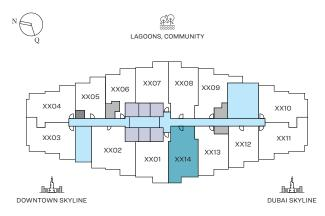
TOTAL SALEABLE AREA SUITE = 830.97 SQ.FT. BALCONY = 54.36 SQ.FT. TOTAL = 885.33 SQ.FT.



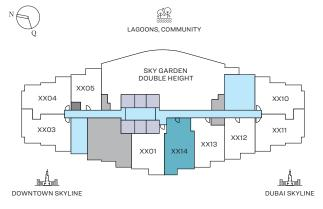


LEVEL - (42-46), 48, (50-53), 57, 58, (60-68), 70





LEVEL - 49, 59, 69



LEVEL - 55

List of unit numbers with this unit plan:

VIEWS

Dubai Skyline

4214, 4314, 4414, 4514, 4614, 4714, 4814, 4914, 5014, 5114, 5214, 5314, 5514, 5714, 5814, 5914, 6014, 6114, 6214, 6314, 6414, 6514, 6614, 6714, 6814, 6914, 7014

TYPE D (with study room and powder room + balcony) VARIANT 1

TOTAL SALEABLE AREA SUITE = 830.97 SQ.FT.

BALCONY = 54.36 SQ.FT. TOTAL = 885.33 SQ.FT.





List of unit numbers with this unit plan:

VIEWS

Dubai Skyline

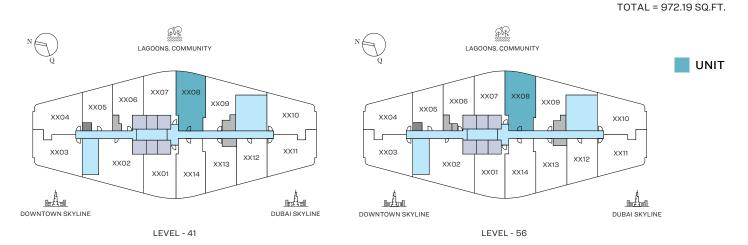
4214, 4314, 4414, 4514, 4614, 4714, 4814, 4914, 5014, 5114, 5214, 5314, 5514, 5714, 5814, 5914, 6014, 6114, 6214, 6314, 6414, 6514, 6614, 6714, 6814, 6914, 7014

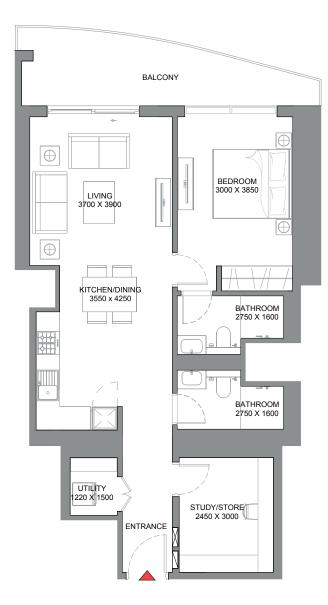


TYPE D (with study room and powder room + balcony) VARIANT 2

TOTAL SALEABLE AREA

SUITE = 831.51 SQ.FT. BALCONY = 140.68 SQ.FT.





List of unit numbers with this unit plan:

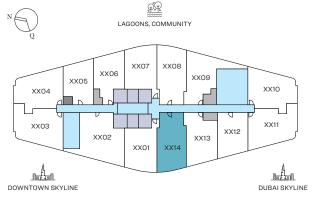
VIEWS

Lagoons, Community 4108, 5608

TYPE D (with study room and powder room + balcony) VARIANT 3

TOTAL SALEABLE AREA SUITE = 830.97 SQ.FT. BALCONY = 140.79 SQ.FT. TOTAL = 971.76 SQ.FT.

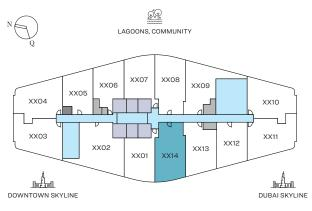




LEVEL - 41



LEVEL - 54



LEVEL - 56

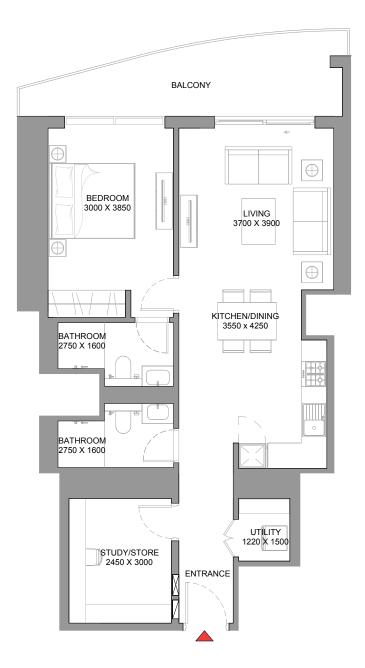
List of unit numbers with this unit plan:

VIEWS

Dubai Skyline 4114, 5414, 5614

TYPE D (with study room and powder room + balcony) VARIANT 3

TOTAL SALEABLE AREA SUITE = 830.97 SQ.FT. BALCONY = 140.79 SQ.FT. TOTAL = 971.76 SQ.FT.



QN

List of unit numbers with this unit plan:

VIEWS

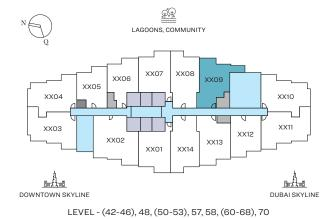
Dubai Skyline 4114, 5414, 5614

TYPE E (with study room and powder room + balcony)

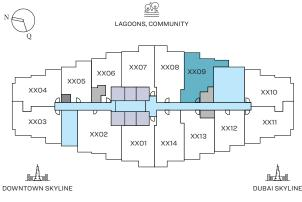
TOTAL SALEABLE AREA

SUITE = 734.74 SQ.FT. BALCONY = 111.19 SQ.FT. TOTAL = 845.93 SQ.FT.





ç, LAGOONS, COMMUNITY XX07 XX08 XX06 ххоэ XX05 XX04 XX10 ххоз XX11 XX12 XX13 XX14 <u>n A</u> <u>⊫Å</u> DOWNTOWN SKYLINE DUBAI SKYLINE LEVEL - 47



LEVEL - 49, 59, 69

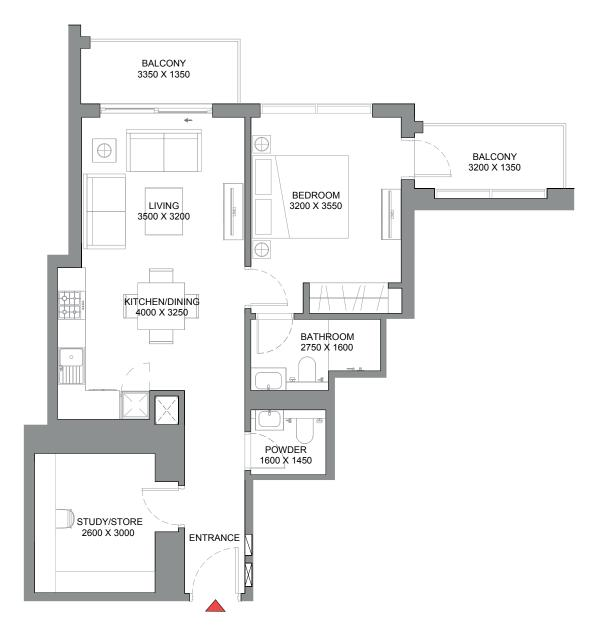
List of unit numbers with this unit plan:

VIEWS

Lagoons, Community

4209, 4309, 4409, 4509, 4609, 4709, 4809, 4909, 5009, 5109, 5209, 5309, 5709, 5809, 5909, 6009, 6109, 6209, 6309, 6409, 6509, 6609, 6709, 6809, 6909, 7009

TYPE E (with study room and powder room + balcony)



List of unit numbers with this unit plan:

VIEWS

Lagoons, Community

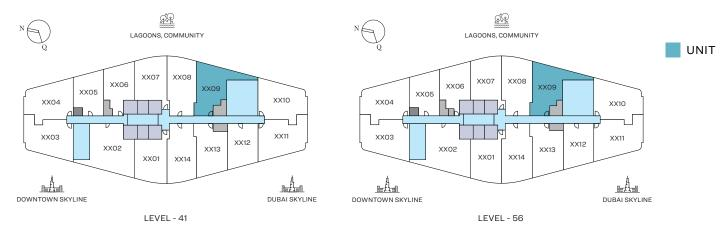
4209, 4309, 4409, 4509, 4609, 4709, 4809, 4909, 5009, 5109, 5209, 5309, 5709, 5809, 5909, 6009, 6109, 6209, 6309, 6409, 6509, 6609, 6709, 6809, 6909, 7009

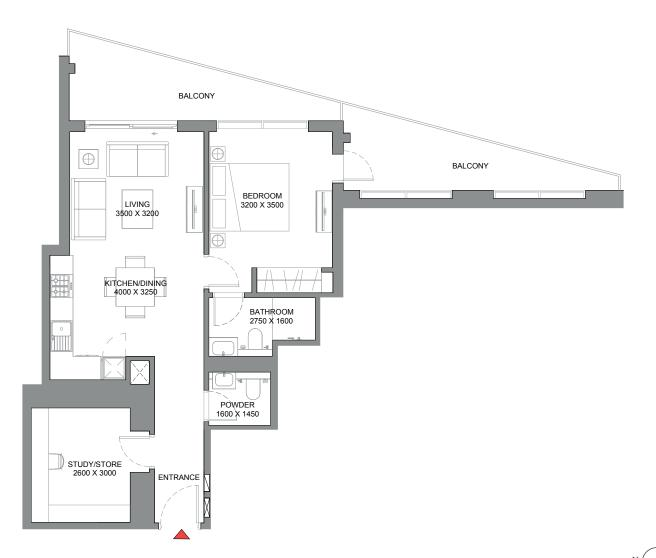


TYPE E (with study room and powder room + balcony) VARIANT 1

TOTAL SALEABLE AREA

SUITE = 734.74 SQ.FT. BALCONY = 232.61 SQ.FT. TOTAL = 967.35 SQ.FT.





List of unit numbers with this unit plan:

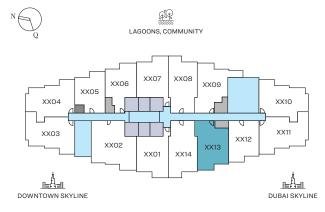
VIEWS

Lagoons, Community 4109, 5609

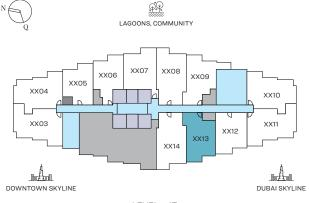
TYPE F (with study room and powder room + balcony)

TOTAL SALEABLE AREA SUITE = 757.99 SQ.FT. BALCONY = 60.17 SQ.FT. TOTAL = 818.16 SQ.FT.

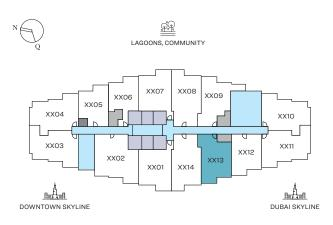




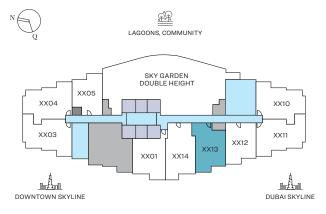
LEVEL - (42-46), 48, (50-53), 57, 58, (60-68), 70



LEVEL - 47



LEVEL - 49, 59, 69



LEVEL - 55

List of unit numbers with this unit plan:

VIEWS

Dubai Skyline

4213, 4313, 4413, 4513, 4613, 4713, 4813, 4913, 5013, 5113, 5213, 5313, 5513, 5713, 5813, 5913, 6013, 6113, 6213, 6313, 6413, 6513, 6613, 6713, 6813, 6913, 7013

TYPE F (with study room and powder room + balcony)

TOTAL SALEABLE AREA SUITE = 757.99 SQ.FT. BALCONY = 60.17 SQ.FT. TOTAL = 818.16 SQ.FT.





List of unit numbers with this unit plan:

VIEWS

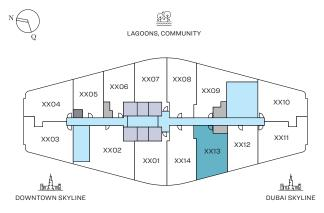
Dubai Skyline

4213, 4313, 4413, 4513, 4613, 4713, 4813, 4913, 5013, 5113, 5213, 5313, 5513, 5713, 5813, 5913, 6013, 6113, 6213, 6313, 6413, 6513, 6613, 6713, 6813, 6913, 7013

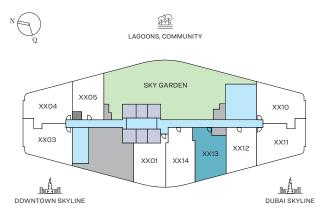
TYPE F (with study room and powder room + balcony) VARIANT1

TOTAL SALEABLE AREA SUITE = 757.99 SQ.FT. BALCONY = 134.23 SQ.FT. TOTAL = 892.22 SQ.FT.

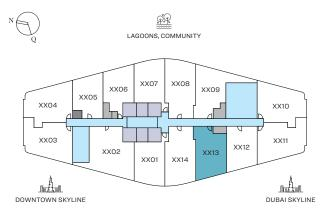




LEVEL - 41



LEVEL - 54



LEVEL - 56

List of unit numbers with this unit plan:

VIEWS

Dubai Skyline 4113, 5413, 5613

TYPE F (with study room and powder room + balcony) VARIANT1

TOTAL SALEABLE AREA SUITE = 757.99 SQ.FT. BALCONY = 134.23 SQ.FT. TOTAL = 892.22 SQ.FT.



List of unit numbers with this unit plan:

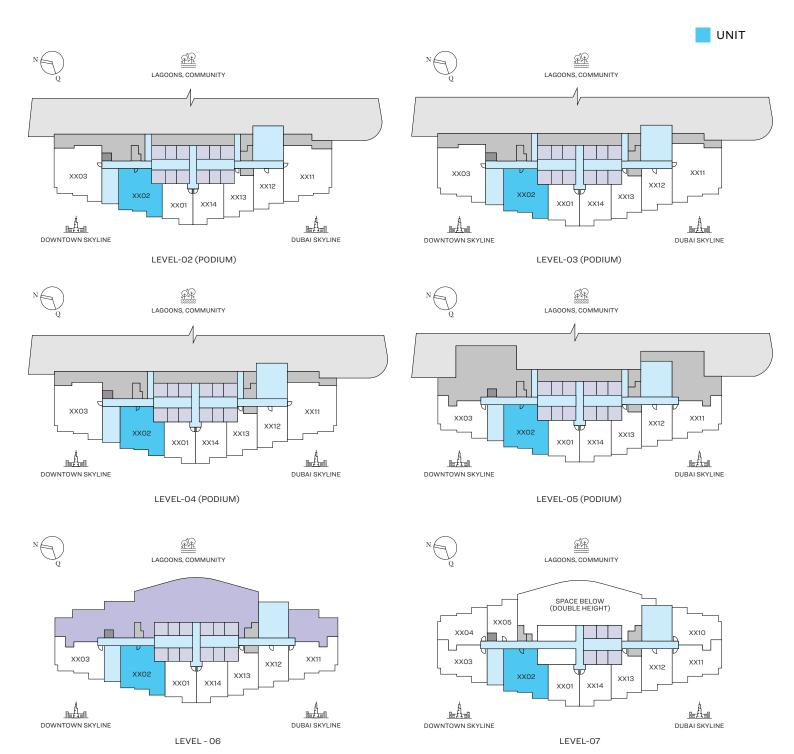
VIEWS

Dubai Skyline 4113, 5413, 5613



TYPE A (with powder room + balcony)

TOTAL SALEABLE AREA SUITE = 982.10 SQ.FT. BALCONY = 115.60 SQ.FT. TOTAL = 1,097.70 SQ.FT.



List of unit numbers with this unit plan:

VIEWS

Park View

202, 302, 402, 502, 602, 702

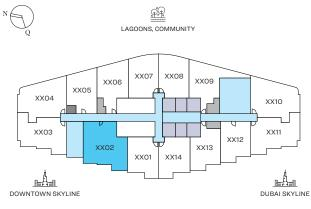
Downtown Skyline

802, 902, 1002, 1102, 1202, 1302, 1402, 1502, 1602, 1702, 1802, 1902, 2002, 2102, 2202, 2602, 2702, 2802, 2902, 3002, 3102, 3202, 3302, 3402, 3502, 3602, 3702, 3802, 3902, 4202, 4302, 4402, 4502, 4602, 4802, 4902, 5002, 5102, 5202, 5302, 5702, 5802, 5902, 6002, 6102, 6202, 6302, 6402, 6502, 6602, 6702, 6802, 6902, 7002

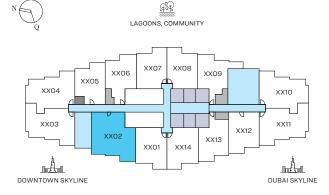
TOTAL SALEABLE AREA

SUITE = 982.10 SQ.FT. BALCONY = 115.60 SQ.FT. TOTAL = 1,097.70 SQ.FT.

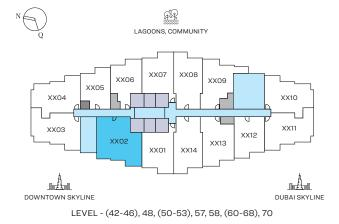
UNIT



LEVEL - 08



LEVEL - (10-18), (20-22), 26, 27, (30-38)



List of unit numbers with this unit plan:

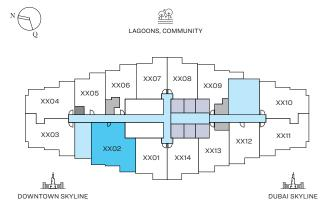
VIEWS

Park View

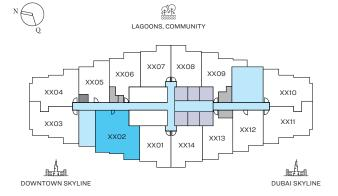
202, 302, 402, 502, 602, 702

Downtown Skyline

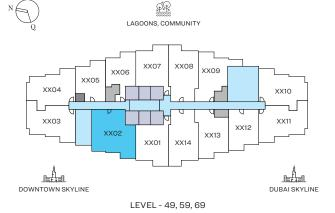
802, 902, 1002, 1102, 1202, 1302, 1402, 1502, 1602, 1702, 1802, 1902, 2002, 2102, 2202, 2602, 2702, 2802, 2902, 3002, 3102, 3202, 3302, 3402, 3502, 3602, 3702, 3802, 3902, 4202, 4302, 4402, 4502, 4602, 4802, 4902, 5002, 5102, 5202, 5302, 5702, 5802, 5902, 6002, 6102, 6202, 6302, 6402, 6502, 6602, 6702, 6802, 6902, 7002

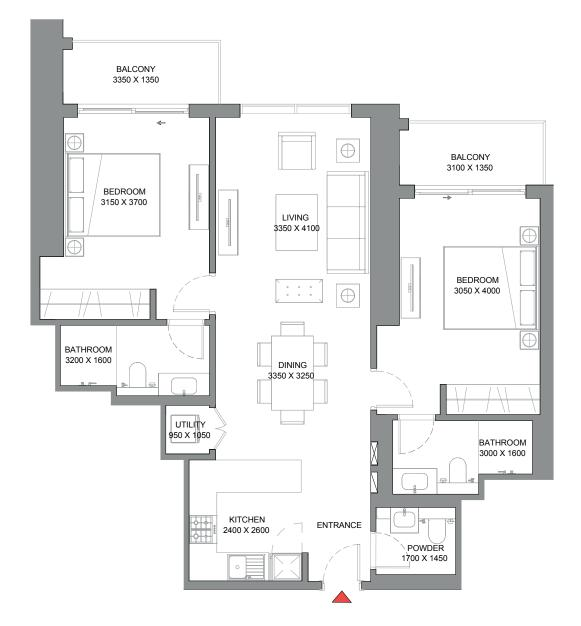


LEVEL - 09, 19, 29, 39



LEVEL - 28





List of unit numbers with this unit plan:

VIEWS

Park View 202, 302, 402, 502, 602, 702

Downtown Skyline

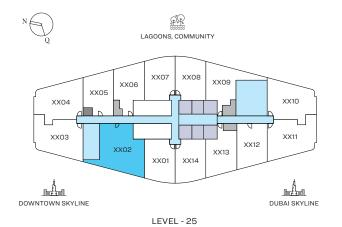
802, 902, 1002, 1102, 1202, 1302, 1402, 1502, 1602, 1702, 1802, 1902, 2002, 2102, 2202, 2602, 2702, 2802, 2902, 3002, 3102, 3202, 3302, 3402, 3502, 3602, 3702, 3802, 3902, 4202, 4302, 4402, 4502, 4602, 4802, 4902, 5002, 5102, 5202, 5302, 5702, 5802, 5902, 6002, 6102, 6202, 6302, 6402, 6502, 6602, 6702, 6802, 6902, 7002

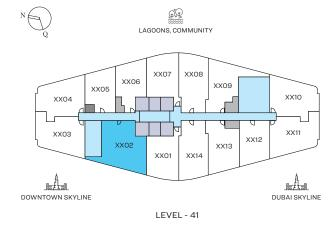


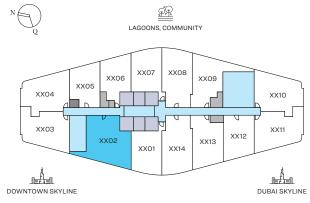
2 BEDROOM APARTMENT TYPE A (with powder room + balcony) VARIANT 1

TOTAL SALEABLE AREA SUITE = 982.10 SQ.FT. BALCONY = 254.14 SQ.FT. TOTAL = 1,236.24 SQ.FT.







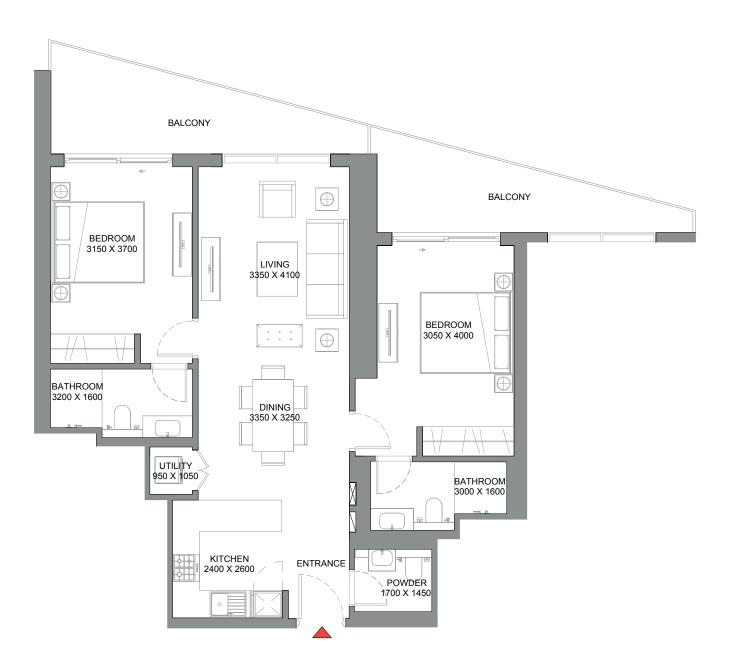


LEVEL - 56

List of unit numbers with this unit plan:

VIEWS

Downtown Skyline 2502, 4102, 5602



List of unit numbers with this unit plan:

VIEWS

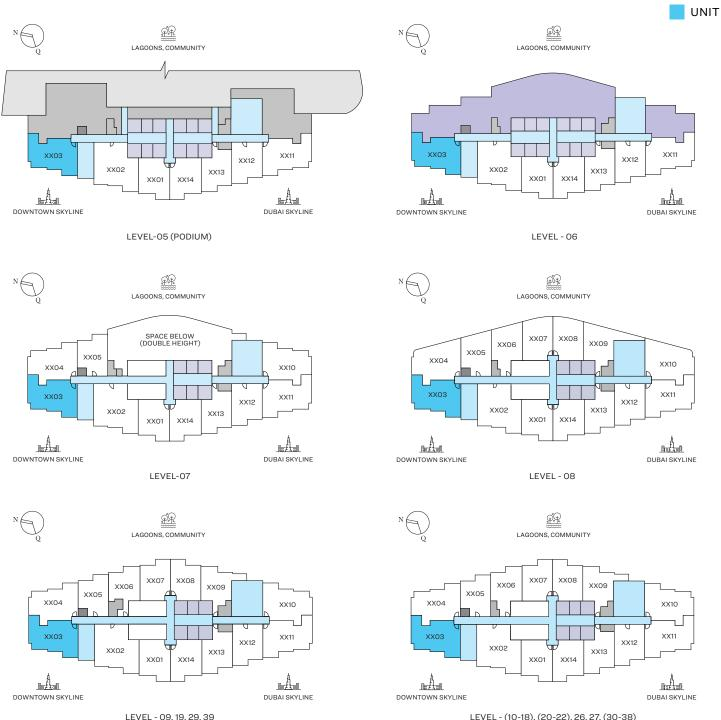
Downtown Skyline 2502, 4102, 5602



TYPE B	(with shared	powder room	+ balcony)
--------	--------------	-------------	------------

TOTAL SALEABLE AREA SUITE = 793.08 SQ.FT. BALCONY = 120.23 SQ.FT.

TOTAL = 913.31 SQ.FT.



LEVEL - (10-18), (20-22), 26, 27, (30-38)

List of unit numbers with this unit plan:

VIEWS

Park View 503,603,703

Downtown Skyline

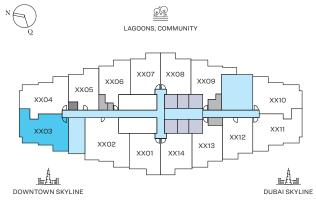
803, 903, 1003, 1103, 1203, 1303, 1403, 1503, 1603, 1703, 1803, 1903, 2003, 2103, 2203, 2603, 2703, 2803, 2903, 3003, 3103, 3203, 3303, 3403, 3503, 3603, 3703, 3803, 3903, 4203, 4303, 4403, 4503, 4603, 4703, 4803, 4903, 5003, 5103, 5203, 5303, 5503, 5703, 5803, 5903, 6003, 6103, 6203, 6303, 6403, 6503, 6603, 6703, 6803, 6903, 7003

2 BEDROOM APARTMENT TYPE B (with shared powder room + balcony)

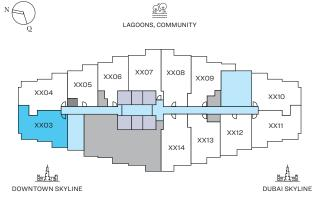
TOTAL SALEABLE AREA SUITE = 793.08 SQ.FT.

BALCONY = 120.23 SQ.FT. TOTAL = 913.31 SQ.FT.

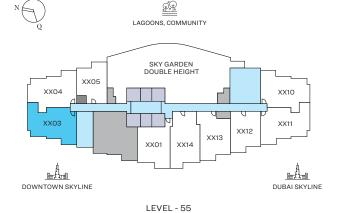
UNIT



LEVEL - 28



LEVEL - 47



List of unit numbers with this unit plan:

VIEWS

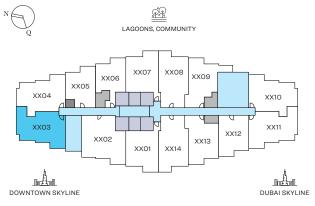
Park View 503, 603, 703

Downtown Skyline

803, 903, 1003, 1103, 1203, 1303, 1403, 1503, 1603, 1703, 1803, 1903, 2003, 2103, 2203, 2603, 2703, 2803, 2903, 3003, 3103, 3203, 3303, 3403, 3503, 3603, 3703, 3803, 3903, 4203, 4303, 4403, 4503, 4603, 4703, 4803, 4903, 5003, 5103, 5203, 5503, 5703, 5803, 5903, 6003, 6103, 6203, 6303, 6403, 6503, 6603, 6703, 6803, 6903, 7003

<u>P</u>P LAGOONS, COMMUNITY XX07 XX08 XX06 xx09 XX05 XX04 XX10 D ххоз XX11 XX12 XX02 XX13 XX01 XX14 <u>n A</u> <u>Indan</u> DOWNTOWN SKYLINE DUBAI SKYLINE

LEVEL - (42-46), 48, (50-53), 57, 58, (60-68), 70



LEVEL - 49, 59, 69

2 BEDROOM APARTMENT TYPE B (with shared powder room + balcony)



List of unit numbers with this unit plan:

VIEWS

Park View 503, 603, 703

Downtown Skyline

803, 903, 1003, 1103, 1203, 1303, 1403, 1503, 1603, 1703, 1803, 1903, 2003, 2103, 2203, 2603, 2703, 2803, 2903, 3003, 3103, 3203, 3303, 3403, 3503, 3603, 3703, 3803, 3903, 4203, 4303, 4403, 4503, 4603, 4703, 4803, 4903, 5003, 5103, 5203, 5503, 5703, 5803, 5903, 6003, 6103, 6203, 6303, 6403, 6503, 6603, 6703, 6803, 6903, 7003

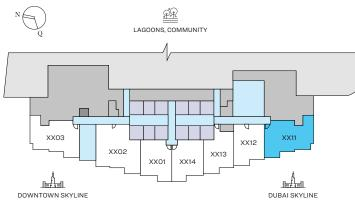


TYPE B (with shared powder room + balcony) VARIANT1

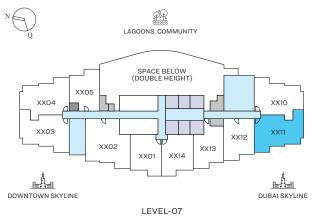
TOTAL SALEABLE AREA SUITE = 804.60 SQ.FT.

BALCONY = 121.09 SQ.FT. TOTAL = 925.69 SQ.FT.

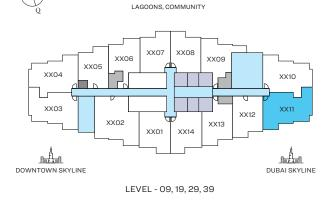
UNIT

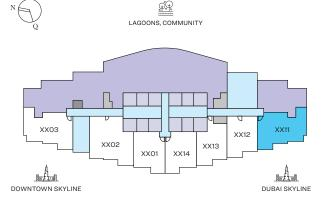


LEVEL-05 (PODIUM)

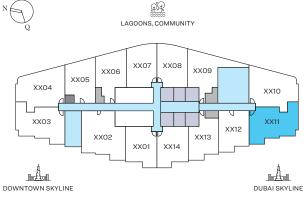


<u>P</u>R





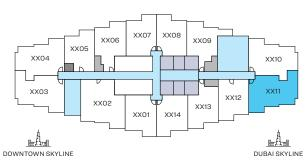
LEVEL - 06



LEVEL - 08



LAGOONS, COMMUNITY



LEVEL - (10-18), (20-22), 26, 27, (30-38)

List of unit numbers with this unit plan:

VIEWS

Park View 511, 611, 711

Dubai Skyline

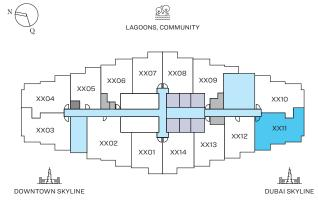
811, 911, 1011, 1111, 1211, 1311, 1411, 1511, 1611, 1711, 1811, 1911, 2011, 2111, 2211, 2611, 2711, 2811, 2911, 3011, 311, 3211, 3311, 3411, 3511, 3611, 3711, 3811, 3911, 4211, 4311, 4511, 4611, 4711, 4811, 4911, 5011, 5111, 5211, 5311, 5711, 5811, 5911, 6011, 6111, 6211, 6311, 6611, 6611, 6711, 6811, 6911, 7011

TYPE B (with shared powder room + balcony) VARIANT1

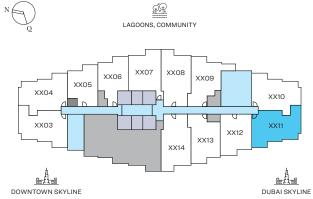
TOTAL SALEABLE AREA SUITE = 804.60 SQ.FT.

BALCONY = 121.09 SQ.FT. TOTAL = 925.69 SQ.FT.

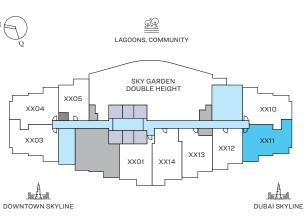
UNIT



LEVEL - 28



LEVEL - 47



LEVEL - 55

List of unit numbers with this unit plan:

VIEWS

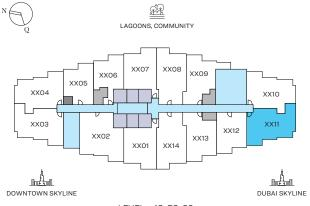
Park View 511, 611, 711

Dubai Skyline

811, 911, 1011, 1111, 1211, 1311, 1411, 1511, 1611, 1711, 1811, 1911, 2011, 2111, 2211, 2611, 2711, 2811, 2911, 3011, 3111, 3211, 3311, 3411, 3511, 3611, 3711, 3811, 3911, 4211, 4311, 4511, 4611, 4711, 4811, 4911, 5011, 5111, 5211, 5311, 5711, 5811, 5911, 6011, 6111, 6211, 6311, 6611, 6611, 6711, 6811, 6911, 7011

<u>P</u>P LAGOONS, COMMUNITY XX07 XX08 XX06 xx09 XX05 XX04 XX10 D XX11 ххоз XX12 XX02 XX13 XX01 XX14 <u>Indan</u> <u>In A</u> DOWNTOWN SKYLINE DUBAI SKYLINE

LEVEL - (42-46), 48, (50-53), 57, 58, (60-68), 70



LEVEL - 49, 59, 69

TYPE B (with shared powder room + balcony) VARIANT1

TOTAL SALEABLE AREA SUITE = 804.60 SQ.FT. BALCONY = 121.09 SQ.FT. TOTAL = 925.69 SQ.FT.



List of unit numbers with this unit plan:

VIEWS

Park View 511, 611, 711

Dubai Skyline

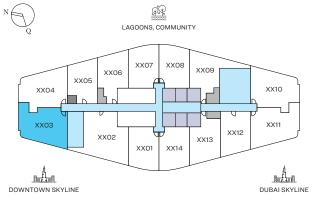
811, 911, 1011, 1111, 1211, 1311, 1411, 1511, 1611, 1711, 1811, 1911, 2011, 2111, 2211, 2611, 2711, 2811, 2911, 3011, 3111, 3211, 3311, 3411, 3511, 3611, 3711, 3811, 3911, 4211, 4311, 4511, 4611, 4711, 4811, 4911, 5011, 5111, 5211, 5511, 5711, 5811, 5911, 6011, 6111, 6211, 6311, 6611, 6611, 6711, 6811, 6911, 7011



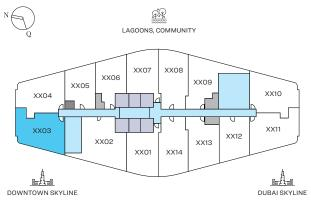
TYPE B (with shared powder room + balcony) VARIANT 2

TOTAL SALEABLE AREA SUITE = 793.08 SQ.FT. BALCONY = 232.18 SQ.FT. TOTAL = 1,025.26 SQ.FT.

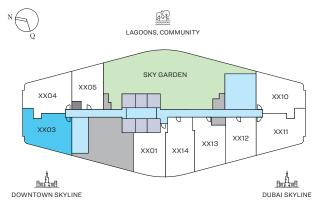




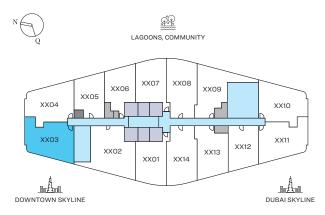
LEVEL - 25



LEVEL - 41



LEVEL - 54



LEVEL - 56

List of unit numbers with this unit plan:

VIEWS

Downtown Skyline 2503, 4103, 5403, 5603

TYPE B (with shared powder room + balcony) VARIANT 2

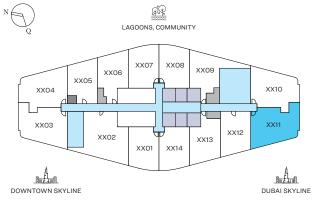




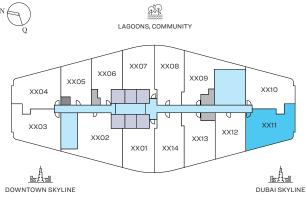
TYPE B (with shared powder room + balcony) VARIANT 3

TOTAL SALEABLE AREA SUITE = 804.60 SQ.FT. BALCONY = 232.07 SQ.FT. TOTAL = 1,036.67 SQ.FT.

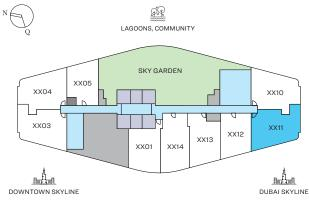




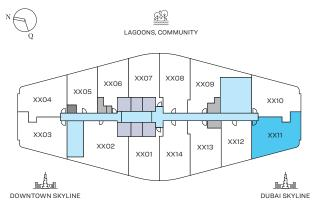
LEVEL - 25



LEVEL - 41



LEVEL - 54



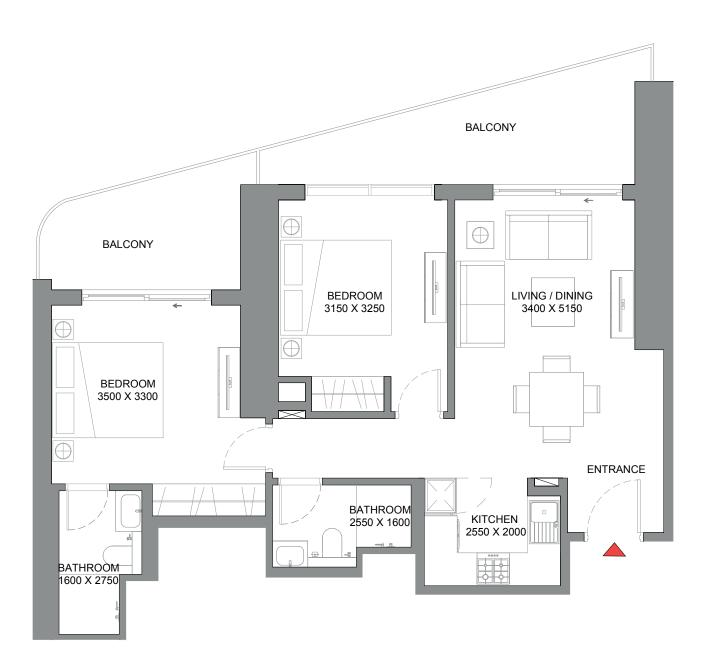
LEVEL - 56

List of unit numbers with this unit plan:

VIEWS

Dubai Skyline 2511, 4111, 5411, 5611

TYPE B (with shared powder room + balcony) VARIANT 3



List of unit numbers with this unit plan:

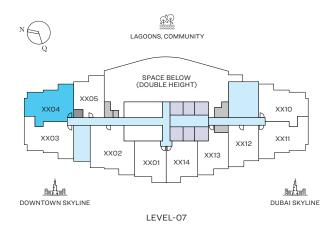
VIEWS

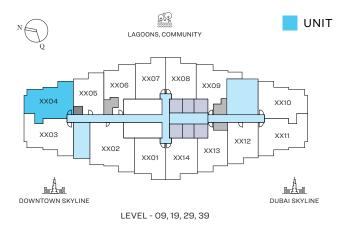
Dubai Skyline 2511, 4111, 5411, 5611

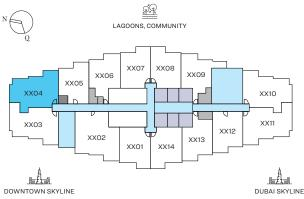
TYPE C (with shared powder room + balcony)

TOTAL SALEABLE AREA

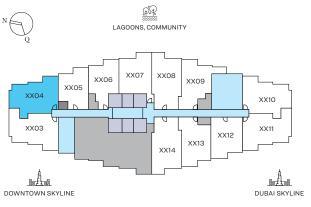
SUITE = 787.27 SQ.FT. BALCONY = 120.34 SQ.FT. TOTAL = 907.61 SQ.FT.



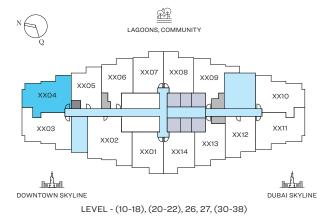


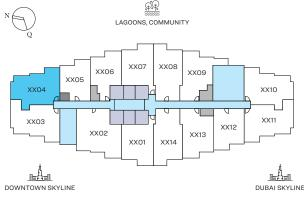


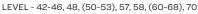
LEVEL - 28



LEVEL - 47







List of unit numbers with this unit plan:

VIEWS

Amenities, Lagoons, Community

704

Lagoons, Community

904, 1004, 1104, 1204, 1304, 1404, 1504, 1604, 1704, 1804, 1904, 2004, 2104, 2204, 2604, 2704, 2804, 2904, 3004, 3104, 3204, 3304, 3404, 3504, 3604, 3704, 3804, 3904, 4204, 4304, 4404, 4504, 4604, 4704, 4804, 4904, 5004, 5104, 5204, 5304, 5504, 5704, 5804, 5904, 6004, 6104, 6204, 6304, 6404, 6504, 6604, 6704, 6804, 6904, 7004

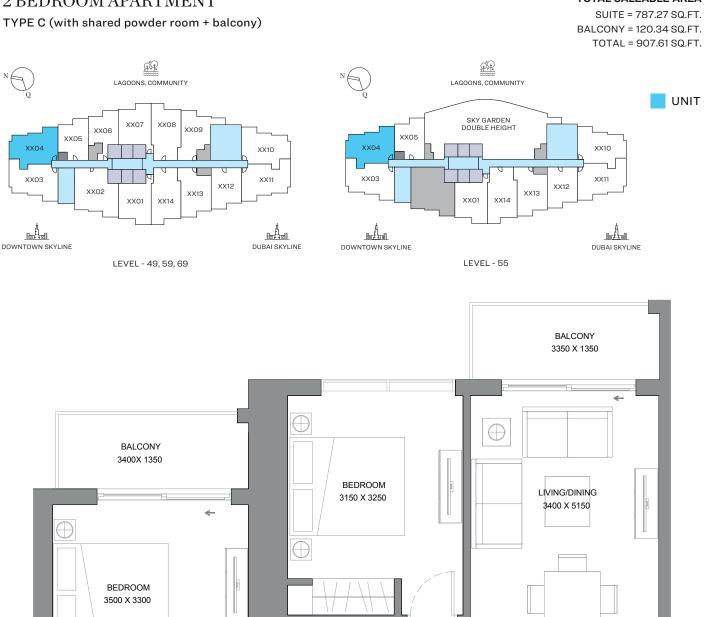
TYPE C (with shared powder room + balcony)

TOTAL SALEABLE AREA

SUITE = 787.27 SQ.FT. BALCONY = 120.34 SQ.FT.

ENTRANCE

KITCHEN 2550 X 2000 UNIT



List of unit numbers with this unit plan:

VIEWS

Amenities, Lagoons, Community

 \oplus

704

Lagoons, Community

904, 1004, 1104, 1204, 1304, 1404, 1504, 1604, 1704, 1804, 1904, 2004, 2104, 2204, 2604, 2704, 2804, 2904, 3004, 3104, 3204, 3304, 3404, 3504, 3604, 3704, 3804, 3904, 4204, 4304, 4404, 4504, 4604, 4704, 4804, 4904, 5004, 5104, 5204, 5304, 5504, 5704, 5804, 5904, 6004, 6104, 6204, 6304, 6404, 6504, 6604, 6704, 6804, 6904, 7004

BATHROOM 1600 X 2750

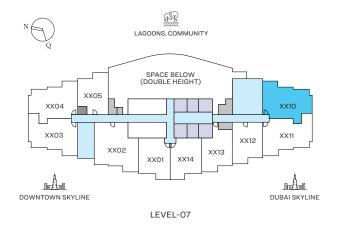
Disclaimer: 1. All dimensions are in metric, measured to wall finishes. 2. All materials, dimensions & drawings are approximate. 3. Information is subject to change without notice, at developer's absolute discretion. 4. Actual area may vary from the stated area. 5. Drawing are not to scale. 6. All images used are for illustrative purpose only and do not represent the actual size, features, specifications, fittings and furnishings. 7. The developer reserves the right to make revisions/ alterations, at its absolute discretion, without any liability whatsoever.

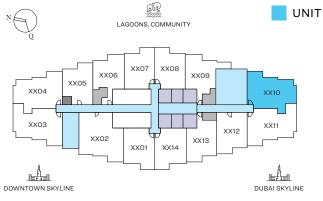
BATHROOM 2550 X 1600

TYPE C (with shared powder room + balcony) VARIANT 1

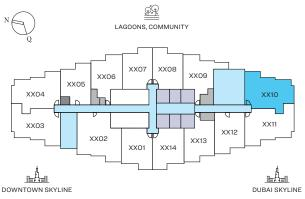
TOTAL SALEABLE AREA

SUITE = 791.26 SQ.FT. BALCONY = 119.48 SQ.FT. TOTAL = 910.74 SQ.FT.

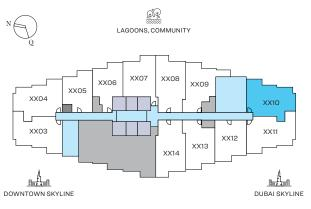




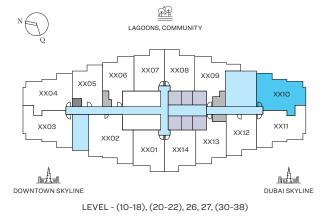
LEVEL - 09, 19, 29, 39

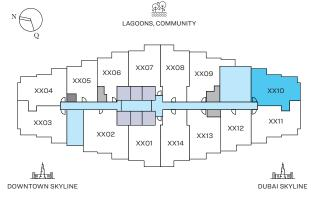


LEVEL - 28



LEVEL - 47





LEVEL - 42-46, 48, (50-53), 57, 58, (60-68), 70

List of unit numbers with this unit plan:

VIEWS

Amenities, Lagoons, Community 710

Lagoons, Community

910, 1010, 1110, 1210, 1310, 1410, 1510, 1610, 1710, 1810, 1910, 2010, 2110, 2210, 2610, 2710, 2810, 2910, 3010, 3110, 3210, 3310, 3410, 3510, 3610, 3710, 3810, 3910, 4210, 4310, 4410, 4510, 4610, 4710, 4810, 4910, 5010, 5110, 5210, 5310, 5510, 5710, 5810, 5910, 6010, 6110, 6210, 6310, 6410, 6510, 6610, 6710, 6810, 6910, 7010, 6910, 7010,

TYPE C (with shared powder room + balcony) VARIANT 1

TOTAL SALEABLE AREA

SUITE = 791.26 SQ.FT.

BALCONY = 119.48 SQ.FT. TOTAL = 910.74 SQ.FT.



VIEWS

Amenities, Lagoons, Community 710

Lagoons, Community

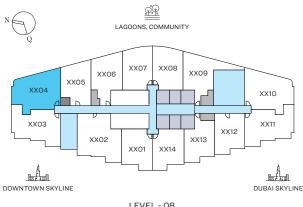
910, 1010, 1110, 1210, 1310, 1410, 1510, 1610, 1710, 1810, 1910, 2010, 2110, 2210, 2610, 2710, 2810, 2910, 3010, 3110, 3210, 3310, 3410, 3510, 3610, 3710, 3810, 3910, 4210, 4310, 4410, 4510, 4610, 4710, 4810, 4910, 5010, 5110, 5210, 5310, 5510, 5710, 5810, 5910, 6010, 6110, 6210, 6310, 6410, 6510, 6610, 6710, 6810, 6910, 7010

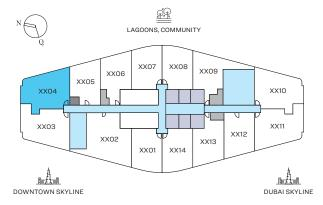
TYPE C (with shared powder room + balcony) VARIANT 2

TOTAL SALEABLE AREA SUITE = 787.27 SQ.FT.

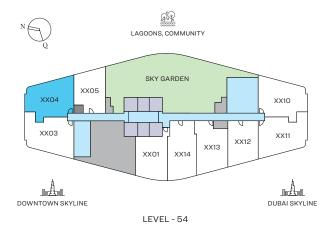
BALCONY = 232.72 SQ.FT. TOTAL = 1,019.99 SQ.FT.

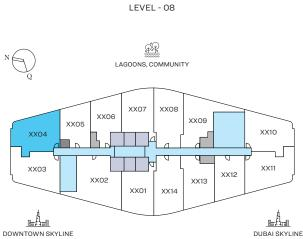
UNIT



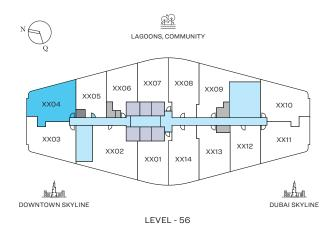


LEVEL - 25





LEVEL - 41



List of unit numbers with this unit plan:

VIEWS

Lagoons, Community 804 , 2504, 4104, 5404, 5604

TYPE C (with shared powder room + balcony) VARIANT 2



List of unit numbers with this unit plan:

VIEWS

Lagoons, Community 804 , 2504, 4104, 5404, 5604



TYPE C (with shared powder room + balcony) VARIANT 3

TOTAL SALEABLE AREA SUITE = 791.26 SQ.FT. BALCONY = 234.76 SQ.FT.

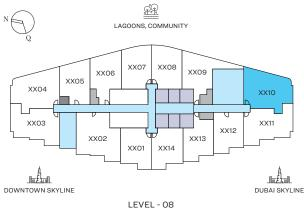
TOTAL = 1,026.02 SQ.FT.

XX10

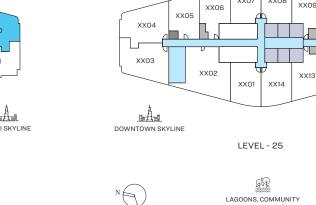
XX11

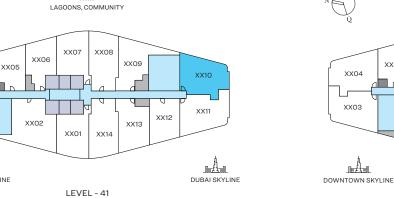
XX12

UNIT



<u>ç</u>q







<u>.</u>

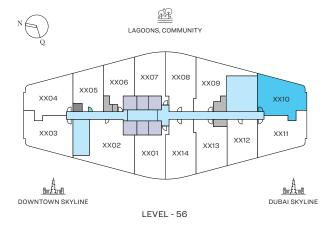
LAGOONS, COMMUNITY

XX08

ххоэ

XX07

LEVEL - 54



List of unit numbers with this unit plan:

VIEWS

XX04

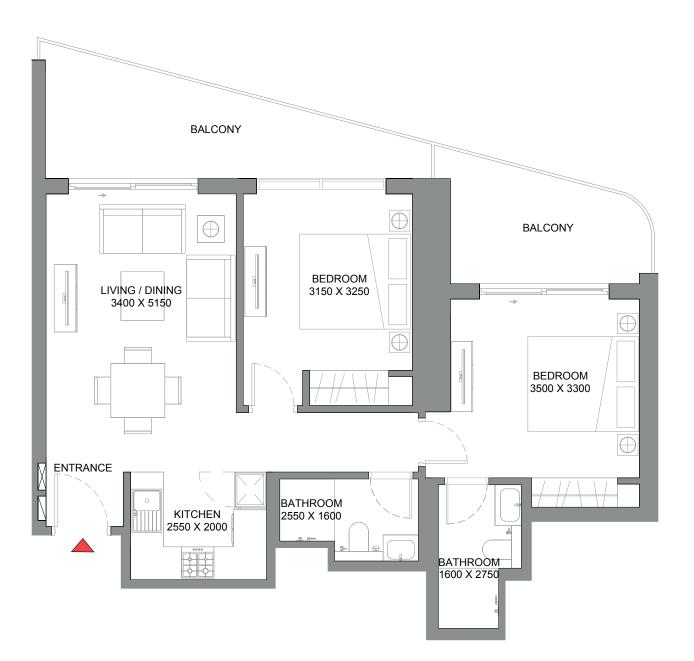
ххоз

DOWNTOWN SKYLINE

n 🗖 r

Lagoons, Community 810, 2510, 4110, 5410, 5610

TYPE C (with shared powder room + balcony) VARIANT 3



List of unit numbers with this unit plan:

VIEWS

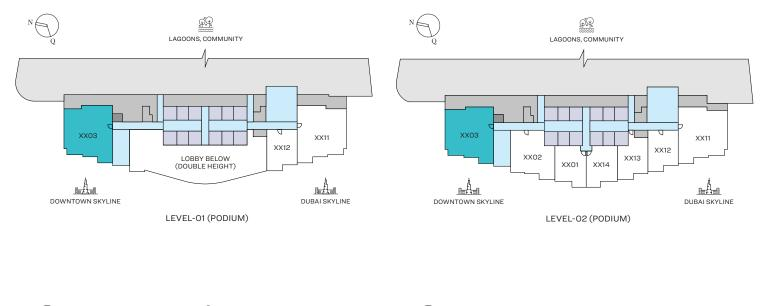
Lagoons, Community 810, 2510, 4110, 5410, 5610

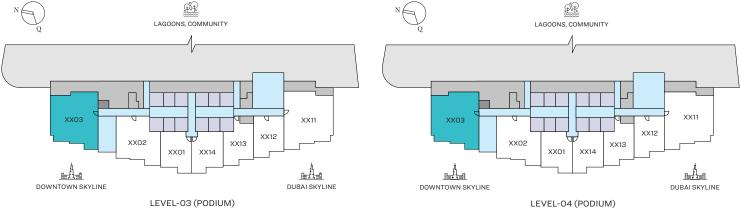


TYPE A (with study room and powder room + balcony)

TOTAL SALEABLE AREA SUITE = 1,305.45 SQ.FT. BALCONY = 120.23 SQ.FT. TOTAL = 1,425.68 SQ.FT.







List of unit numbers with this unit plan:

VIEWS

Park View 103, 203, 303, 403

TYPE A (with study room and powder room + balcony)

TOTAL SALEABLE AREA SUITE = 1,305.45 SQ.FT. BALCONY = 120.23 SQ.FT. TOTAL = 1,425.68 SQ.FT.



List of unit numbers with this unit plan:

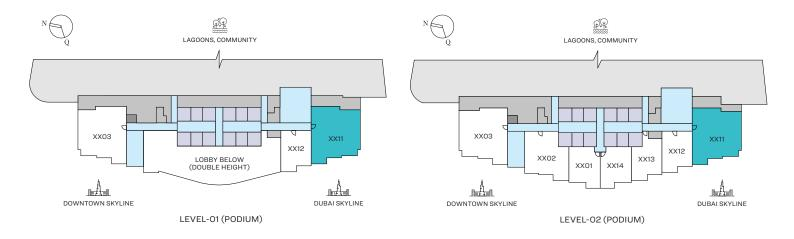
VIEWS

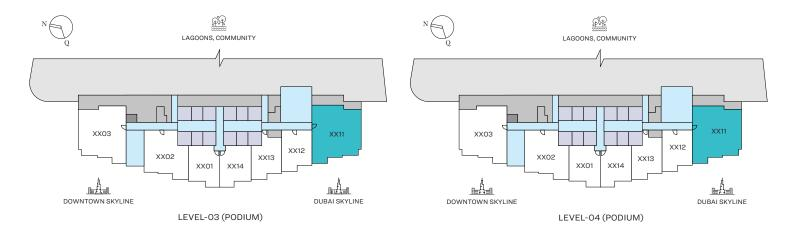
Park View 103, 203, 303, 403

TYPE A (with study room and powder room + balcony) VARIANT 1

TOTAL SALEABLE AREA SUITE = 1,340.32 SQ.FT. BALCONY = 121.09 SQ.FT. TOTAL = 1,461.41 SQ.FT.







List of unit numbers with this unit plan:

VIEWS

Park View 111, 211, 311, 411

TYPE A (with study room and powder room + balcony) VARIANT 1



List of unit numbers with this unit plan:

VIEWS

Park View 111, 211, 311, 411

