


sobha Siniya Island

The Sea lives in everyone of us

at Sobha Siniya Island



MARINA RESIDENCES


The Sobha W

The Sobha way

Sobha Realty redefines the concept of luxury residential living with a repertoire of real estate projects across UAE.

Pioneering the 'Backward Integration' model in real estate, Sobha Realty employs in-house mastery to create a unique offering of fine living that extends beyond the customer's expectations.





Sultan Qaboos Grand Mosque

Backward Integration

The foremost backward integrated company known in the world with all the key competencies and in-house resources to deliver a project from conceptualization to completion ensuring:

Timely Delivery Unmatched Quality



WE NOTICE THE SMALLEST DETAILS.

So you wont have to

Art of the detail

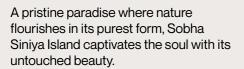
А	R	Т	0	F	т	Н	Е	D	Е	т	А	- E	L
R	Т	0	F	Т	Н	Е	D	Е	Т	А	- I	L	А
т	0	F	Т	Н	Е	D	Е	Т	А	I.	L	А	R
0	F	т	Н	Е	D	Е	Т	А	- I	L	А	R	т
F	Т	Н	Е	D	Е	Т	А	- I	L	А	R	Т	0
т	н	Е	D	Е	т	А	- I	L	А	R	т	0	F
н	Е	D	Е	т	А	- I	L	А	R	т	0	F	т
Е	D	Е	Т	А	- I	L	А	R	Т	0	F	Т	Н
D	Е	Т	А	T	L	А	R	т	0	F	Т	н	Е
Е	Т	А	I	L	А	R	Т	0	F	Т	н	Е	D
Т	А	T	L	А	R	Т	0	F	Т	Н	Е	D	Е
А	T	L	А	R	т	0	F	Т	н	Е	D	Е	Т
I	L	А	R	т	0	F	т	н	Е	D	Е	Т	А
L	А	R	Т	0	F	т	Н	Е	D	Е	т	А	I
А	R	т	0	F	т	Н	Е	D	Е	т	А	Т	L
Е	т	А	I	L	А	R	Т	0	F	т	Н	Е	D
т	А	I	L	А	R	т	0	F	т	Н	Е	D	Е
А	I	L	А	R	т	0	F	т	Н	Е	D	Е	Т
I	L	А	R	т	0	F	Т	Н	Е	D	Е	Т	А

At Sobha, we don't exceed international building standards, we define them.

SOBHA REALTY




UNTOUCHED. UNDISCOVERED. UNRIVALLED.



A timeless sanctuary, Sobha Siniya Island invites adventurers to explore its undiscovered hidden treasures.

Each vista offers unrivalled serenity and natural majesty, where the true allure lies in its untamed charm.







Each day unfolds like a symphony, with the soothing sound of waves and the gentle rustling of leaves providing a sensory escape from the hustle and bustle of city life.

Discover the captivating allure of secluded beaches and serene sunsets, where the gentle lull of the waves soothes your soul and rejuvenates your spirit.



16 SOBHA SINIYA ISLAND

LOCATION

EMBRACE YOUR NATURAL HAVEN

Sobha Siniya Island stands as one of UAE's precious natural gems waiting to be explored. The island seamlessly blends the tranquil sounds and serene views of the Arabian Gulf providing a constant reminder of nature's untouched beauty.





LOCATION

A WHOLE NEW WORLD

Sobha Siniya Island boasts diverse habitats ranging from pristine white sand beaches to lush mangroves decorated by a rich tapestry of unique wildlife including gazelles, oryx, flamingos and rare turtles.

Here, you savour a life of peaceful seclusion while remaining effortlessly connected to the exhilarating energy of UAE's city.







Downtown UAQ | Sobha Realty, meanwhile, brings a fresh pulse to the city - designed as a vibrant destination for a futuristic coastal downtown living, working, and gathering. Start the day with a seaside run, then pivot effortlessly to downtown meetings. A short stroll takes you from high-end boutiques to beachfront restaurants, from cultural venues to quiet beach trails. A place where contrasts don't compete - they connect. Where energy and ease live side by side, offering a way of life that's dynamic, balanced, and endlessly rewarding.

Together, these developments represent more than just communities - they signal the evolution of Umm Al Quwain into a dynamic coastal destination.



SOBHA REALTY










UMM AL QUWAIN



Sobha Siniya Island

minutes from Al Marjan



50 minutes from Dubai

DOWNTOWN UMM AL QUWAIN









EASY TO REACH, IMPOSSIBLE TO FORGET

Imagine a serene island seamlessly connected to the bustling city by a magnificent 1.7 km bridge. This not only enhances accessibility for residents but also invites visitors to experience the island's enchanting beauty with ease.

The bridge offers a smooth, scenic route, allowing you to transition effortlessly from the urban landscape to a tranquil paradise. Whether you're commuting for work or planning a leisurely getaway, this bridge ensures a convenient and picturesque journey, making the island an ideal destination for relaxation and adventure alike.



CONNECTIVITY

YOUR JOURNEY TO TRANQUILLITY

Enjoy seamless connectivity, with major hubs just a short drive away.

The ease of access opens a world of possibilities, from spontaneous weekend escapes to frequent visits, ensuring that the island's pristine beaches and serene atmosphere are always within reach.

Reach

Marjan Island in just 10 minutes

Sharjah in 30 minutes

Dubai in 50 minutes.



COMMUNITY


YOUR NATURAL SANCTUM


Sobha Siniya Island calls to those with a discerning taste for serenity and adventure alike. Here, lush mangroves merge seamlessly with pristine beaches, creating a sanctuary where wildlife flourishes and water activities abound.

Luxurious resorts offer a tranquil retreat, while a shopping mall offers a multitude of retail and dining experiences.

For those seeking a more elevated experience, a helipad adds a touch of convenience while an exclusive yacht club caters to maritime enthusiasts. The expansive parks and gardens provide peaceful settings for relaxation and leisure.

Together, these features create a dynamic environment for all to enjoy.





Exp me enr Sol lux

COMMUNITY

YOUR SLICE OF PARADISE

Experience a vibrant community where luxury meets leisure, offering a unique lifestyle enriched by a sense of belonging.

Sobha Siniya Island offers a harmonious blend of luxury and nature, featuring Marina residences, exquisite villas, waterfront mansions, and resorts, all set amidst picturesque landscapes.

COMMUNITY

GOLF COURSE

UNMATCHED ISLAND GOLFING

Embark on a journey of shared dreams, where friends come together on the lush expanse of an opulent golf course to strengthen bonds and create cherished memories.

Each step taken on soft blades of the lush -18hole golf course with immaculate greens where each swing is set against a backdrop of crystal-clear waters of the island turning every game into a celebration of friendship and shared experiences.



MARINA LIFE

gentle sea breeze whispers through your hair, carrying with it the tantalizing aroma of freshly baked delicacies from a nearby café.

the Siniya Joland

LIFE BY THE SEA

As the golden hues of the setting sun dance across the shimmering marina waters, you find yourself immersed in a moment of sheer bliss.



MARINA LIFE





MOMENTS OF SHARED LAUGHTER

Around you, laughter fills the air as clinking glasses toast to friendship. Over a sumptuous meal, shared stories and stolen glances create an atmosphere of warmth and connection with your loved ones.




MARINA LIFE

A CELEBRATION OF LIFE

Beyond, luxurious yachts glide effortlessly across the glistening waves, painting a picture of elegance and adventure. Every moment feels like a celebration of life, where nature's beauty and life's finest pleasures intertwine seamlessly.





INTRODUCING



Welcome to Marina Residences at Sobha Siniya Island, a destination designed for those who dream of an extraordinary coastal lifestyle.

Surrounded by glistening lights of the bustling waterfront promenade overlooking the endless Arabian Sea, every moment becomes a cherished memory and every day, a story of a lifetime.





YOUR SEASIDE SERENITY

MARINA LIVING AT ITS FINEST

A bustling maritime haven where boat enthusiasts and coastal dwellers come together to embrace a lifestyle enriched by nautical adventures.

Along the waterfront promenade, an extravagant yacht club, Marina Residences Mall, a top-tier luxury hotel, charming cafes and fine dining restaurants truly invigorate every desire, creating a dynamic atmosphere.






AN EXCEPTIONAL LIFESTYLE

Discover a home where every moment feels uniquely yours.

Marina Residences isn't just a place to live; it's a lifestyle statement, an ode to refinement, and your gateway to an exceptional way of life.






MOTORIZED SEAWATER BODY

FLOWING LUXURY -THE MOTORIZED SEAWATER MARINA

The Marina's motorized seawater body that weaves through the community offer a unique charm, creating a haven for maritime enthusiasts.

MOTORIZED SEAWATER BODY





YOUR GATEWAY TO AQUATIC ADVENTURES

Watch yachts gracefully cruise through the open waters, connecting seamlessly to the sea beyond. It's not just a visual delight but a gateway to endless aquatic adventures.

Whether you're an avid sailor or simply love the serenity of water, the motorized seawater body adds a unique dimension to your living experience. It's a constant reminder of the freedom, luxury, and excitement that define life on Sobha Siniya Island.



QUINTESSENTIAL LIVING

YOUR QUINTESSENTIAL LIFESTYLE AWAITS

The life you've been waiting for—a seamless blend of the sea's endless allure and the luxury of sophisticated living.

A vibrant marina buzzing with life, where every sunrise inspires, and every sunset soothes the soul. It's more than a destination; it's a way of life that captures the essence of serenity and style.



Pause to enjoy a perfectly brewed coffee or a decadent dessert at the promenade while you watch yachts sail by on the glittering and glimmering waters.

ENRICHED LIVING - THE ELEVATED LIFESTYLE YOU DESERVE

At Maria Residences, life isn't just lived - it's celebrated, every day.

Begin your day with breathtaking open sea views and step out to explore a vibrant community brimming with exceptional entertainment options.



ENRICHED LIFESTYLE

A JOURNEY OF DISCOVERY

Life here is more than just living; it's an elevated journey of discovery and fulfilment, creating memories as timeless as Marina Residences itself.

YACHT CLUB WITH BOAT MOORING

YOUR MARITIME HAVEN -YACHT CLUB OF DREAMS

At Marina Residences, your passion for the sea finds its perfect home.

At the heart of this community lies the yacht club, a sanctuary for ocean lovers, offering seamless access to the azure waters of the open sea.



YACHT CLUB WITH BOAT MOORING

WHERE THE SHIMMERING HORIZON STRETCHES ENDLESSLY

Dock your private yacht at the pier after a thrilling day on the azure waters of the Arabian Sea. With advanced mooring facilities, your yacht is always ready for the next voyage.





For those who prefer a leisurely pace, the motorized water body weaves through the island, offering picturesque canals for perfect sunsets.


At Marina Residences, the horizon is not just a view but an invitation to explore the world beyond.

Brimming Promenade

A STROLL THROUGH DELIGHT -VIBRANT WATERFRONT PROMENADE

Picture yourself strolling along the vibrant promenade, where every step is a feast for the senses. The salty sea breeze carries the warm, inviting scent of freshly baked bread, drawing you toward charming cafés and elegant restaurants.

Whether you're savouring a cozy breakfast or indulging in a luxurious dinner, each table offers a front-row view of the shimmering water alive with charm.




Brimming Promenade

THE HEARTBEAT OF THE PROMENADE

Each corner of the promenade pulses with life, offering the perfect setting to celebrate your milestones with loved ones or enjoy quiet moments of reflection by the sea.

As laughter and music fill the air, enjoy gourmet dishes and sip on exquisite cocktails as the marina's electric charm creates an unforgettable backdrop for your celebrations.






WITH EACH STEP, A VIEW MORE MESMERIZING

As you wander, let the aromas and vibrant atmosphere remind you of life's simplest and sweetest pleasures.

Whether day or night, the Marina Residences promenade ensures an ever-changing tapestry of experiences, inviting you to indulge your senses in this lively waterfront destination.



VIBRANT NIGHTLIFE

GLAMOROUS NIGHTS TO REMEMBER


When the sun sets, Marina Residences at Sobha Siniya Island comes alive with nightlife at the brimming promenade that rivals the best global destinations.

Discover glamorous restaurants with panoramic marina views, lively music that keeps you dancing, and a yacht club that exudes elegance.

SHOPPING MALL


RETAIL THERAPY REDEFINED -A SHOPPING HAVEN

Whether it's a girl's day out racking through exclusive fashion collections to find your perfect outfit or indulging in gourmet delicacies with your friends, every visit to the Marina Residences mall is an experience that transcends the ordinary.









LUXURY HOTEL

A WARM WELCOME FOR YOUR FAMILY AND FRIENDS

Let the warm and thoughtful touches make every stay a cherished experience, where time spent together becomes a lasting treasure.

Perfect for staycations or entertaining visitors, the luxury hotel at Marina Residences brings together the best of leisure and luxury, ensuring an experience that leaves a lasting impression on every guest.



LIFE FINDS ITS PERFECT FLOW

INTRODUCING



At Canalside Marina Residences, every day is shaped by the free flow of water and the ease of seamless connections. Set along the canal that leads to the Arabian Sea, this cluster offers a sense of openness and possibility. Just steps from the footbridge, you're effortlessly linked to the rest of the community, while expansive views of the yacht club bring the marina's energy and elegance into daily life. Whether you're enjoying a quiet morning by the water or setting out for a walk across the promenade, Canalside Marina Residences invites you to live with ease, clarity, and a natural sense of connection.



A PLACE TO FEEL ALIVE

Wander along the promenade where street cafés buzz with warmth, and every turn brings a new delight. Just steps away, the yacht club calls for spontaneous sails, while a luxury mall and hotel promise indulgence at a moment's notice. Every detail is designed to stir the senses.



SERENITY AT HOME

AN EMBRACE YOU LONG FOR

As the call of flamingos echoes softly in the distance, peaceful mornings take on a renewed sense of joy. With every turn of the page in your favourite book, the open sea unfolds before you, its gentle waves setting the perfect rhythm to your day.

This is more than just a moment - it's a sense of belonging, where the beauty of the sea and the calm of your surroundings create a comforting embrace. Rediscover the simple pleasure of a home that feels uniquely and truly yours.



AMENITIES PODIUM

retreat.

Whether you seek adventure in the water, relaxation on the sand, or simply a quiet moment to connect with yourself, Marina Residences at Sobha Siniya Island promises a perfect

AMENITIES PODIUM



Picture yourself standing on a sunlit podium, the salty sea breeze playfully flowing through your hair while flamingos glide gracefully across the sky, their pink hues painting a breathtaking scene against the shimmering waters.

This is no ordinary setting—it's a place where the extraordinary becomes part of your everyday.





As you explore the dedicated podiums at Marina Residences, a world of possibilities unfolds before you. Dive into the crystal-clear infinity pools that seem to blend seamlessly with the horizon or find your rhythm at the stateof-the-art fitness centres overlooking the marina. Cozy lounges invite you to relax and reconnect, while vibrant outdoor play areas offer boundless joy for your toddlers.

AMENITIES PODIUM

AMENITY-RICH PODIUMS

With the sea as your constant companion, every moment feels like a story waiting to be written - one filled with serenity, energy, and the endless charm of life by the water.

LUSH PARKS & LANDSCAPED GARDENS

NATURE'S EMBRACE – LUSH GREENERY TO SOOTHE YOUR SOUL

Walk through pathways framed by colourful blooms while every little giggle and tiny eager steps of your toddlers bring you endless joy. Watch these precious moments unfold while you reconnect with nature in the lush parks and beautifully landscaped gardens.

The lush green spaces are more than just a visual treat; they're a sanctuary that nurtures your well-being.



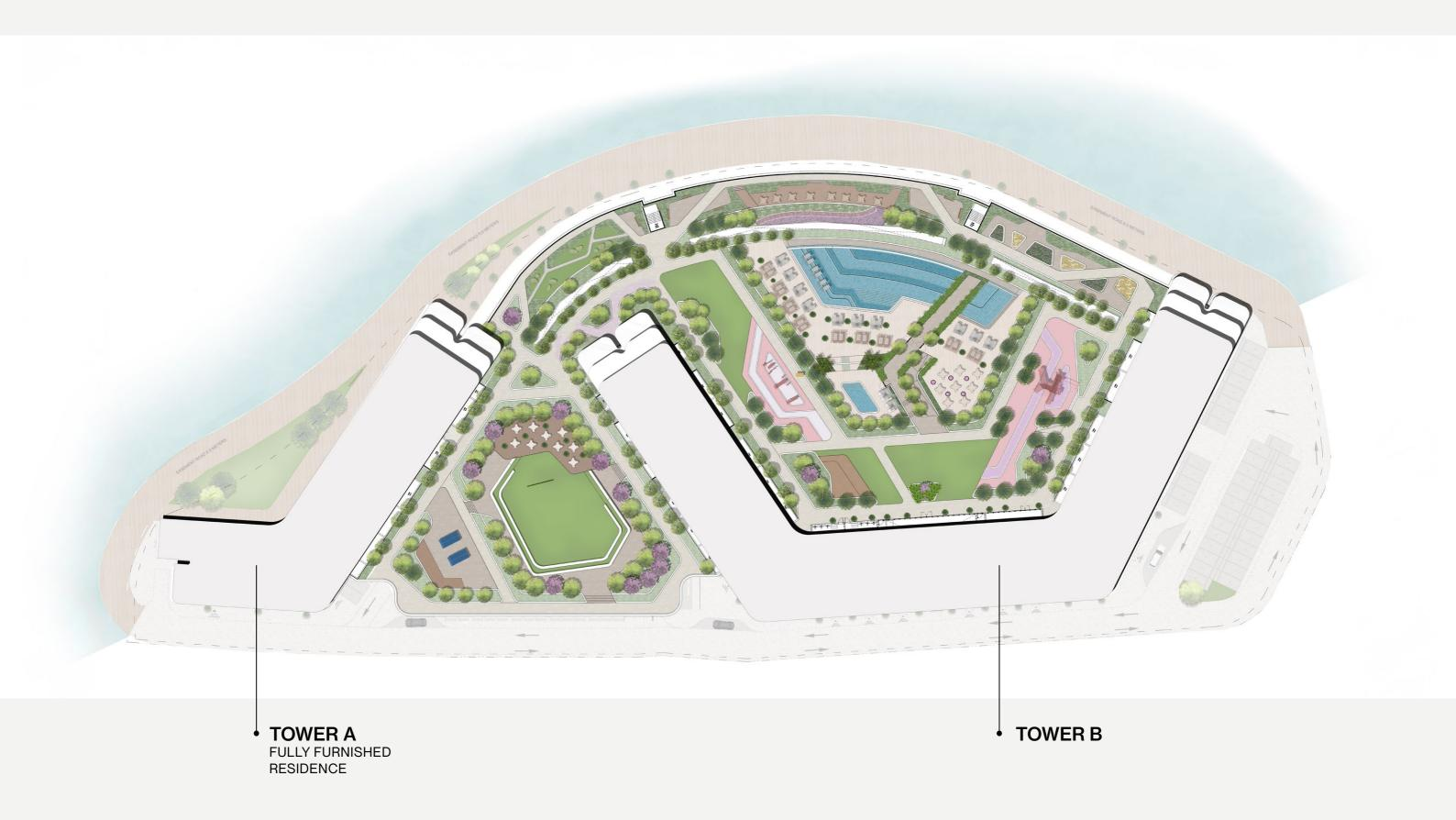
LOCATION ON MASTER PLAN

THE REAL PROPERTY AND A DESCRIPTION OF A

84 SOBHA SINIYA ISLAND







SITE PLAN

YOUR FULLY FURNISHED RETREAT AWAITS



Experience effortless luxury at Tower A - Marina Residences. Each unit is fully furnished, with every detail meticulously crafted for immediate comfort and style. Simply pack your bags and start enjoying a life of sophistication and ease from day one.





EFFORTLESS PROPERTY MANAGEMENT



STAY CONFIDENT

For the first time, Marina Residences at Sobha Siniya Island proudly offers post-handover property management services, designed to simplify your life and secure your investment with Stay by Latinem.

At Stay by Latinem, property management is effortless, allowing you to maximize your investment returns without lifting a finger. From the moment you decide to list your property, every aspect of the process is handled, ensuring a smooth and profitable experience.

92 SOBHA SINIYA ISLAND

STAY BY LATINEM



LEAVE THE DETAILS TO US

A comprehensive property management solution that takes care of everything, from onboarding to day-to-day operations.

TYPES OF SERVICES WE PROVIDE TO HOMEOWNERS

- Owner dashboard and app
- Professional photography of apartment
- Payment of tourism tax
- Monthly reports
- Daily pricing
- Applicable authority registration
- Housekeeping & upkeep
- Organizing maintenance
- Client relationship manager
- Guest vetting

TYPES OF SERVICES WE PROVIDE TO GUESTS

- World class community stay
- Luxury linens and towels
- Premium amenities
- Quick communication
- Personalized Check-in/Check-Out

Stay by Latinem, commits on delivering exceptional service to both property owners and guests, ensuring that every stay is a memorable one.

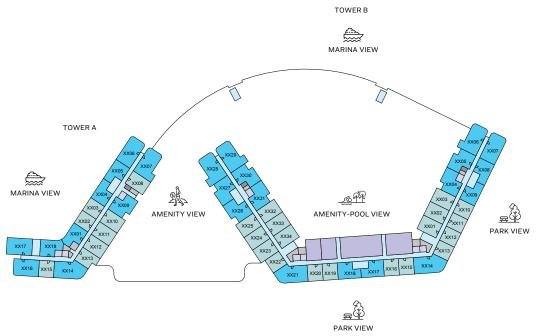
FLOOR AND UNIT PLANS CANALSIDE

MARINA-RESIDENCES

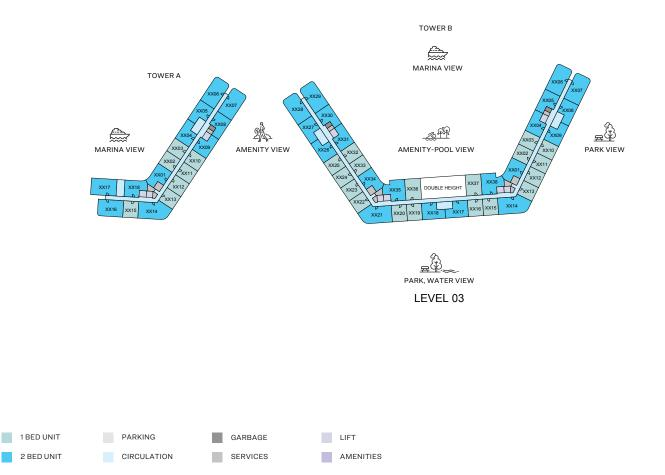
ACD: DECEMBER 2029

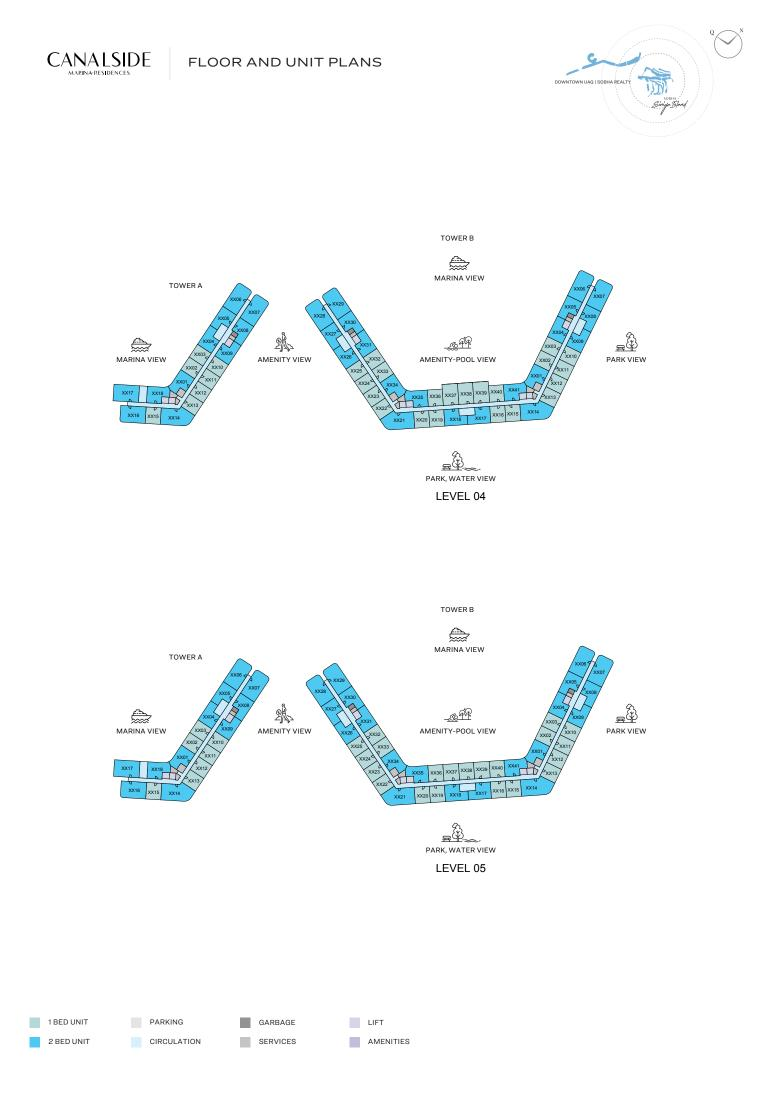






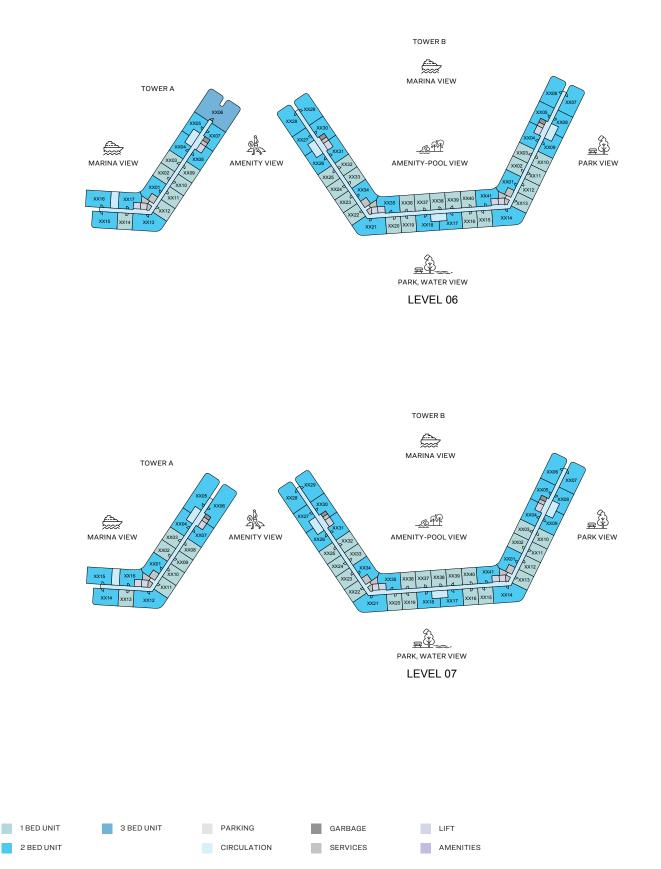
LEVEL 02





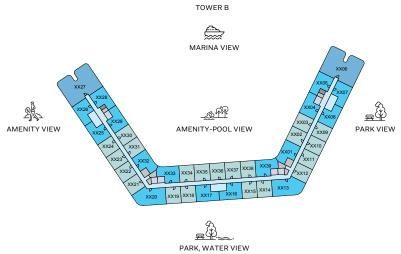




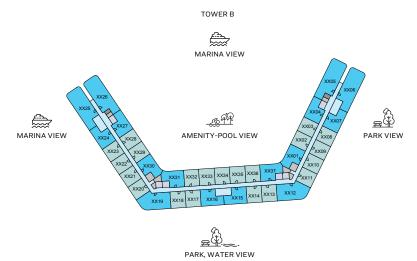








LEVEL 08

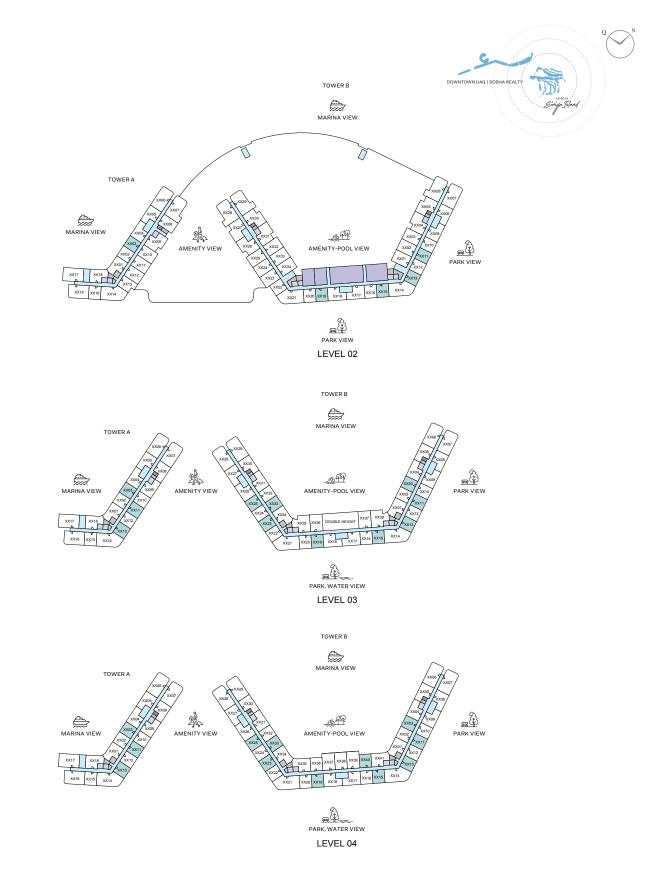


LEVEL 09



1 BED | TYPE A

UNIT







(with powder room + balcony)

TOTAL SALEABLE AREA SUITE RANGE = 462.74 - 466.51 SQ.FT. BALCONY RANGE = 46.82 - 47.79 SQ.FT. TOTAL RANGE = 509.56 - 514.30 SQ.FT.

List of unit numbers with this unit plan:

VIEWS

Amenity, Park, Water View A-311, A-313, B-323, A-411, A-413, B-423, A-511, A-513, B-523, A-610, A-612, B-623, A-709, A-711, B-723, B-822

Amenity, Park, Water, Marina View B-921

Amenity, Pool View B-303, B-333, B-440, B-537, B-538, B-540, B-637, B-638, B-640

Amenity, Pool, Marina View B-403, B-433, B-503, B-533, B-603, B-633, B-703, B-733, B-737, B-738, B-740, B-803, B-831, B-835, B-836, B-838, B-903, B-929, B-933, B-934, B-936 Amenity, Water View B-325, B-425, B-525, B-625, B-725, B-824

Amenity, Water, Marina View B-923

Marina View A-203, A-303, A-403, A-503, A-603, A-703

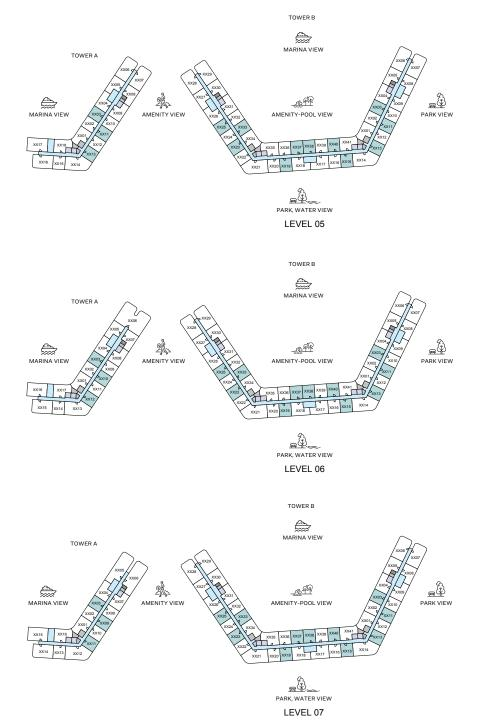
Park View B-211, B-213, B-215, B-219

Park, Water View

Park, water View B-311, B-313, B-315, B-319, B-411, B-413, B-415, B-419, B-511, B-513, B-515, B-519, B-611, B-613, B-615, B-619, B-711, B-713, B-715, B-719, B-810, B-812, B-814, B-818, B-909, B-911, B-913, B-917

UNIT







TYPE A

(with powder room + balcony)

TOTAL SALEABLE AREA SUITE RANGE = 462.74 - 466.51 SQ.FT. BALCONY RANGE = 46.82 - 47.79 SQ.FT. TOTAL RANGE = 509.56 - 514.30 SQ.FT.

List of unit numbers with this unit plan:

VIEWS

Amenity, Park, Water View A-311, A-313, B-323, A-411, A-413, B-423, A-511, A-513, B-523, A-610, A-612, B-623, A-709, A-711, B-723, B-822

Amenity, Park, Water, Marina View B-921

Amenity, Pool View B-303, B-333, B-440, B-537, B-538, B-540, B-637, B-638, B-640

Amenity, Pool, Marina View B-403, B-433, B-503, B-533, B-603, B-633, B-703, B-733, B-737, B-738, B-740, B-803, B-831, B-835, B-836, B-838, B-903, B-929, B-933, B-934, B-936 Amenity, Water View B-325, B-425, B-525, B-625, B-725, B-824

Amenity, Water, Marina View B-923

Marina View A-203, A-303, A-403, A-503, A-603, A-703

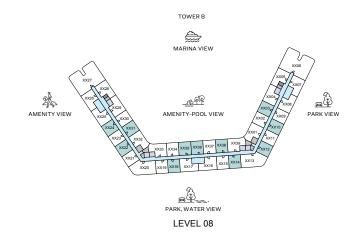
Park View B-211, B-213, B-215, B-219

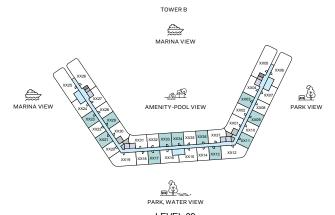
Park, Water View

Park, water View B-311, B-313, B-315, B-319, B-411, B-413, B-415, B-419, B-511, B-513, B-515, B-519, B-611, B-613, B-615, B-619, B-711, B-713, B-715, B-719, B-810, B-812, B-814, B-818, B-909, B-911, B-913, B-917

UNIT







LEVEL 09





(with powder room + balcony)

TOTAL SALEABLE AREA SUITE RANGE = 462.74 - 466.51 SQ.FT. BALCONY RANGE = 46.82 - 47.79 SQ.FT. TOTAL RANGE = 509.56 - 514.30 SQ.FT. List of unit numbers with this unit plan:

VIEWS

Amenity, Park, Water View A-311, A-313, B-323, A-411, A-413, B-423, A-511, A-513, B-523, A-610, A-612, B-623, A-709, A-711, B-723, B-822

Amenity, Park, Water, Marina View B-921

Amenity, Pool View B-303, B-333, B-440, B-537, B-538, B-540, B-637, B-638, B-640

Amenity, Pool, Marina View B-403, B-433, B-503, B-533, B-603, B-633, B-703, B-733, B-737, B-738, B-740, B-803, B-831, B-835, B-836, B-838, B-903, B-929, B-933, B-934, B-936

Amenity, Water View B-325, B-425, B-525, B-625, B-725, B-824

Amenity, Water, Marina View B-923

Marina View A-203, A-303, A-403, A-503, A-603, A-703

Park View B-211, B-213, B-215, B-219

Park, Water View Park, water View B-311, B-313, B-315, B-319, B-411, B-413, B-415, B-419, B-511, B-513, B-515, B-519, B-611, B-613, B-615, B-619, B-711, B-713, B-715, B-719, B-810, B-812, B-814, B-818, B-909, B-911, B-913, B-917







TOTAL SALEABLE AREA SUITE RANGE = 462.74 - 466.51 SQ.FT. BALCONY RANGE = 46.82 - 47.79 SQ.FT. TOTAL RANGE = 509.56 - 514.30 SQ.FT.

List of unit numbers with this unit plan:

VIEWS

Amenity, Park, Water View A-311, A-313, B-323, A-411, A-413, B-423, A-511, A-513, B-523, A-610, A-612, B-623, A-709, A-711, B-723, B-822

Amenity, Park, Water, Marina View B-921

Amenity, Pool View B-303, B-333, B-440, B-537, B-538, B-540, B-637, B-638, B-640

Amenity, Pool, Marina View B-403, B-433, B-503, B-533, B-603, B-633, B-703, B-733, B-737, B-738, B-740, B-803, B-831, B-835, B-836, B-838, B-903, B-929, B-933, B-934, B-936 Amenity, Water View B-325, B-425, B-525, B-625, B-725, B-824

Amenity, Water, Marina View B-923

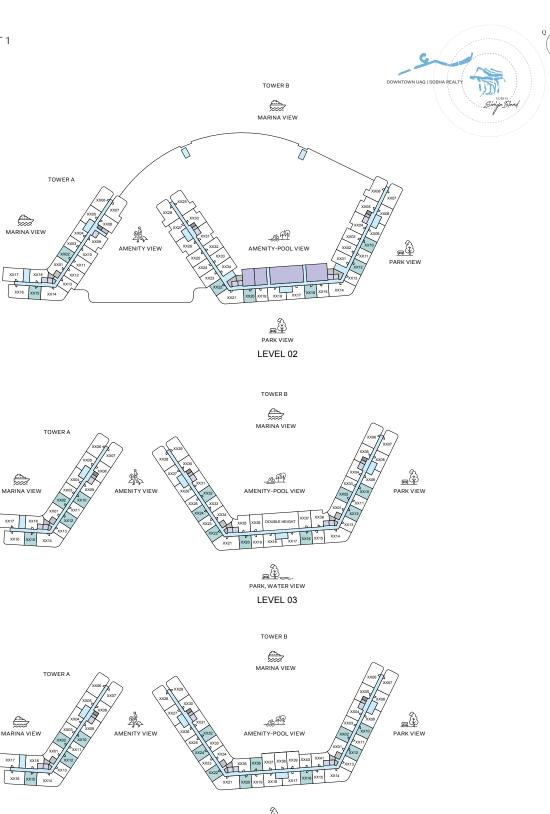
Marina View A-203, A-303, A-403, A-503, A-603, A-703

Park View B-211, B-213, B-215, B-219

Park, Water View

Park, water View B-311, B-313, B-315, B-319, B-411, B-413, B-415, B-419, B-511, B-513, B-515, B-519, B-611, B-613, B-615, B-619, B-711, B-713, B-715, B-719, B-810, B-812, B-814, B-818, B-909, B-911, B-913, B-917

UNIT



PARK, WATER VIEW



BEDROOM

APARTMENT

TOTAL SALEABLE AREA SUITE RANGE = 462.31 - 466.51 SQ.FT. BALCONY RANGE = 46.82 - 47.79 SQ.FT. TOTAL RANGE = 509.13 - 514.30 SQ.FT. List of unit numbers with this unit plan:

VIEWS

Amenity, Park, Water View A-312, B-322, B-324, A-412, B-422, B-424, A-512, B-522, B-524, A-611, B-622, B-624, A-710, B-722, B-724, B-821, B-823

Amenity, Park, Water, Marina View B-920, B-922

Amenity, Pool View B-302, B-332, B-436, B-536, B-539, B-636, B-639

Amenity, Pool, Marina View B-402, B-432, B-502, B-532, B-602, B-632, B-702, B-736, B-736, B-739, B-802, B-830, B-834, B-837, B-902, B-928, B-932, B-935 Amenity, Water View A-310, A-410, A-510, A-609, A-708

Marina View A-202, A-302, A-402, A-502, A-602, A-702

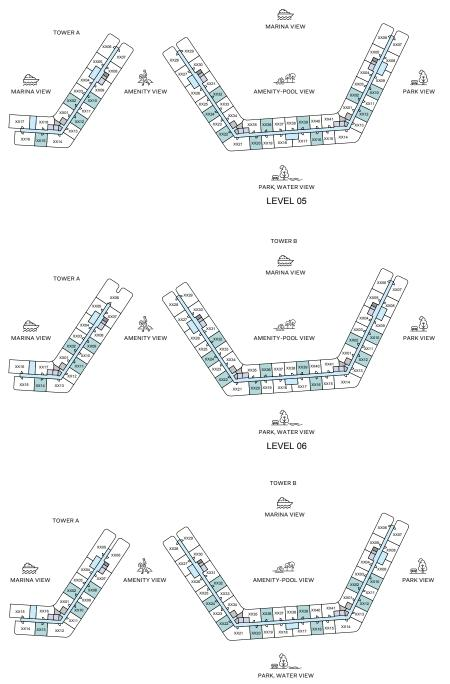
Park View A-215, B-210, B-212, B-216, B-220, B-222

Park, Water View A-315, B-310, B-312, B-316, B-320, A-415, B-410, B-412, B-416, B-420, A-515, B-510, B-512, B-516, B-520, A-614, B-610, B-612, B-616, B-620, A-713, B-710, B-712, B-716, B-720, B-809, B-811, B-815, B-819, B-908, B-910, B-914, B-918

Disclaimer: 1. All dimensions are in metric, measured to wall finishes. 2. All materials, dimensions & drawings are approximate. 3. Information is subject to change without notice, at developer's absolute discretion. 4. Actual area may vary from the stated area. 5. Drawing are approximate. 3. Information is subject to change without notice, at developer's absolute discretion. 4. Actual area may vary from the stated area. 5. Drawing are approximate. 3. Information is subject to change without notice, at developer's absolute discretion. 4. Actual area may vary from the stated area. 5. Drawing are approximate. 3. Information is subject to change without notice, at developer's absolute discretion. 4. Actual area may vary from the stated area. 5. Drawing are approximate. 3. All mages used are for illustrative purpose only and do not represent the actual size, features, specifications, fittings and furnishings. 7. The developer reserves the right to make revisions/ alterations, at its absolute discretion, without any liability whatsoever


UNIT





TOWER B

LEVEL 07



TYPE A VARIANT 1 (with powder room + balcony)

TOTAL SALEABLE AREA

SUITE RANGE = 462.31 - 466.51 SQ.FT. BALCONY RANGE = 46.82 - 47.79 SQ.FT. TOTAL RANGE = 509.13 - 514.30 SQ.FT. List of unit numbers with this unit plan:

VIEWS

Amenity, Park, Water View A-312, B-322, B-324, A-412, B-422, B-424, A-512, B-522, B-524, A-611, B-622, B-624, A-710, B-722, B-724, B-821, B-823

Amenity, Park, Water, Marina View B-920, B-922

Amenity, Pool View B-302, B-332, B-436, B-536, B-539, B-636, B-639

Amenity, Pool, Marina View B-402, B-432, B-502, B-532, B-602, B-632, B-702, B-736, B-736, B-739, B-802, B-830, B-834, B-837, B-902, B-928, B-932, B-935 Amenity, Water View A-310, A-410, A-510, A-609, A-708

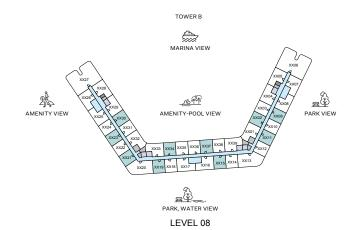
Marina View A-202, A-302, A-402, A-502, A-602, A-702

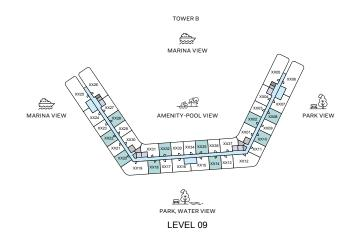
Park View A-215, B-210, B-212, B-216, B-220, B-222

Park, Water View A-315, B-310, B-312, B-316, B-320, A-415, B-410, B-412, B-416, B-420, A-515, B-510, B-512, B-516, B-520, A-614, B-610, B-612, B-616, B-620, A-713, B-710, B-712, B-716, B-720, B-809, B-811, B-815, B-819, B-908, B-910, B-914, B-918

UNIT









TYPE A VARIANT 1

(with powder room + balcony)

TOTAL SALEABLE AREA SUITE RANGE = 462.31 - 466.51 SQ.FT. BALCONY RANGE = 46.82 - 47.79 SQ.FT. TOTAL RANGE = 509.13 - 514.30 SQ.FT. List of unit numbers with this unit plan:

VIEWS

Amenity, Park, Water View A-312, B-322, B-324, A-412, B-422, B-424, A-512, B-522, B-524, A-611, B-622, B-624, A-710, B-722, B-724, B-821, B-823

Amenity, Park, Water, Marina View B-920, B-922

Amenity, Pool View B-302, B-332, B-436, B-536, B-539, B-636, B-639

Amenity, Pool, Marina View B-402, B-432, B-502, B-532, B-602, B-632, B-702, B-733, B-736, B-739, B-802, B-830, B-834, B-837, B-902, B-928, B-932, B-935 Amenity, Water View A-310, A-410, A-510, A-609, A-708

Marina View A-202, A-302, A-402, A-502, A-602, A-702

Park View A-215, B-210, B-212, B-216, B-220, B-222

Park, Water View A-315, B-310, B-312, B-316, B-320, A-415, B-410, B-412, B-416, B-420, A-515, B-510, B-512, B-516, B-520, A-614, B-610, B-612, B-616, B-620, A-713, B-710, B-712, B-716, B-720, B-809, B-811, B-815, B-819, B-908, B-910, B-914, B-918



BEDROOM

TYPE A VARIANT 1

(with powder room + balcony)

TOTAL SALEABLE AREA SUITE RANGE = 462.31 - 466.51 SQ.FT. BALCONY RANGE = 46.82 - 47.79 SQ.FT. TOTAL RANGE = 509.13 - 514.30 SQ.FT. List of unit numbers with this unit plan:

VIEWS

Amenity, Park, Water View A-312, B-322, B-324, A-412, B-422, B-424, A-512, B-522, B-524, A-611, B-622, B-624, A-710, B-722, B-724, B-821, B-823

Amenity, Park, Water, Marina View B-920, B-922

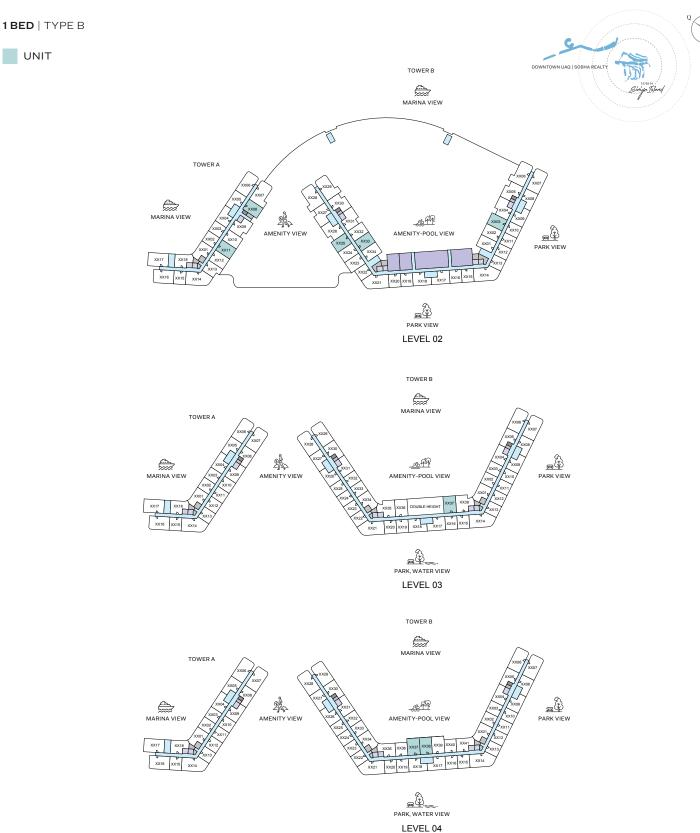
Amenity, Pool View B-302, B-332, B-436, B-536, B-539, B-636, B-639

Amenity, Pool, Marina View B-402, B-432, B-502, B-532, B-602, B-632, B-702, B-736, B-736, B-739, B-802, B-830, B-834, B-837, B-902, B-928, B-932, B-935 Amenity, Water View A-310, A-410, A-510, A-609, A-708

Marina View A-202, A-302, A-402, A-502, A-602, A-702

Park View A-215, B-210, B-212, B-216, B-220, B-222

Park, Water View A-315, B-310, B-312, B-316, B-320, A-415, B-410, B-412, B-416, B-420, A-515, B-510, B-512, B-516, B-520, A-614, B-610, B-612, B-616, B-620, A-713, B-710, B-712, B-716, B-720, B-809, B-811, B-815, B-819, B-908, B-910, B-914, B-918







TOTAL SALEABLE AREA

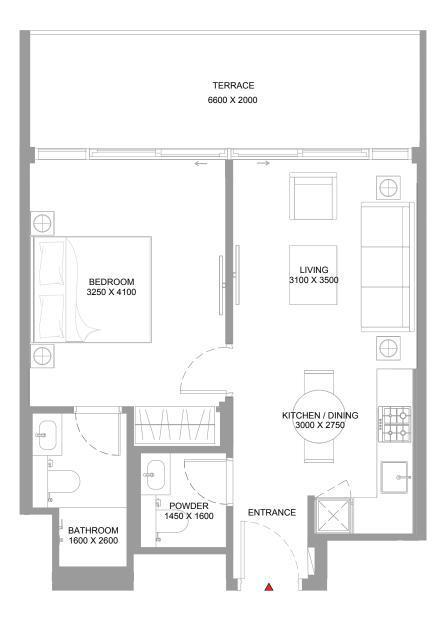
SUITE RANGE = 509.67 - 512.79 SQ.FT.

TERRACE RANGE = 149.08 - 151.34 SQ.FT. TOTAL RANGE = 658.97 - 662.41 SQ.FT.

List of unit numbers with this unit plan: VIEWS

Amenity A-208, A-211, B-225

Amenity, Pool View B-203, B-233, B-337, B-437, B-438







(with powder room + terrace)

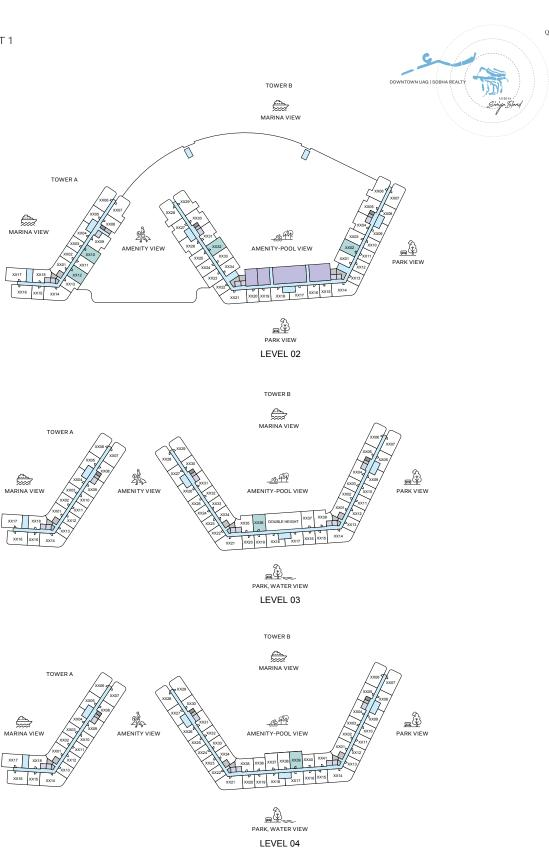
TOTAL SALEABLE AREA SUITE RANGE = 509.67 - 512.79 SQ.FT. TERRACE RANGE = 149.08 - 151.34 SQ.FT. TOTAL RANGE = 658.97 - 662.41 SQ.FT. List of unit numbers with this unit plan:

VIEWS

Amenity A-208, A-211, B-225

Amenity, Pool View B-203, B-233, B-337, B-437, B-438

UNIT





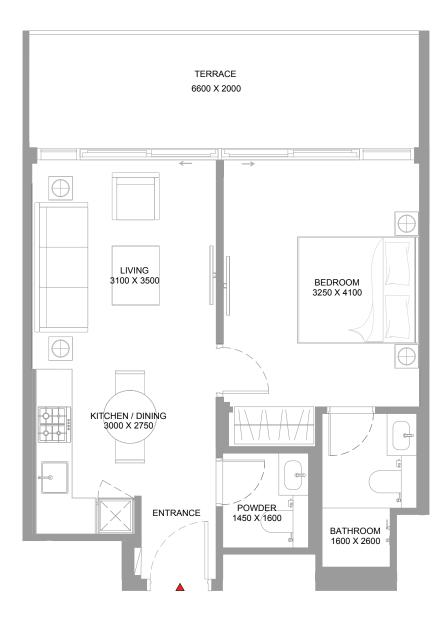
TYPE B VARIANT 1 (with powder room + terrace)

TOTAL SALEABLE AREA SUITE RANGE = 509.24 - 511.50 SQ.FT. TERRACE RANGE = 149.08 - 151.34 SQ.FT. TOTAL RANGE = 660.26 - 662.52 SQ.FT. List of unit numbers with this unit plan:

VIEWS

Amenity A-210, A-212

Amenity, Pool View B-202, B-232, B-336, B-439







TOTAL SALEABLE AREA SUITE RANGE = 509.24 - 511.50 SQ.FT. TERRACE RANGE = 149.08 - 151.34 SQ.FT. TOTAL RANGE = 660.26 - 662.52 SQ.FT. List of unit numbers with this unit plan:

VIEWS

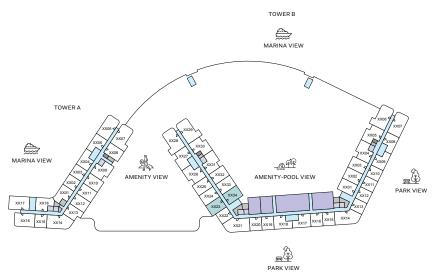
Amenity A-210, A-212

Amenity, Pool View B-202, B-232, B-336, B-439

1 BED | TYPE C

UNIT





LEVEL 02



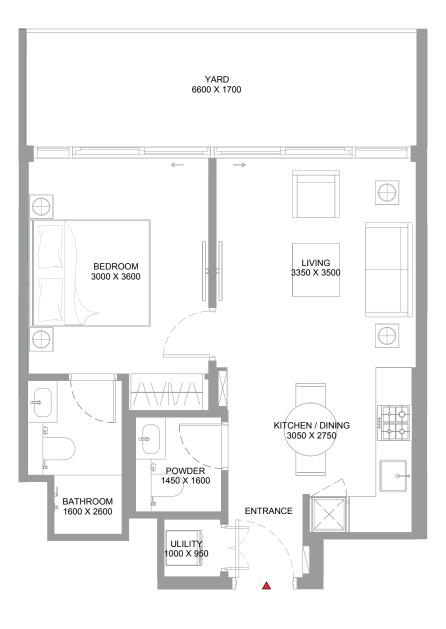


TOTAL SALEABLE AREA SUITE RANGE = 500.31 - 502.46 SQ.FT. YARD = 151.13 SQ.FT. TOTAL RANGE = 651.43 - 653.58 SQ.FT. List of unit numbers with this unit plan:

VIEWS

Amenity B-223

Amenity, Pool View B-234



BEDROOM APARTMENT



TOTAL SALEABLE AREA SUITE RANGE = 500.31 - 502.46 SQ.FT. YARD = 151.13 SQ.FT. TOTAL RANGE = 651.43 - 653.58 SQ.FT. List of unit numbers with this unit plan:

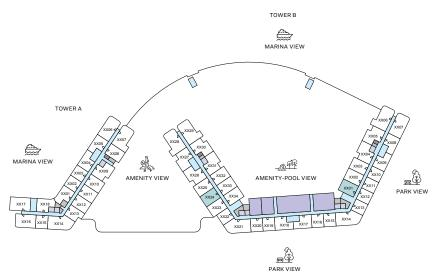
VIEWS

Amenity B-223

Amenity, Pool View B-234

UNIT





LEVEL 02



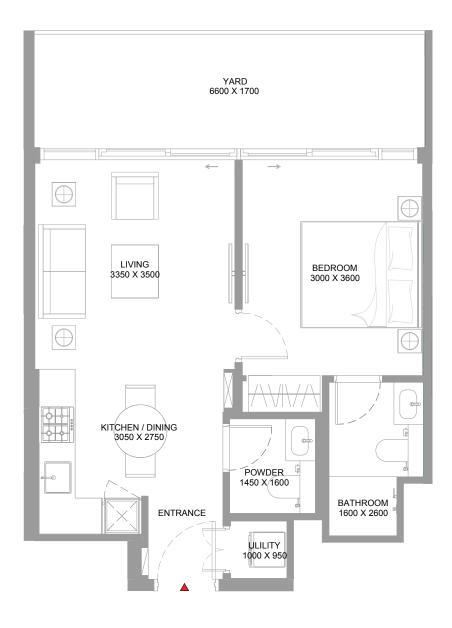
TYPE C VARIANT 1 (with powder room + yard)

TOTAL SALEABLE AREA SUITE RANGE = 500.09 - 500.95 SQ.FT. YARD RANGE = 150.59 - 151.13 SQ.FT. TOTAL RANGE = 650.68 - 652.08 SQ.FT. List of unit numbers with this unit plan:

VIEWS

Amenity B-224

Amenity, Pool View B-201







TOTAL SALEABLE AREA SUITE RANGE = 500.09 - 500.95 SQ.FT. YARD RANGE = 150.59 - 151.13 SQ.FT. TOTAL RANGE = 650.68 - 652.08 SQ.FT. List of unit numbers with this unit plan:

VIEWS

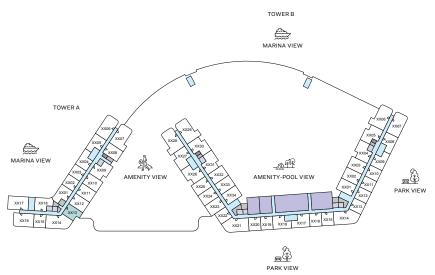
Amenity B-224

Amenity, Pool View B-201

1 BED | TYPE D

UNIT





LEVEL 02





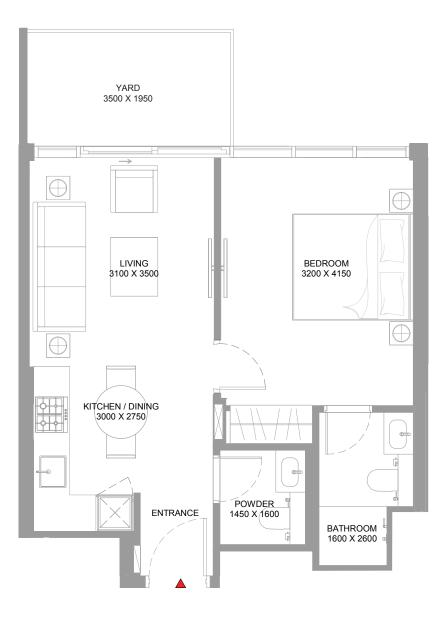
(with powder room + yard)

TOTAL SALEABLE AREA SUITE = 512.15 SQ.FT. YARD = 79.76 SQ.FT. TOTAL = 591.91 SQ.FT. List of unit numbers with this unit plan:

VIEWS

Amenity A-213

UNIT



BEDROOM



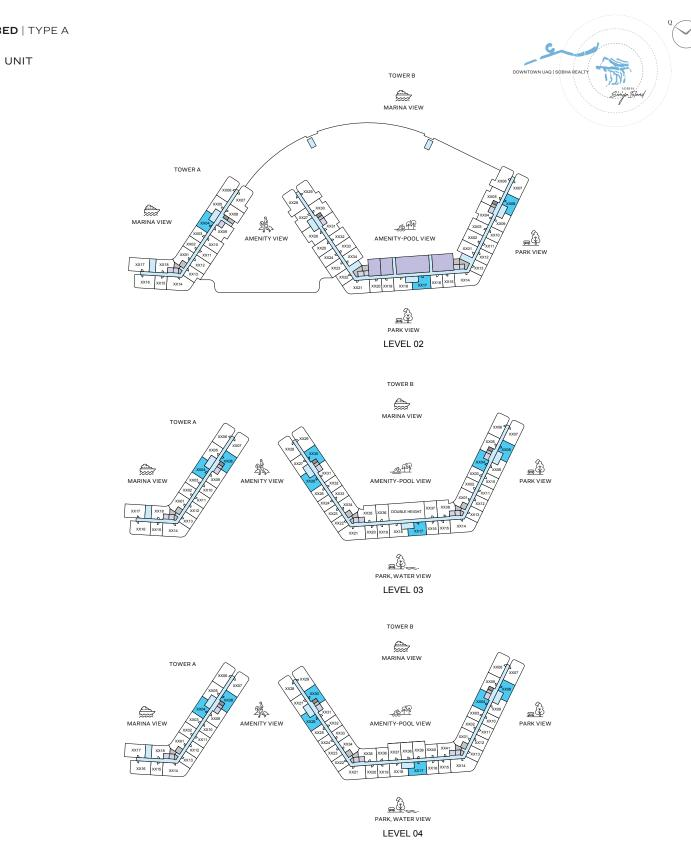
(with powder room + yard

TOTAL SALEABLE AREA SUITE = 512.15 SQ.FT. YARD = 79.76 SQ.FT. TOTAL = 591.91 SQ.FT. List of unit numbers with this unit plan:

VIEWS

Amenity A-213

2 BED | TYPE A







TOTAL SALEABLE AREA SUITE RANGE = 605.79 - 607.52 SQ.FT. BALCONY RANGE = 46.07 - 47.04 SQ.FT. TOTAL RANGE = 651.86 - 654.34 SQ.FT. List of unit numbers with this unit plan:

VIEWS

Amenity, Pool View B-304, B-330

Amenity, Pool, Marina View B-404, B-430, B-504, B-530, B-604, B-630, B-704, B-730, B-804, B-828, B-904

Amenity, Water View A-308, B-326, A-408, B-426, A-508, B-526, A-607, B-626, B-726, B-825

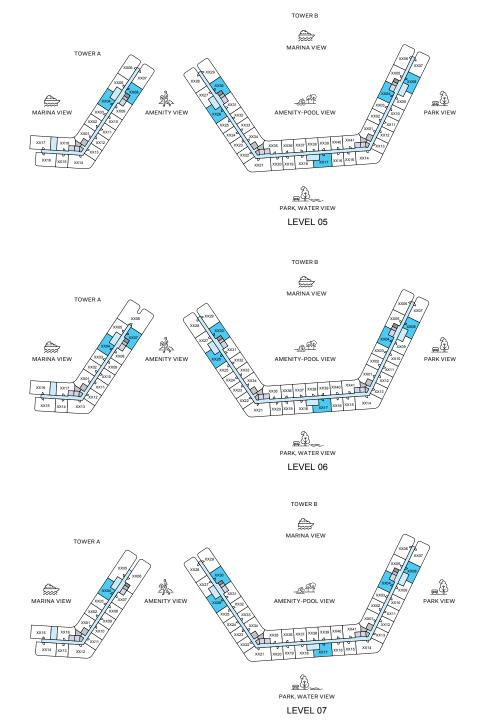
Amenity, Water, Marina View B-924

Marina View A-204, A-304, A-404, A-504, A-604, A-704

Park View B-208, B-217

Park, Water View B-308, B-317, B-408, B-417, B-508, B-517, B-608, B-617, B-708, B-717, B-807, B-816, B-915









TOTAL SALEABLE AREA SUITE RANGE = 605.79 - 607.52 SQ.FT. BALCONY RANGE = 46.07 - 47.04 SQ.FT. TOTAL RANGE = 651.86 - 654.34 SQ.FT. List of unit numbers with this unit plan:

VIEWS

Amenity, Pool View B-304, B-330

Amenity, Pool, Marina View B-404, B-430, B-504, B-530, B-604, B-630, B-704, B-730, B-804, B-828, B-904

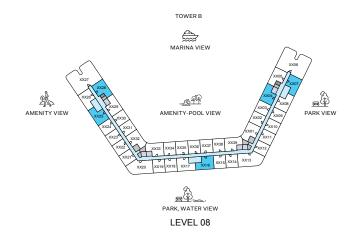
Amenity, Water View A-308, B-326, A-408, B-426, A-508, B-526, A-607, B-626, B-726, B-825 Amenity, Water, Marina View B-924

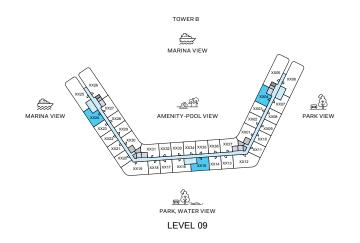
Marina View A-204, A-304, A-404, A-504, A-604, A-704

Park View B-208, B-217

Park, Water View B-308, B-317, B-408, B-417, B-508, B-517, B-608, B-617, B-708, B-717, B-807, B-816, B-915











TOTAL SALEABLE AREA SUITE RANGE = 605.79 - 607.52 SQ.FT. BALCONY RANGE = 46.07 - 47.04 SQ.FT. TOTAL RANGE = 651.86 - 654.34 SQ.FT. List of unit numbers with this unit plan:

VIEWS

Amenity, Pool View B-304, B-330

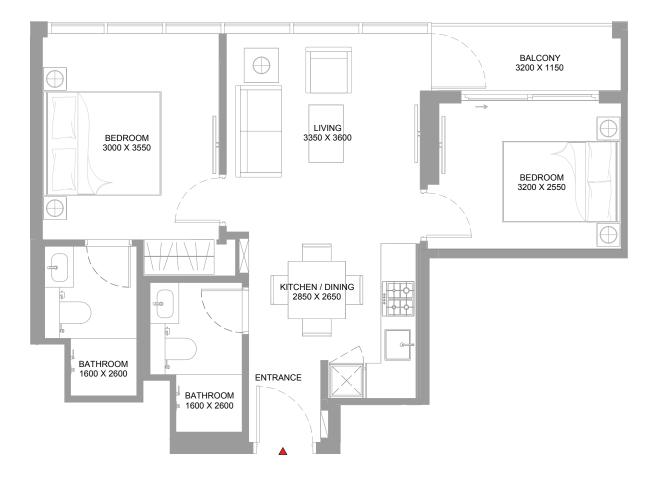
Amenity, Pool, Marina View B-404, B-430, B-504, B-530, B-604, B-630, B-704, B-730, B-804, B-828, B-904

Amenity, Water View A-308, B-326, A-408, B-426, A-508, B-526, A-607, B-626, B-726, B-825 Amenity, Water, Marina View B-924

Marina View A-204, A-304, A-404, A-504, A-604, A-704

Park View B-208, B-217

Park, Water View B-308, B-317, B-408, B-417, B-508, B-517, B-608, B-617, B-708, B-717, B-807, B-816, B-915







TOTAL SALEABLE AREA SUITE RANGE = 605.79 - 607.52 SQ.FT. BALCONY RANGE = 46.07 - 47.04 SQ.FT. TOTAL RANGE = 651.86 - 654.34 SQ.FT. List of unit numbers with this unit plan:

VIEWS

Amenity, Pool View B-304, B-330

Amenity, Pool, Marina View B-404, B-430, B-504, B-530, B-604, B-630, B-704, B-730, B-804, B-828, B-904

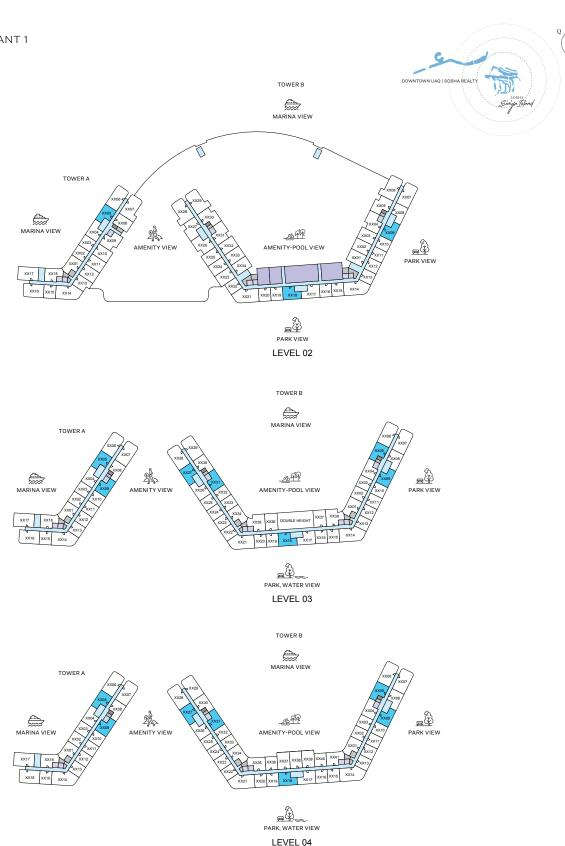
Amenity, Water View A-308, B-326, A-408, B-426, A-508, B-526, A-607, B-626, B-726, B-825 Amenity, Water, Marina View B-924

Marina View A-204, A-304, A-404, A-504, A-604, A-704

Park View B-208, B-217

Park, Water View B-308, B-317, B-408, B-417, B-508, B-517, B-608, B-617, B-708, B-717, B-807, B-816, B-915









TOTAL SALEABLE AREA SUITE RANGE = 605.69 - 609.02 SQ.FT. BALCONY RANGE = 46.07 - 47.04 SQ.FT. TOTAL RANGE = 651.75 - 655.09 SQ.FT. List of unit numbers with this unit plan:

VIEWS

Amenity, Pool View B-305, B-331

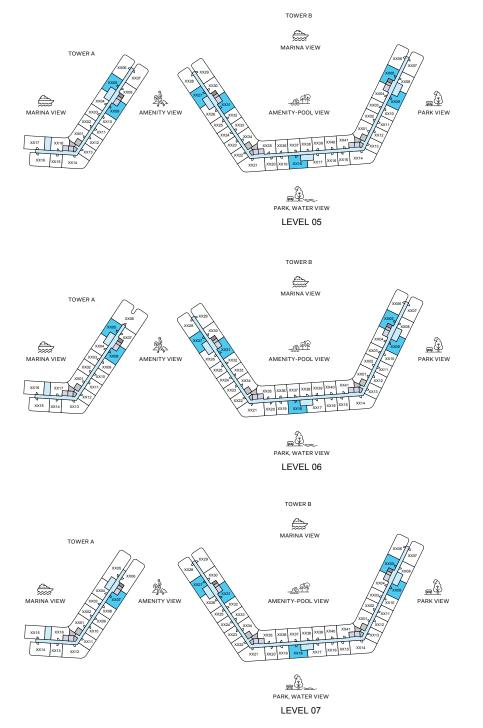
Amenity, Pool, Marina Viewt B-405, B-431, B-505, B-531, B-605, B-631, B-705, B-731, B-805, B-829, B-927

Amenity, Water View A-309, B-327, A-409, B-427, A-509, B-527, A-608, B-627, A-707, B-727, B-826 Marina View A-205, A-305, A-405, A-505, A-605

Park View B-209, B-218

Park, Water View B-309, B-318, B-409, B-418, B-509, B-518, B-609, B-618, B-709, B-718, B-808, B-817, B-907, B-916





BEDROOM



TOTAL SALEABLE AREA SUITE RANGE = 605.69 - 609.02 SQ.FT. BALCONY RANGE = 46.07 - 47.04 SQ.FT. TOTAL RANGE = 651.75 - 655.09 SQ.FT. List of unit numbers with this unit plan:

VIEWS

Amenity, Pool View B-305, B-331

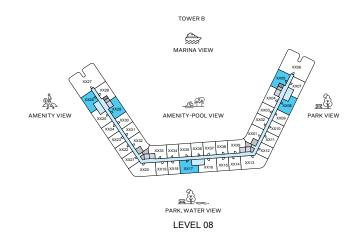
Amenity, Pool, Marina Viewt B-405, B-431, B-505, B-531, B-605, B-631, B-705, B-731, B-805, B-829, B-927

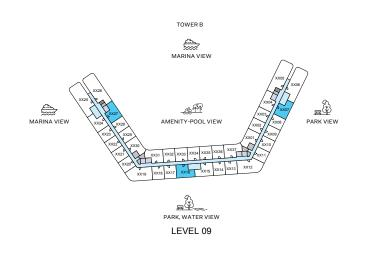
Amenity, Water View A-309, B-327, A-409, B-427, A-509, B-527, A-608, B-627, A-707, B-727, B-826 Marina View A-205, A-305, A-405, A-505, A-605

Park View B-209, B-218

Park, Water View B-309, B-318, B-409, B-418, B-509, B-518, B-609, B-618, B-709, B-718, B-808, B-817, B-907, B-916











TOTAL SALEABLE AREA SUITE RANGE = 605.69 - 609.02 SQ.FT. BALCONY RANGE = 46.07 - 47.04 SQ.FT. TOTAL RANGE = 651.75 - 655.09 SQ.FT. List of unit numbers with this unit plan:

VIEWS

Amenity, Pool View B-305, B-331

Amenity, Pool, Marina Viewt B-405, B-431, B-505, B-531, B-605, B-631, B-705, B-731, B-805, B-829, B-927

Amenity, Water View A-309, B-327, A-409, B-427, A-509, B-527, A-608, B-627, A-707, B-727, B-826 Marina View A-205, A-305, A-405, A-505, A-605

Park View B-209, B-218

Park, Water View B-309, B-318, B-409, B-418, B-509, B-518, B-609, B-618, B-709, B-718, B-808, B-817, B-907, B-916







TOTAL SALEABLE AREA SUITE RANGE = 605.69 - 609.02 SQ.FT. BALCONY RANGE = 46.07 - 47.04 SQ.FT. TOTAL RANGE = 651.75 - 655.09 SQ.FT. List of unit numbers with this unit plan:

VIEWS

Amenity, Pool View B-305, B-331

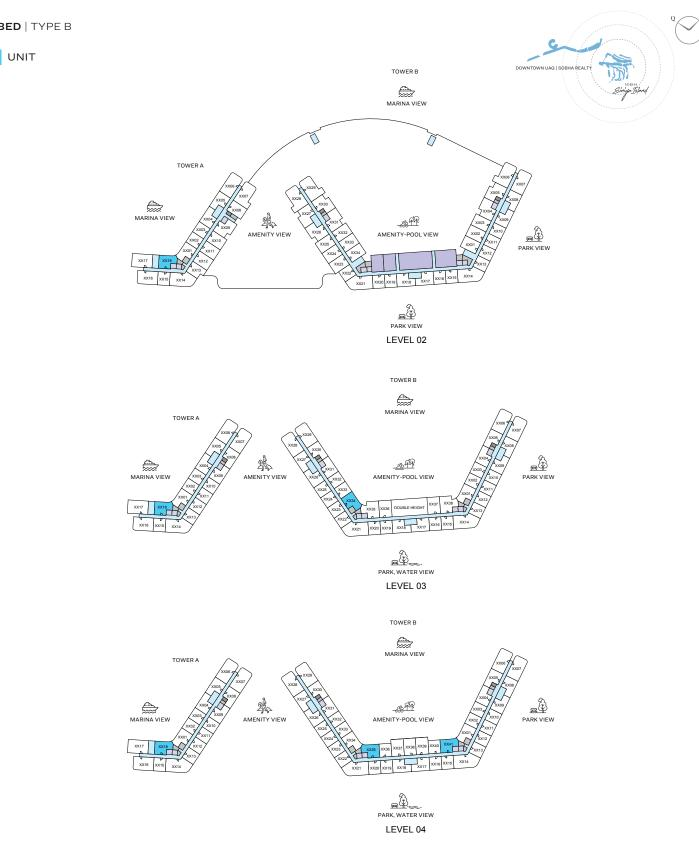
Amenity, Pool, Marina Viewt B-405, B-431, B-505, B-531, B-605, B-631, B-705, B-731, B-805, B-829, B-927

Amenity, Water View A-309, B-327, A-409, B-427, A-509, B-527, A-608, B-627, A-707, B-727, B-826 Marina View A-205, A-305, A-405, A-505, A-605

Park View B-209, B-218

Park, Water View B-309, B-318, B-409, B-418, B-509, B-518, B-609, B-618, B-709, B-718, B-808, B-817, B-907, B-916

2 BED | TYPE B







TOTAL SALEABLE AREA SUITE RANGE = 623.55 - 631.63 SQ.FT. BALCONY RANGE = 50.70 - 51.56 SQ.FT. TOTAL RANGE = 675.00 - 682.32 SQ.FT. List of unit numbers with this unit plan:

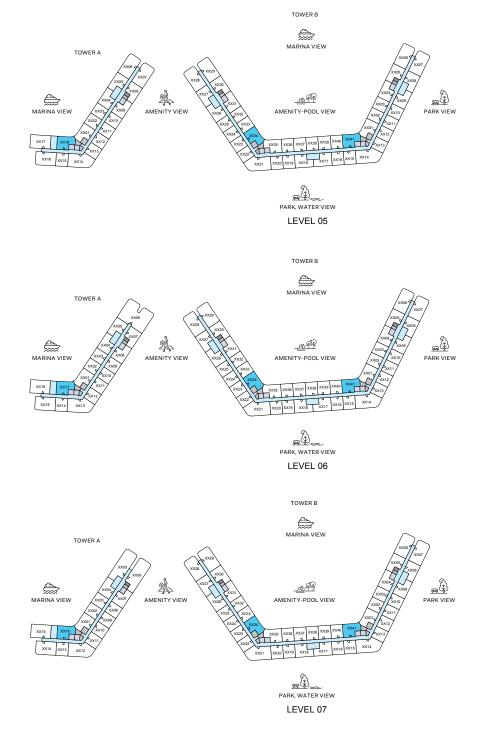
VIEWS

Amenity, Pool View B-334, B-434, B-441, B-534, B-541, B-634, B-641

Amenity, Pool, Marina View B-734, B-741, B-832, B-839, B-930, B-937

Marina View A-218, A-318, A-418, A-518, A-617, A-716









TOTAL SALEABLE AREA SUITE RANGE = 623.55 - 631.63 SQ.FT. BALCONY RANGE = 50.70 - 51.56 SQ.FT. TOTAL RANGE = 675.00 - 682.32 SQ.FT. List of unit numbers with this unit plan:

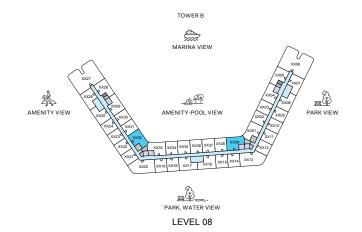
VIEWS

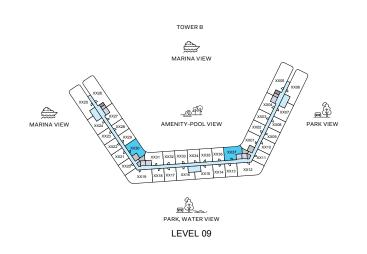
Amenity, Pool View B-334, B-434, B-441, B-534, B-541, B-634, B-641

Amenity, Pool, Marina View B-734, B-741, B-832, B-839, B-930, B-937

Marina View A-218, A-318, A-418, A-518, A-617, A-716











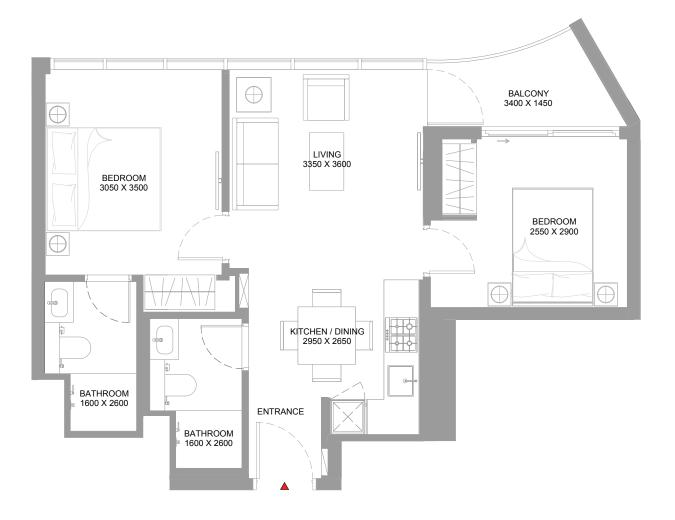
TOTAL SALEABLE AREA SUITE RANGE = 623.55 - 631.63 SQ.FT. BALCONY RANGE = 50.70 - 51.56 SQ.FT. TOTAL RANGE = 675.00 - 682.32 SQ.FT. List of unit numbers with this unit plan:

VIEWS

Amenity, Pool View B-334, B-434, B-441, B-534, B-541, B-634, B-641

Amenity, Pool, Marina View B-734, B-741, B-832, B-839, B-930, B-937

Marina View A-218, A-318, A-418, A-518, A-617, A-716







TOTAL SALEABLE AREA SUITE RANGE = 623.55 - 631.63 SQ.FT. BALCONY RANGE = 50.70 - 51.56 SQ.FT. TOTAL RANGE = 675.00 - 682.32 SQ.FT. List of unit numbers with this unit plan:

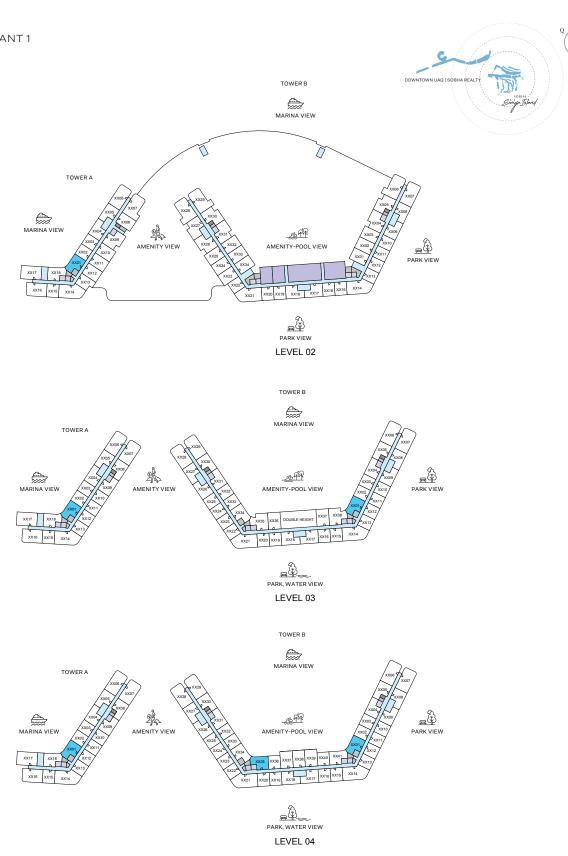
VIEWS

Amenity, Pool View B-334, B-434, B-441, B-534, B-541, B-634, B-641

Amenity, Pool, Marina View B-734, B-741, B-832, B-839, B-930, B-937

Marina View A-218, A-318, A-418, A-518, A-617, A-716









TOTAL SALEABLE AREA SUITE RANGE = 623.23 - 625.38 SQ.FT. BALCONY RANGE = 50.70 - 51.45 SQ.FT. TOTAL RANGE = 674.68 - 676.19 SQ.FT. List of unit numbers with this unit plan:

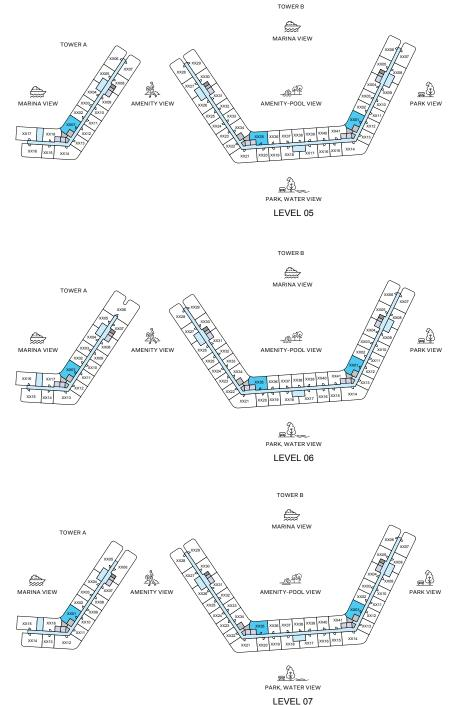
VIEWS

Amenity, Pool View B-301, B-401, B-435, B-501, B-535, B-601, B-635

Amenity, Pool, Marina View B-701, B-735, B-801, B-833, B-901, B-931

Marina View A-201, A-301, A-401, A-501, A-601, A-701





BEDROOM



TOTAL SALEABLE AREA SUITE RANGE = 623.23 - 625.38 SQ.FT. BALCONY RANGE = 50.70 - 51.45 SQ.FT. TOTAL RANGE = 674.68 - 676.19 SQ.FT. List of unit numbers with this unit plan:

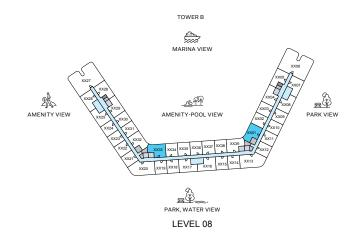
VIEWS

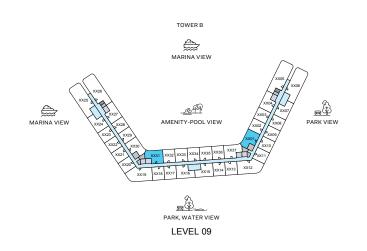
Amenity, Pool View B-301, B-401, B-435, B-501, B-535, B-601, B-635

Amenity, Pool, Marina View B-701, B-735, B-801, B-833, B-901, B-931

Marina View A-201, A-301, A-401, A-501, A-601, A-701









TYPE B VARIANT 1 (with balcony)

TOTAL SALEABLE AREA SUITE RANGE = 623.23 - 625.38 SQ.FT. BALCONY RANGE = 50.70 - 51.45 SQ.FT. TOTAL RANGE = 674.68 - 676.19 SQ.FT. List of unit numbers with this unit plan:

VIEWS

Amenity, Pool View B-301, B-401, B-435, B-501, B-535, B-601, B-635

Amenity, Pool, Marina View B-701, B-735, B-801, B-833, B-901, B-931

Marina View A-201, A-301, A-401, A-501, A-601, A-701







TOTAL SALEABLE AREA SUITE RANGE = 623.23 - 625.38 SQ.FT. BALCONY RANGE = 50.70 - 51.45 SQ.FT. TOTAL RANGE = 674.68 - 676.19 SQ.FT. List of unit numbers with this unit plan:

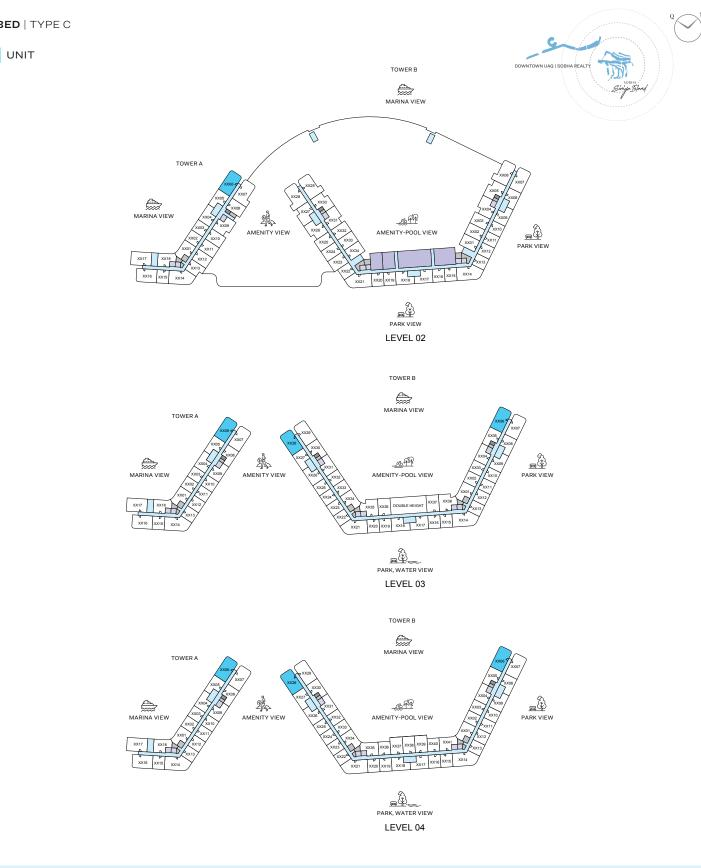
VIEWS

Amenity, Pool View B-301, B-401, B-435, B-501, B-535, B-601, B-635

Amenity, Pool, Marina View B-701, B-735, B-801, B-833, B-901, B-931

Marina View A-201, A-301, A-401, A-501, A-601, A-701

2 BED | TYPE C







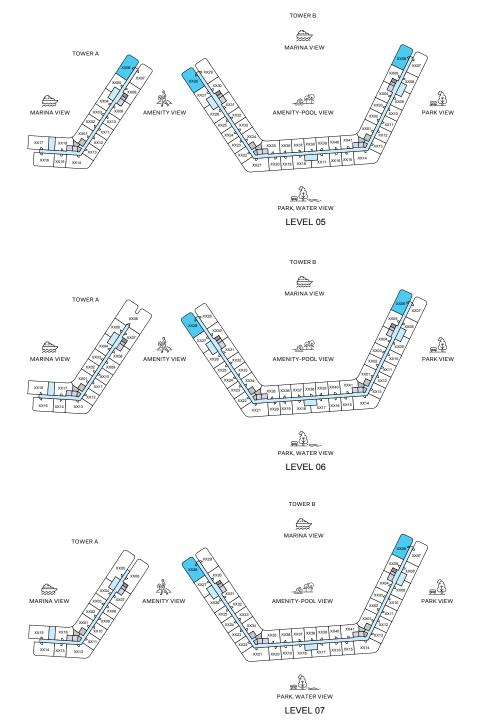
TOTAL SALEABLE AREA SUITE RANGE = 876.72 - 879.84 SQ.FT. BALCONY RANGE = 106.89 - 109.36 SQ.FT. TOTAL RANGE = 985.44 - 989.10 SQ.FT. List of unit numbers with this unit plan:

VIEWS

Amenity, Marina View B-328, B-428, B-528, B-628, B-728

Marina View A-206, A-306, B-306, A-406, B-406, A-506, B-506, B-606, B-706









TOTAL SALEABLE AREA SUITE RANGE = 876.72 - 879.84 SQ.FT. BALCONY RANGE = 106.89 - 109.36 SQ.FT. TOTAL RANGE = 985.44 - 989.10 SQ.FT. List of unit numbers with this unit plan:

VIEWS

Amenity, Marina View B-328, B-428, B-528, B-628, B-728

Marina View A-206, A-306, B-306, A-406, B-406, A-506, B-506, B-606, B-706



BEDROOM APARTMENT



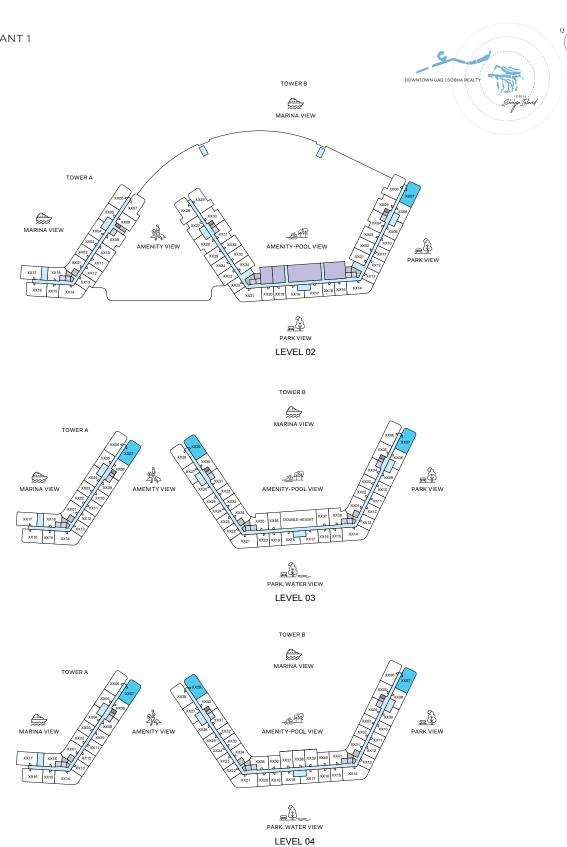
TOTAL SALEABLE AREA SUITE RANGE = 876.72 - 879.84 SQ.FT. BALCONY RANGE = 106.89 - 109.36 SQ.FT. TOTAL RANGE = 985.44 - 989.10 SQ.FT. List of unit numbers with this unit plan:

VIEWS

Amenity, Marina View B-328, B-428, B-528, B-628, B-728

Marina View A-206, A-306, B-306, A-406, B-406, A-506, B-506, B-606, B-706









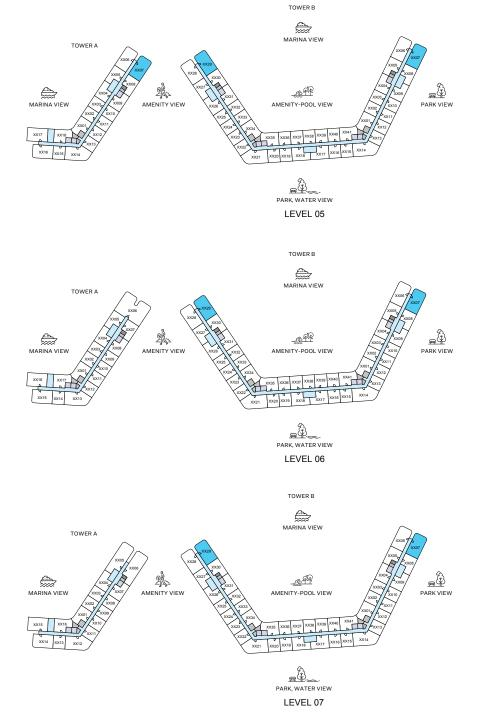
TOTAL SALEABLE AREA SUITE RANGE = 878.66 - 879.84 SQ.FT. BALCONY RANGE = 106.89 - 109.25 SQ.FT. TOTAL RANGE = 986.08 - 989.10 SQ.FT. List of unit numbers with this unit plan:

VIEWS

Amenity, Marina View A-307, B-329, A-407, B-429, A-507, B-529, B-629, B-729

Marina View B-207, B-307, B-407, B-507, B-607, B-707







TYPE C VARIANT 1 (with balcony)

TOTAL SALEABLE AREA SUITE RANGE = 878.66 - 879.84 SQ.FT. BALCONY RANGE = 106.89 - 109.25 SQ.FT. TOTAL RANGE = 986.08 - 989.10 SQ.FT. List of unit numbers with this unit plan:

VIEWS

Amenity, Marina View A-307, B-329, A-407, B-429, A-507, B-529, B-629, B-729

Marina View B-207, B-307, B-407, B-507, B-607, B-707





TYPE C VARIANT 1 (with balcony)

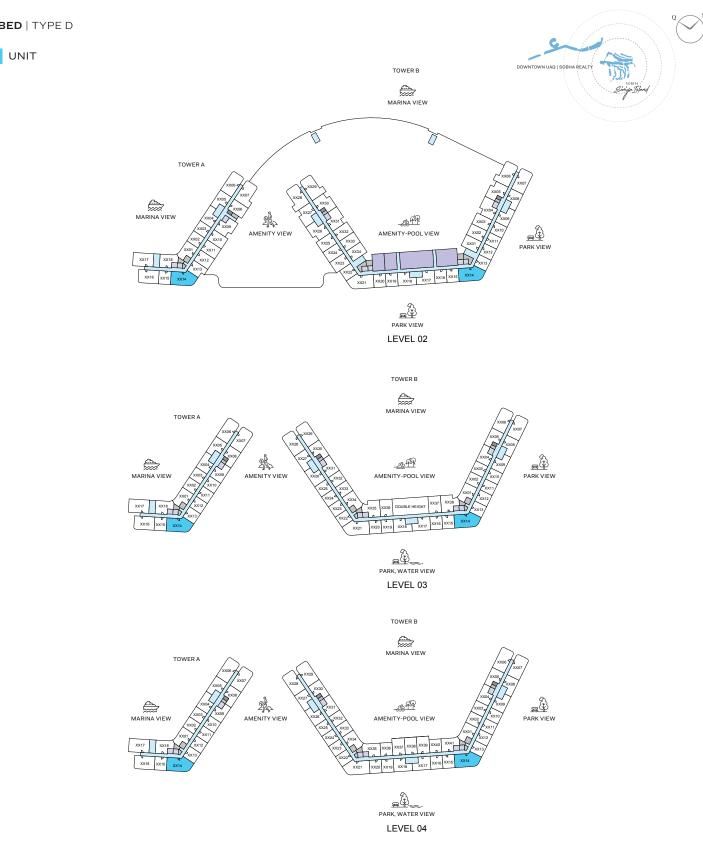
TOTAL SALEABLE AREA SUITE RANGE = 878.66 - 879.84 SQ.FT. BALCONY RANGE = 106.89 - 109.25 SQ.FT. TOTAL RANGE = 986.08 - 989.10 SQ.FT. List of unit numbers with this unit plan:

VIEWS

Amenity, Marina View A-307, B-329, A-407, B-429, A-507, B-529, B-629, B-729

Marina View B-207, B-307, B-407, B-507, B-607, B-707

2 BED | TYPE D







(with powder room + balcony)

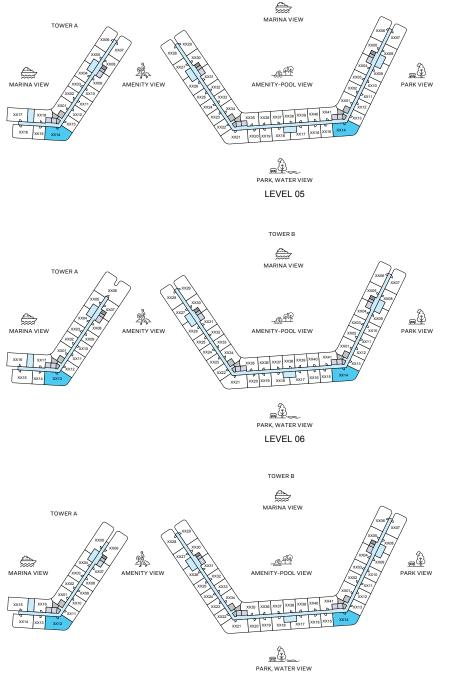
TOTAL SALEABLE AREA SUITE RANGE = 927.42 - 927.85 SQ.FT. BALCONY RANGE = 92.35 - 94.61 SQ.FT. TOTAL RANGE = 1,019.88 - 1,022.03 SQ.FT. List of unit numbers with this unit plan:

VIEWS

Park View A-214, B-214

Park, Water View A-314, B-314, A-414, B-414, A-514, B-514, A-613, B-614, A-712, B-714, B-813, B-912





TOWER B

LEVEL 07





TOTAL SALEABLE AREA

SUITE RANGE = 927.42 - 927.85 SQ.FT.

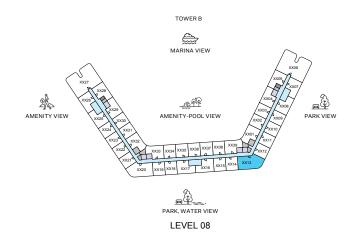
BALCONY RANGE = 92.35 - 94.61 SQ.FT. TOTAL RANGE = 1,019.88 - 1,022.03 SQ.FT.

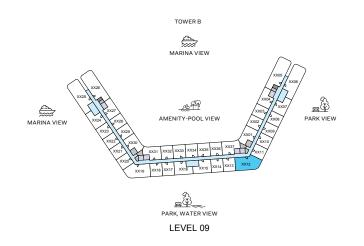
List of unit numbers with this unit plan: VIEWS

> Park View A-214, B-214

Park, Water View A-314, B-314, A-414, B-414, A-514, B-514, A-613, B-614, A-712, B-714, B-813, B-912











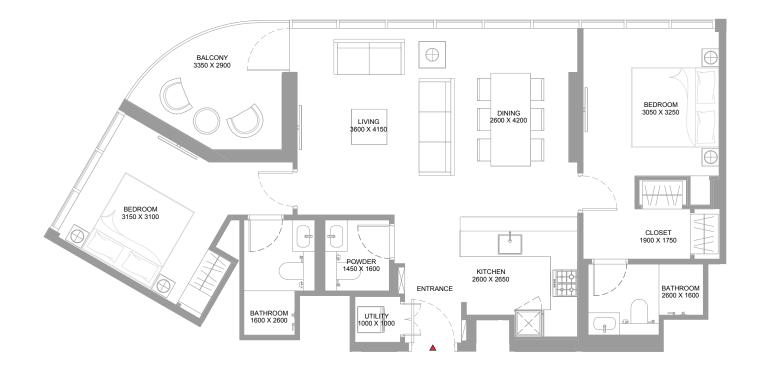
(with powder room + balcony)

TOTAL SALEABLE AREA SUITE RANGE = 927.42 - 927.85 SQ.FT. BALCONY RANGE = 92.35 - 94.61 SQ.FT. TOTAL RANGE = 1,019.88 - 1,022.03 SQ.FT. List of unit numbers with this unit plan:

VIEWS

Park View A-214, B-214

Park, Water View A-314, B-314, A-414, B-414, A-514, B-514, A-613, B-614, A-712, B-714, B-813, B-912







(with powder room + balcony)

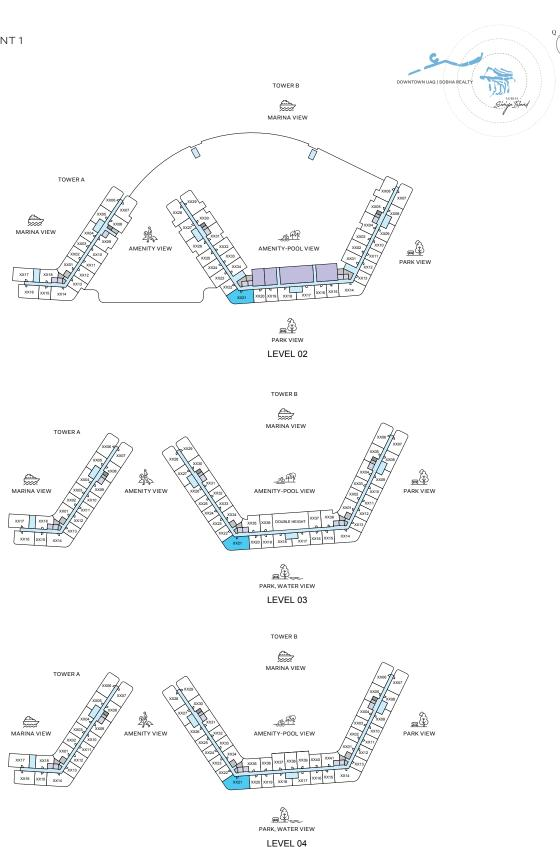
TOTAL SALEABLE AREA SUITE RANGE = 927.42 - 927.85 SQ.FT. BALCONY RANGE = 92.35 - 94.61 SQ.FT. TOTAL RANGE = 1,019.88 - 1,022.03 SQ.FT. List of unit numbers with this unit plan:

VIEWS

Park View A-214, B-214

Park, Water View A-314, B-314, A-414, B-414, A-514, B-514, A-613, B-614, A-712, B-714, B-813, B-912








TYPE D VARIANT 1 (with powder room + balcony)

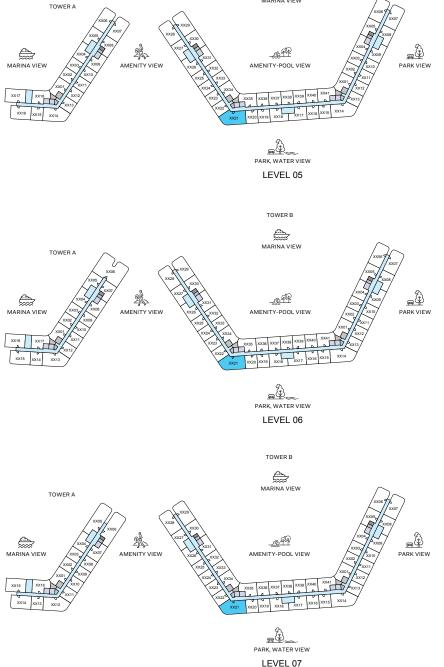
TOTAL SALEABLE AREA SUITE RANGE = 927.85 - 928.17 SQ.FT. BALCONY RANGE = 92.35 - 93.65 SQ.FT. TOTAL RANGE = 1,020.20 - 1,021.50 SQ.FT. List of unit numbers with this unit plan:

VIEWS

Park View B-221

Park, Water View B-321, B-421, B-521, B-621, B-721, B-820, B-919







TYPE D VARIANT 1 (with powder room + balcony)

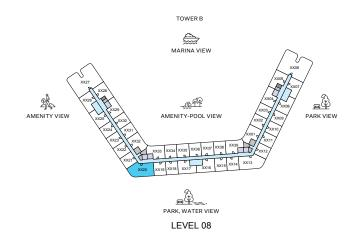
TOTAL SALEABLE AREA SUITE RANGE = 927.85 - 928.17 SQ.FT. BALCONY RANGE = 92.35 - 93.65 SQ.FT. TOTAL RANGE = 1,020.20 - 1,021.50 SQ.FT. List of unit numbers with this unit plan:

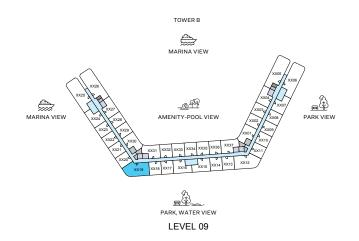
VIEWS

Park View B-221

Park, Water View B-321, B-421, B-521, B-621, B-721, B-820, B-919









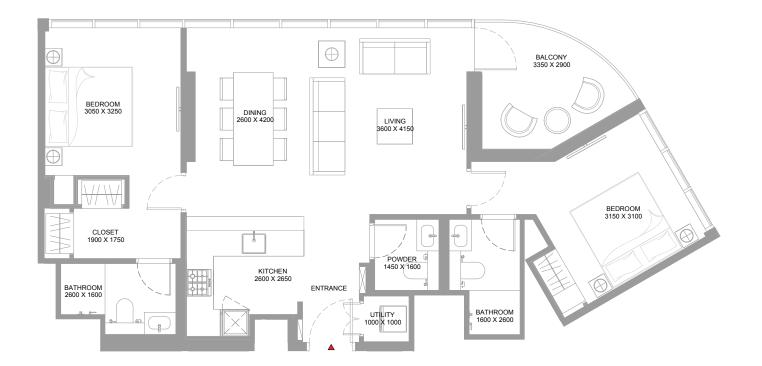
TYPE D VARIANT 1 (with powder room + balcony)

TOTAL SALEABLE AREA SUITE RANGE = 927.85 - 928.17 SQ.FT. BALCONY RANGE = 92.35 - 93.65 SQ.FT. TOTAL RANGE = 1,020.20 - 1,021.50 SQ.FT. List of unit numbers with this unit plan:

VIEWS

Park View B-221

Park, Water View B-321, B-421, B-521, B-621, B-721, B-820, B-919





TYPE D VARIANT 1 (with powder room + balcony)

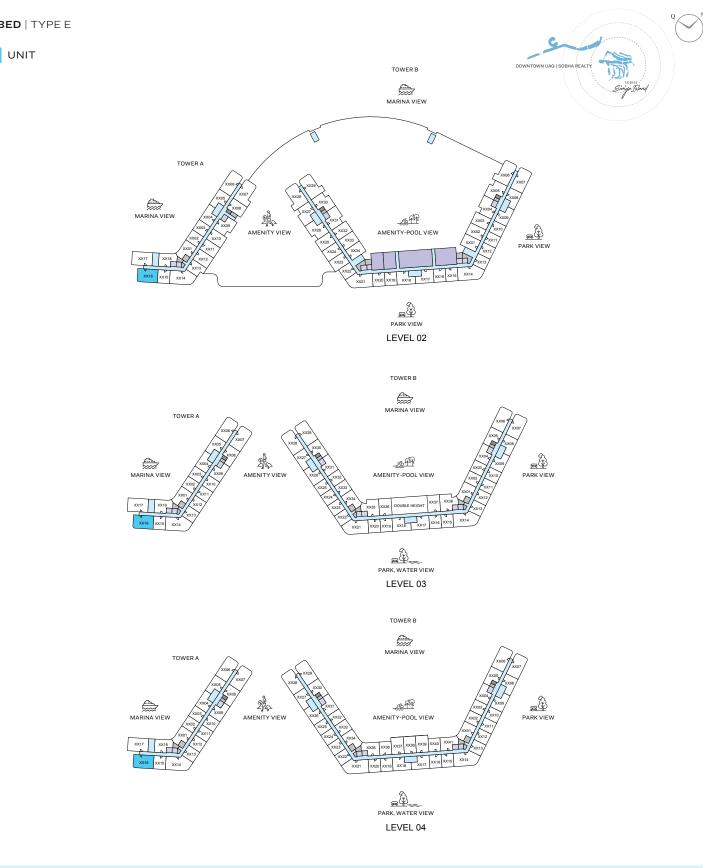
TOTAL SALEABLE AREA SUITE RANGE = 927.85 - 928.17 SQ.FT. BALCONY RANGE = 92.35 - 93.65 SQ.FT. TOTAL RANGE = 1,020.20 - 1,021.50 SQ.FT. List of unit numbers with this unit plan:

VIEWS

Park View B-221

Park, Water View B-321, B-421, B-521, B-621, B-721, B-820, B-919

2 BED | TYPE E







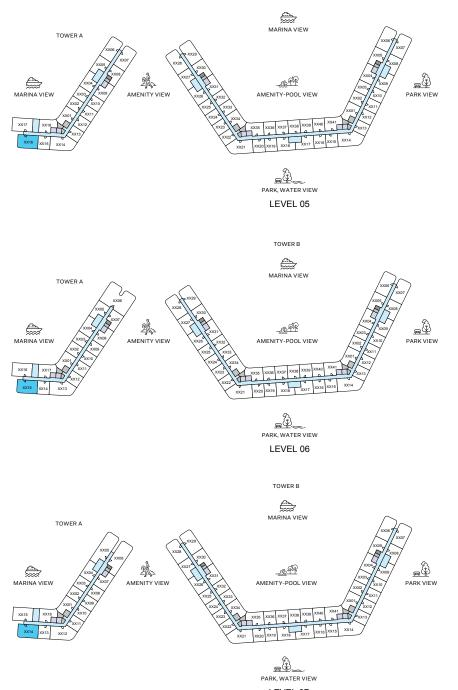
TOTAL SALEABLE AREA SUITE RANGE = 811.38 - 812.46 SQ.FT. BALCONY RANGE = 58.02 - 59.52 SQ.FT. TOTAL RANGE = 870.37 - 871.98 SQ.FT. List of unit numbers with this unit plan:

VIEWS

Park View A-216

Park, Water View A-316, A-416, A-516, A-615, A-714





TOWER B



BEDROOM APARTMENT



TOTAL SALEABLE AREA SUITE RANGE = 811.38 - 812.46 SQ.FT. BALCONY RANGE = 58.02 - 59.52 SQ.FT. TOTAL RANGE = 870.37 - 871.98 SQ.FT. List of unit numbers with this unit plan:

VIEWS

Park View A-216

Park, Water View A-316, A-416, A-516, A-615, A-714







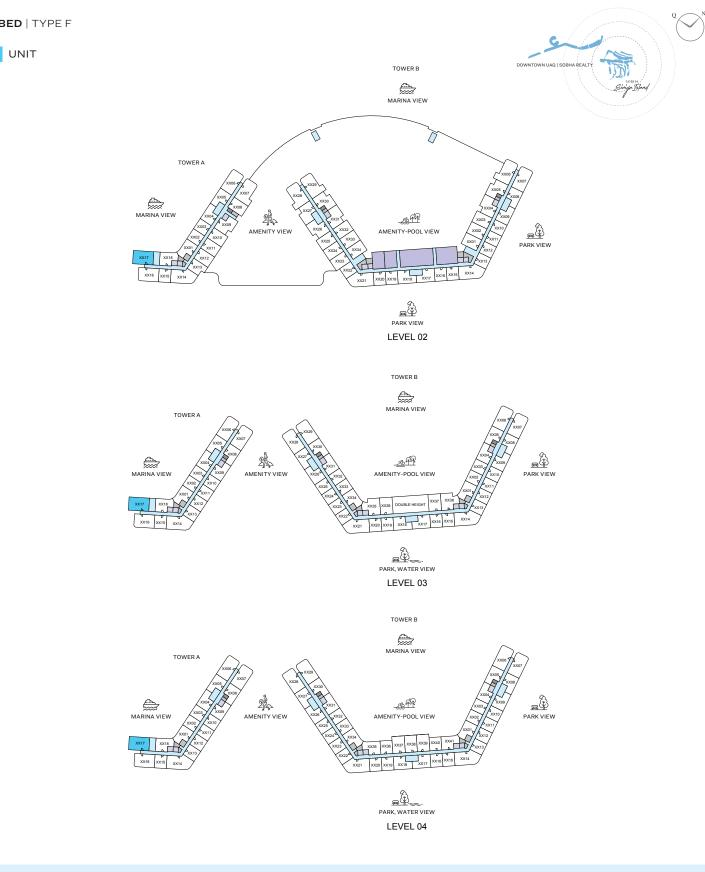
TOTAL SALEABLE AREA SUITE RANGE = 811.38 - 812.46 SQ.FT. BALCONY RANGE = 58.02 - 59.52 SQ.FT. TOTAL RANGE = 870.37 - 871.98 SQ.FT. List of unit numbers with this unit plan:

VIEWS

Park View A-216

Park, Water View A-316, A-416, A-516, A-615, A-714

2 BED | TYPE F







TOTAL SALEABLE AREA

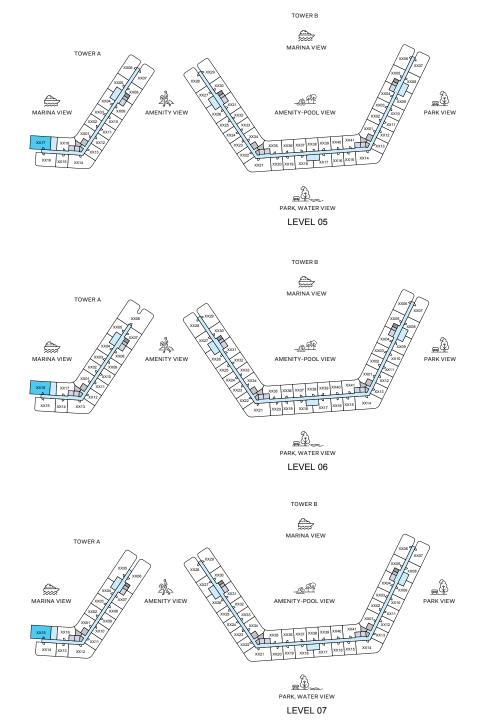
List of unit numbers with this unit plan:

VIEWS

Marina View A-217, A-317, A-417, A-517, A-616, A-715

SUITE = 833.99 SQ.FT. BALCONY RANGE = 59.20 - 60.39 SQ.FT. TOTAL RANGE = 893.19 - 894.37 SQ.FT.







BEDROOM

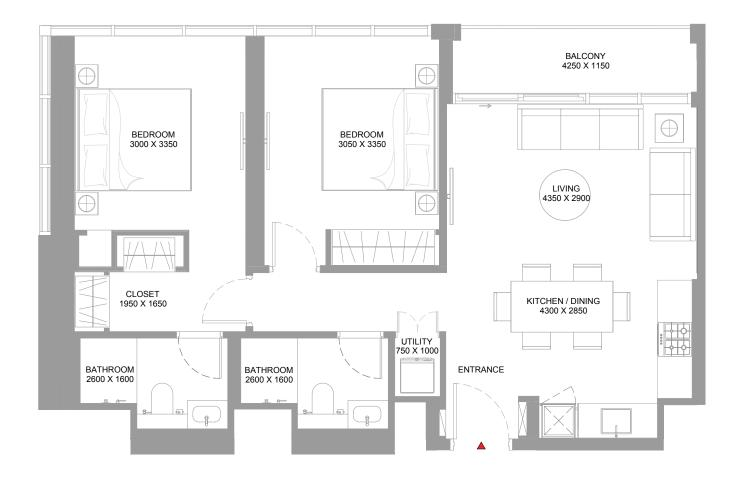
APARTMENT

(with balcony)

TOTAL SALEABLE AREA SUITE = 833.99 SQ.FT. BALCONY RANGE = 59.20 - 60.39 SQ.FT. TOTAL RANGE = 893.19 - 894.37 SQ.FT. List of unit numbers with this unit plan:

VIEWS

Marina View A-217, A-317, A-417, A-517, A-616, A-715





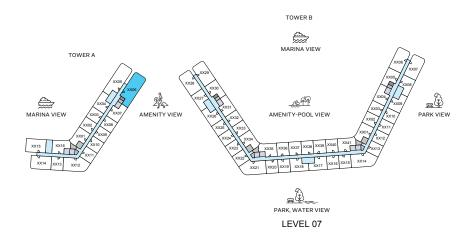


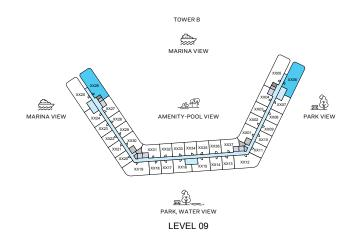
TOTAL SALEABLE AREA SUITE = 833.99 SQ.FT. BALCONY RANGE = 59.20 - 60.39 SQ.FT. TOTAL RANGE = 893.19 - 894.37 SQ.FT. List of unit numbers with this unit plan:

VIEWS

Marina View A-217, A-317, A-417, A-517, A-616, A-715











(with powder room + terrace)

TOTAL SALEABLE AREA SUITE RANGE = 941.52 - 943.03 SQ.FT. TERRACE RANGE = 415.38 - 417.53 SQ.FT. TOTAL RANGE = 1,358.41 - 1,359.16 SQ.FT. List of unit numbers with this unit plan:

VIEWS

Amenity, Marina View A-706

Amenity, Pool, Marina View B-926

Marina View B-906



BEDROOM APARTMENT



(with powder room + terrace)

TOTAL SALEABLE AREA SUITE RANGE = 941.52 - 943.03 SQ.FT. TERRACE RANGE = 415.38 - 417.53 SQ.FT. TOTAL RANGE = 1,358.41 - 1,359.16 SQ.FT. List of unit numbers with this unit plan:

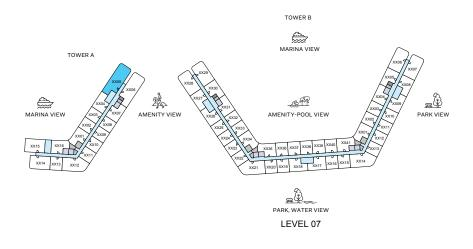
VIEWS

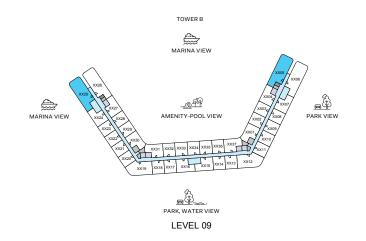
Amenity, Marina View A-706

Amenity, Pool, Marina View B-926

Marina View B-906









TYPE G VARIANT 1 (with powder room + terrace)

TOTAL SALEABLE AREA SUITE RANGE = 941.63 - 942.38 SQ.FT. TERRACE RANGE = 416.46 - 416.78 SQ.FT. TOTAL RANGE = 1,358.41 - 1,359.16 SQ.FT. List of unit numbers with this unit plan:

VIEWS

Amenity, Water, Marina View B-925

Marina View A-705, B-905





TYPE G VARIANT 1 (with powder room + terrace)

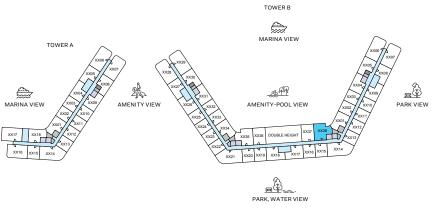
TOTAL SALEABLE AREA SUITE RANGE = 941.63 - 942.38 SQ.FT. TERRACE RANGE = 416.46 - 416.78 SQ.FT. TOTAL RANGE = 1,358.41 - 1,359.16 SQ.FT. List of unit numbers with this unit plan:

VIEWS

Amenity, Water, Marina View B-925

Marina View A-705, B-905





LEVEL 03



TYPE H (with yard + balcony)

TOTAL SALEABLE AREA SUITE = 622.05 SQ.FT. YARD AND BALCONY = 203.01 SQ.FT. TOTAL RANGE = 825.05 SQ.FT. List of unit numbers with this unit plan:

VIEWS

Amenity, Pool View B-338





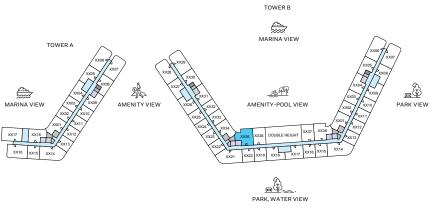


TOTAL SALEABLE AREA SUITE = 622.05 SQ.FT. YARD AND BALCONY = 203.01 SQ.FT. TOTAL RANGE = 825.05 SQ.FT. List of unit numbers with this unit plan:

VIEWS

Amenity, Pool View B-338





LEVEL 03



TYPE H VARIANT 1 (with yard + balcony)

TOTAL SALEABLE AREA SUITE = 622.15 SQ.FT. YARD AND BALCONY = 203.11 SQ.FT. TOTAL = 825.27 SQ.FT. List of unit numbers with this unit plan:

VIEWS

Amenity, Pool View B-335







TOTAL SALEABLE AREA SUITE = 622.15 SQ.FT. YARD AND BALCONY = 203.11 SQ.FT. TOTAL = 825.27 SQ.FT. List of unit numbers with this unit plan:

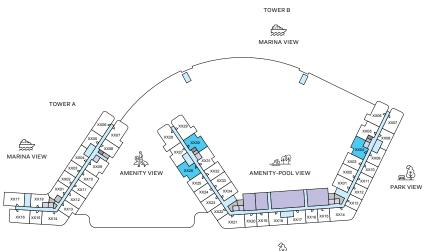
VIEWS

Amenity, Pool View B-335

2 BED | TYPE I

UNIT





PARK VIEW





TOTAL SALEABLE AREA SUITE RANGE = 652.08 - 653.80 SQ.FT. YARD RANGE = 153.39 - 154.14 SQ.FT. TOTAL RANGE = 806.22 - 807.29 SQ.FT. List of unit numbers with this unit plan:

VIEWS

Amenity B-226

Amenity, Pool View B-204, B-230



BEDROOM APARTMENT



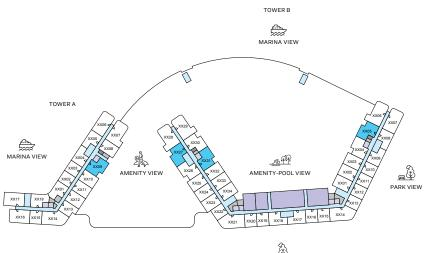
TOTAL SALEABLE AREA SUITE RANGE = 652.08 - 653.80 SQ.FT. YARD RANGE = 153.39 - 154.14 SQ.FT. TOTAL RANGE = 806.22 - 807.29 SQ.FT. List of unit numbers with this unit plan:

VIEWS

```
Amenity
B-226
```

Amenity, Pool View B-204, B-230





PARK VIEW



TYPE I VARIANT 1 (with yard)

TOTAL SALEABLE AREA SUITE RANGE = 652.19 - 653.15 SQ.FT. YARD = 154.14 SQ.FT. TOTAL RANGE = 806.32 - 807.29 SQ.FT. List of unit numbers with this unit plan:

VIEWS

Amenity A-209, B-227

Amenity, Pool View B-205, B-231





TYPE I VARIANT 1 (with yard)

TOTAL SALEABLE AREA SUITE RANGE = 652.19 - 653.15 SQ.FT. YARD = 154.14 SQ.FT. TOTAL RANGE = 806.32 - 807.29 SQ.FT. List of unit numbers with this unit plan:

VIEWS

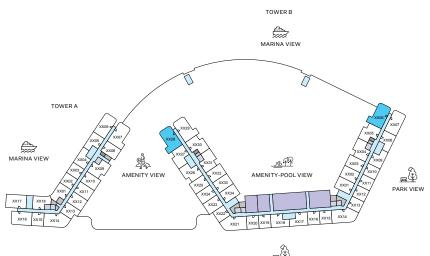
Amenity A-209, B-227

> Amenity, Pool View B-205, B-231

2 BED | TYPE J

UNIT





PARK VIEW



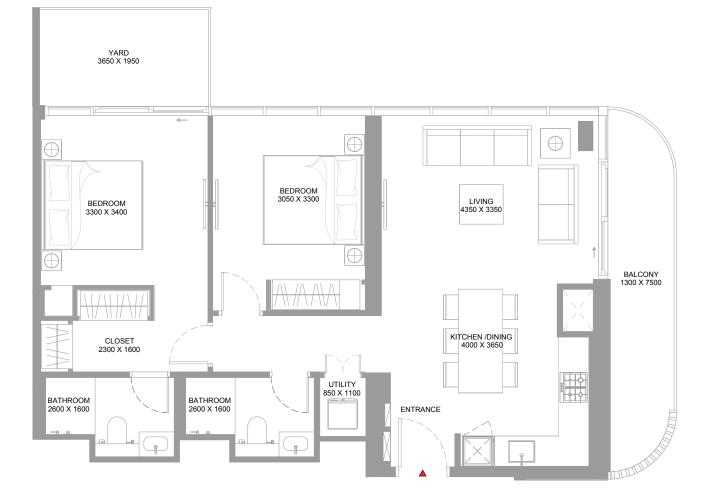


TOTAL SALEABLE AREA SUITE RANGE = 878.01 - 878.98 SQ.FT. YARD AND BALCONY RANGE = 186.00 - 186.32 SQ.FT. TOTAL RANGE = 1,064.34 - 1,064.98 SQ.FT. List of unit numbers with this unit plan:

VIEWS

Amenity B-228

Amenity, Pool, Marina View B-206







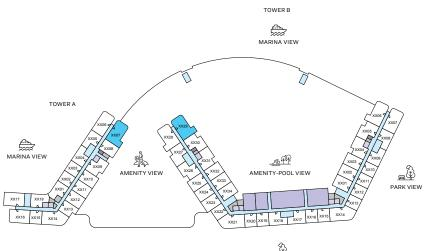
TOTAL SALEABLE AREA SUITE RANGE = 878.01 - 878.98 SQ.FT. YARD AND BALCONY RANGE = 186.00 - 186.32 SQ.FT. TOTAL RANGE = 1,064.34 - 1,064.98 SQ.FT. List of unit numbers with this unit plan:

VIEWS

Amenity B-228

Amenity, Pool, Marina View B-206





PARK VIEW



TYPE J VARIANT 1 (with yard + balcony)

TOTAL SALEABLE AREA

SUITE RANGE = 876.72 - 879.09 SQ.FT. YARD AND BALCONY RANGE = 186.54 - 186.86 SQ.FT. TOTAL RANGE = 1,063.26 - 1,065.95 SQ.FT. List of unit numbers with this unit plan:

VIEWS

Amenity, Marina View A-207

Amenity, Pool View B-229







TOTAL SALEABLE AREA

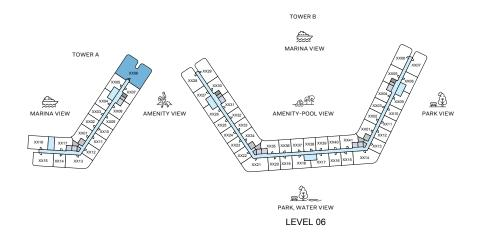
SUITE RANGE = 876.72 - 879.09 SQ.FT. YARD AND BALCONY RANGE = 186.54 - 186.86 SQ.FT. TOTAL RANGE = 1,063.26 - 1,065.95 SQ.FT. List of unit numbers with this unit plan:

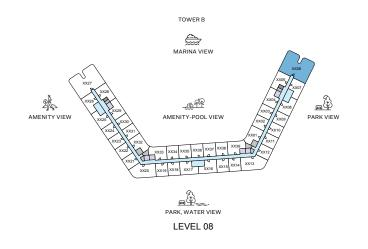
VIEWS

Amenity, Marina View A-207

Amenity, Pool View B-229











(with powder room + terrace)

TOTAL SALEABLE AREA SUITE RANGE = 1,299.42 - 1,299.53 SQ.FT. TERRACE RANGE = 874.46 - 874.89 SQ.FT. TOTAL RANGE = 2,173.88 - 2,174.42 SQ.FT. List of unit numbers with this unit plan:

VIEWS

Amenity, Marina View A-606

Marina View B-806







(with powder room + terrace)

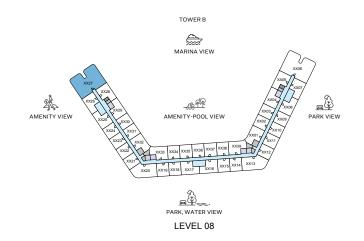
TOTAL SALEABLE AREA SUITE RANGE = 1,299.42 - 1,299.53 SQ.FT. TERRACE RANGE = 874.46 - 874.89 SQ.FT. TOTAL RANGE = 2,173.88 - 2,174.42 SQ.FT. List of unit numbers with this unit plan:

VIEWS

Amenity, Marina View A-606

Marina View B-806







TYPE A VARIANT 1 (with powder room + terrace)

TOTAL SALEABLE AREA SUITE = 1,299.10 SQ.FT. TERRACE = 874.46 SQ.FT. TOTAL = 2,173.56 SQ.FT. List of unit numbers with this unit plan:

VIEWS

Amenity, Marina View B-827





TYPE A VARIANT 1 (with powder room + terrace)

TOTAL SALEABLE AREA SUITE = 1,299.10 SQ.FT. TERRACE = 874.46 SQ.FT. TOTAL = 2,173.56 SQ.FT. List of unit numbers with this unit plan:

VIEWS

Amenity, Marina View B-827







PRINCIPAL PARTNER TO

Disclaimer:

The images use computer graphics technology (photorealistic rendering) to showcase the building and apartment's design, including the façade, elevations, and interiors. All furniture, lighting, finishes, facade, and art shown are for marketing purposes only. All contents in these images are for illustrative purposes only and subject to change.

The images shown are for illustration purposes only and may not be an exact representation of the product

The Amenities mentioned are only representational and informative. Information, images and visuals, or locations shown hereby are only an indicative of the envisaged developments and the same are subject to approvals from local authorities. The Developer reserves rights to make additions, deletions, alterations, or amendments without prior notice.





